

Making home ownership possible



SO Resi is delighted to offer the opportunity to buy these beautifully designed Shared Ownership homes provided by ReSI Homes.

Shared Ownership makes owning a home possible for more people. That's because you start by buying just a share of your home, with a lower deposit and a smaller mortgage – plus a monthly payment on the rest. You can buy more in the future as your income grows, and sell your share whenever it's time to move on.

Keeping it simple

SO Resi are on hand to make buying your Shared Ownership home simple and straightforward. First we'll help you understand the costs and work out what's affordable for you. If you decide to go ahead, we'll be there to answer your questions.

Call us on 0208 607 0550 or email sales@soresi.co.uk

New Shared Ownership homes in Solihull

Set in the ideally situated town of Shirley is Oakhurst Village, with its collection of two bedroom apartments and three and four bedroom houses. Just a couple of miles from vibrant Solihull, and with speedy transport links into the centre of Birmingham, it's a great location for first time buyers, young professionals and families to optimise lifestyles for work and leisure.



- 2 bedroom apartments and 3 and 4 bedroom houses
- Bustling high street with plenty of places to shop and eat
- Well-served by local schools
- Just 10 miles from Birmingham city centre
- Convenient transport links



Solihull Town Centre



Brueton Park Lake



SO Resi Solihull I Site plan

Development Overview

This collection of two bedroom apartments and three and four-bedroom houses are carefully integrated into this quiet estate. With lots of green space around the blocks, and the local high street at the end of your road, SO Resi Solihull is the perfect place to call home.

Location

Shirley is well-known for its fantastic choice of independent retailers and eateries to suit all tastes. It also has many easily accessible supermarkets including a Sainsbury's, Morrisons, Aldi, Iceland and Tesco Extra superstore.

The prosperous town of Solihull is just a few miles from SO Resi Solihull. With its Tudor-style buildings and pedestrian friendly streets, yet modern range of shops, bars and restaurants, it's a town that appeals to all tastes.

Connectivity

There are train services to Birmingham Moor Street, Birmingham Snow Hill and on to Stourbridge Junction in one direction and to Henley-in-Arden and Stratford-upon-Avon in the other direction from Shirley railway station.

Shirley is also served by several bus routes operated by National Express West Midlands, which all stop on the Stratford Road.

By Car

Shirley train station | 2.5 miles Solihull | 2 miles Birmingham | 10 miles Redditch | 8 miles Sutton Coldfield | 12 miles Travel times are approximate only and taken from Google maps.







2 bedroom apartment

Attention to detail

Each home is designed with flair and detailed with care for contemporary comfort and style. Generous room sizes, ample natural light and cleverly maximised storage combine to create elegant, bright living spaces.

General

- Gas central heating
- Telephone points to hallway
- PVCu double glazed windows
- TV points to living room
- Pre-wired for digital TV
- Lockable windows (except escape windows)
- Security chain to front door
- Smoke detectors to hall and landing
- Floor coverings carpets to all plots and apartments (Carefree Ultra or equivalent)
- Thermostatic radiator valves to bedrooms
- Chrome-effect ironmongery
- White 4-panel doors
- Fibre optic broadband (Fixed broadband provider with FibreNest)

Kitchen

- Carbon steel kitchen worktop
- · Cosy grey décor matte wall tiling
- Built in 50/50 Fridge/Freezer
- Built in 60cm dishwasher
- Built in 7kg washing machine
- Stainless steel Electrolux electric single oven
- Stainless steel integrated cooker hood
- Stainless steel gas hob
- Downlighters to kitchen

Bathroom

- Shower and shower screens in bathrooms
- Mira Agile S EV eco-shower to main en suites
- Mira Agile S EV to second en suites
- Vinyl floor covering to wet rooms in apartments and plots

External

- Balconies to upper floor
- Private patio space to ground floor apartments
- Turf to rear gardens to (houses only)
- Outside tap (houses only)





Every property at SO Resi Solihull is made to the highest standard.

Specifications stated in this brochure are for guidance only.

These particulars do not constitute any part of an offer or contract and are subject to change.

Images from previous SO Resi home is for illustrative purposes only and purchasers should not rely on these images.

Block 1

Plot 1

Plot 3 Plot 5

Block 2

Plot 7 Plot 9

Plot 11

Block 3

Plot 13 Plot 16

Plot 19

Block 4

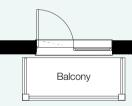
Plot 23 Plot 25

Plot 27

Block 5

Plot 29 Plot 31

Plot 33



Layout of balcony on first and second floor apartments.



Terrace on ground floor apartment.

Room	Metric	Imperial
Living	3.73m x 3.22m	12' 3" x 10' 7"
Dining	0.91m x 3.22m	2' 12" x 10' 7"
Kitchen	2.05m x 3.22m	6' 9" x 10' 7"
Bedroom 1	3.60m x 3.15m	11' 10" x 10' 4'
Bedroom 2	3.61m x 2.62m	11' 10" x 8' 7""
GIA	61.04 sq m	657 sq ft

B Boiler

D Dishwasher

F Fridge/Freezer

W Washer/Dryer

All floor plans in this brochure are for general guidance only. All room dimensions are subject to a plus/minus 5% tolerance. Measures are from plans and "as built", represent the largest cross section of each room and may vary and. Size of balconies vary between apartments of the same type. Any dimensions shown are not intended to be used for carpet sizes, appliances, spaces or items of furniture. These particulars do not constitute any part of an offer or contract with regard to the specifications.

2 bedroom apartment

Block 1

Plot 2 Plot 4

Plot 6

Block 2

Plot 8 Plot 10 Plot 12

Block 3

Plot 15 Plot 18

Plot 21

Block 4

Plot 24 Plot 26

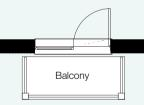
Plot 28

Block 5 Plot 30

Plot 32 Plot 34



Terrace on ground floor apartment.



Block 3

Plot 14 Plot 17

Plot 20 Plot 22

Layout of balcony on first and second floor apartments.

Room	Metric	Imperial
Living	3.73m x 3.22m	12' 3" x 10' 7"
Dining	0.91m x 3.22m	2' 12" x 10' 7"
Kitchen	2.05m x 3.22m	6' 9" x 10' 7"
Bedroom 1	3.60m x 3.15m	11' 10" x 10' 4"
Bedroom 2	3.61m x 2.62m	11' 10" x 8' 7""
GIA	61.04 sq m	657 sq ft

B Boiler
D Dishwasher

F Fridge/Freezer

W Washer/Dryer

ST Store

All floor plans in this brochure are for general guidance only. All room dimensions are subject to a plus/minus 5% tolerance. Measures are from plans and "as built", represent the largest cross section of each room and may vary and. Size of balconies vary between apartments of the same type. Any dimensions shown are not intended to be used for carpet sizes, appliances, spaces or items of furniture. These particulars do not constitute any part of an offer or contract with regard to the specifications.



Terrace on ground floor apartment.

Layout of balcony on first, secon
and third floor apartments.

Balcony

Room	Metric	Imperial	B Boiler
Living/Dining	4.28m x 3.59m	14' 0" x 11' 9"	D Dishwasher
Kitchen	2.28m x 3.24m	7' 6" x 10' 11"	F Fridge/Freeze
Bedroom 1	4.41m x 3.35m	14' 6" x 11' 0"	W Washer/Dryer
Bedroom 2	2.75m x 3.11m	9' 0" x 10' 3""	ST Store
GIA	65.22 sq m	703 sq ft	

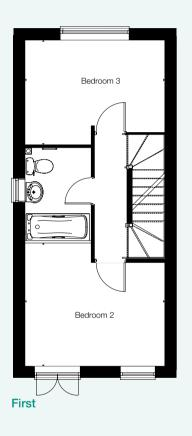
All floor plans in this brochure are for general guidance only. All room dimensions are subject to a plus/minus 5% tolerance. Measures are from plans and "as built", represent the largest cross section of each room and may vary and. Size of balconies vary between apartments of the same type. Any dimensions shown are not intended to be used for carpet sizes, appliances, spaces or items of furniture. These particulars do not constitute any part of an offer or contract with regard to the specifications.

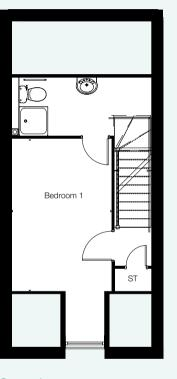
Plots

92, 93, 94, 95, 96, 97, 98, 99, 100, 101, 106, 107, 108, 109, 119, 120, 121, 122









Second

Room Metric Imperial Living 3.94m x 4.54m 10' 3" x 14' 9" Kitchen/Dining 3.94m x 2.80m 10' 3" x 9' 2" Bedroom 1 2.88m x 4.02m 9' 4" x 13' 2" Bedroom 2 3.94m x 3.49m 13' 0" x 11' 4" Bedroom 3 2.47m x 3.94m 8' 1" x 13' 0" GIA 85.59 sq m

B Boiler D Dishwasher

F Fridge/Freezer W Washer/Dryer

ST Store

All floor plans in this brochure are for general guidance only. All room dimensions are subject to a plus/minus 5% tolerance. Measures are from plans and "as built", represent the largest cross section of each room and may vary and. Size of balconies vary between apartments of the same type. Any dimensions shown are not intended to be used for carpet sizes, appliances, spaces or items of furniture. These particulars do not constitute any part of an offer or contract with regard to the specifications.

932 sq ft

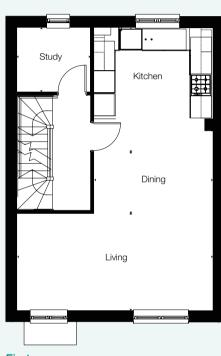
Plots

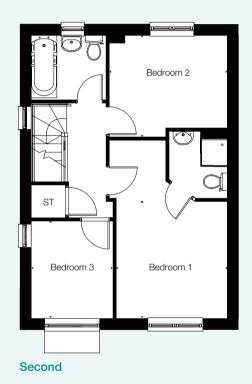
103, 104, 105, 110, 111, 112

3 bedroom house



Metric





Ground

Room

Bedroom 1

Bedroom 2

Bedroom 3

Study

GIA

Carport

Living/Kitchen/Dining

First

Imperial

5.27m x 7.71m 17' 3" x 25' 3"

2.98m x 4.36m 9' 8" x 14' 2"

3.19m x 2.70m 10' 5" x 8' 9"

2.23m x 3.40m 7' 3" x 11' 1"

2.02m x 1.77m 6' 6" x 5' 8"

2.98m x 7.71m 25' 3" x 9' 7"

96.25 sq m 1,036 sq ft

B Boiler D Dishwasher

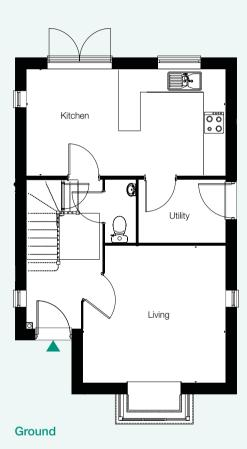
F Fridge/Freezer W Washer/Dryer

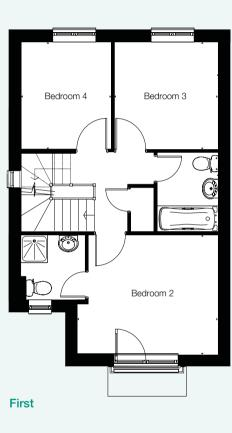
ST Store

All floor plans in this brochure are for general guidance only. All room dimensions are subject to a plus/minus 5% tolerance. Measures are from plans and "as built", represent the largest cross section of each room and may vary and. Size of balconies vary between apartments of the same type. Any dimensions shown are not intended to be used for carpet sizes, appliances, spaces or items of furniture. These particulars do not constitute any part of an offer or contract with regard to the specifications.

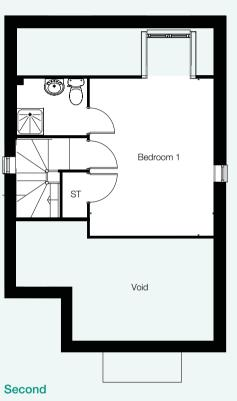
The Lumley

Plots 102, 118, 123 4 bedroom house





B Boiler



Room	Metric	Imperial
Hoom	WICHIO	ппрепа
Living	3.94m x 3.67m	12' 11" x 12' 1"
Kitchen/Dining	5.51m x 2.84m	18' 1" x 9' 4"
Bedroom 1	3.46m x 4.25m	11' 4" x 14' 0"
Bedroom 2	3.63m x 3.24m	11' 11" x 10' 8"
Bedroom 3	2.90m x 2.90m	9' 6" x 9' 6"
Bedroom 4	2.53m x 2.90m	8' 3" x 9' 6"
GIA	113 3/1 sa m	1 220 sq ft

constitute any part of an offer or contract with regard to the specifications.

D Dishwasher F Fridge/Freezer W Washer/Dryer ST Store 113,34 sq m 1,220 sq ft All floor plans in this brochure are for general guidance only. All room dimensions are subject to a plus/minus 5% tolerance. Measures are from plans and "as built", represent the largest cross section of each room and may vary and. Size of balconies vary between apartments of the same type. Any dimensions shown are not intended to be used for carpet sizes, appliances, spaces or items of furniture. These particulars do not

SO Resi is the Shared Ownership brand of Metropolitan Thames Valley, and is an agent for ReSI Homes Shared Ownership homes.

With Shared Ownership, you buy a home in your own way – starting with a share that's right for you – between 10% and 75%. You can choose to buy more later, when it suits your income.

Starting with a share means your mortgage deposit and monthly mortgage payments are smaller than if you bought your home outright. There are two other monthly payments. One is for the share of your home that ReSI Homes owns. The other is the service charge, which pays to look after the building you live in. Then there are also the other usual costs. like household utility bills.

In the future you can buy more of your home, and even own 100%. The more you own, the lower your ReSI Homes payment will be.

You can sell your share at any time if you decide to move on.

Call us on 0208 607 0550 or email sales@soresi.co.uk

Metropolitan Thames Valley in conjunction with ReSI Homes Ltd has taken all reasonable care in the preparation of the information given in this brochure. However, this information is subject to change and has been prepared solely for the purpose of providing general guidance. Metropolitan Thames Valley and ReSI Homes Ltd does not warranty the accuracy or completeness of this information. Particulars are given for illustrative purposes only. Metropolitan Thames Valley and ReSI Homes Ltd undertake continuous product development and any information given relating to our products may vary from time to time. The information and particulars set out within this brochure do not constitute part of a formal offer, invitation or contract to acquire the relevant property. For the reasons mentioned above, no information contained in this brochure is to be relied upon. In particular, all plans, prospectus, descriptions, dimensions and measurements are approximate and are provided for guidance only. Such information is given without responsibility on the part of Metropolitan Thames Valley.

Please note that SO Resi and Metropolitan Thames Valley are brand names used by Metropolitan Housing Trust Limited.

April 2022

