# EAS RIWER MHARE

## SHARED OWNERSHIP

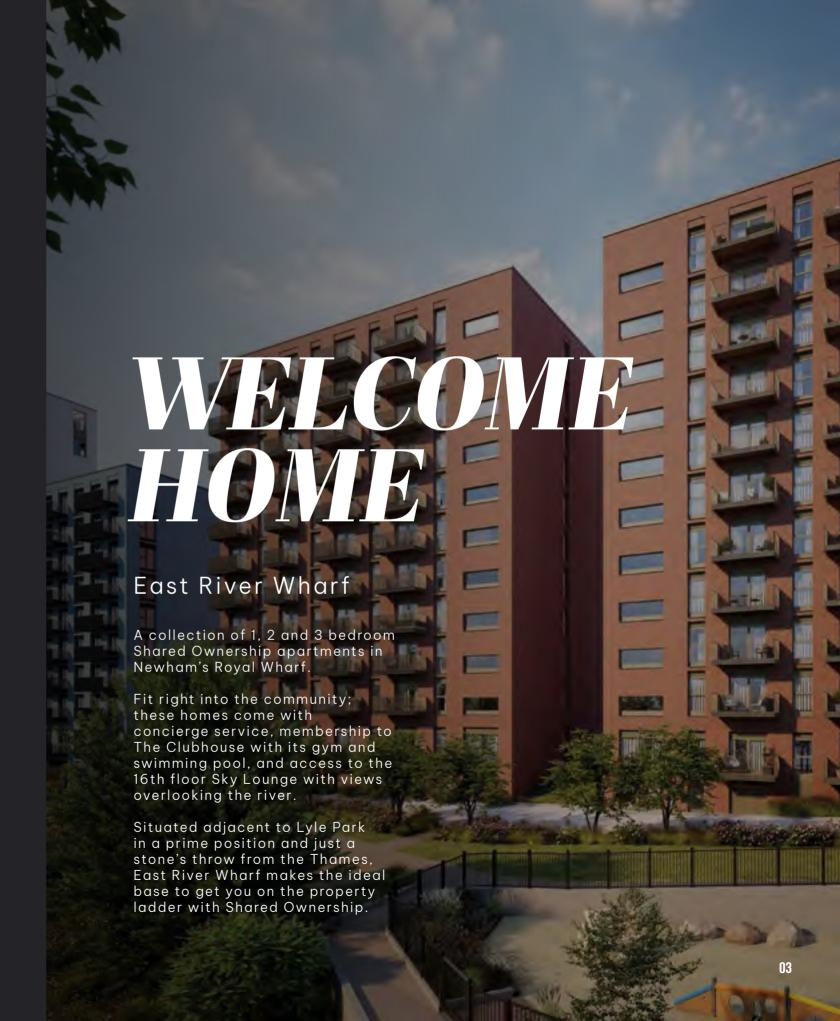
1, 2 & 3 BEDROOM APARTMENTS WITH CONCIERGE, SKY LOUNGE, GYM & SWIMMING POOL



06 (2) 08 SILVERTOWN NEIGHBOURHOOD RESIDENT AMENITIES CONNECTIONS SHARED OWNERSHIP SPECIFICATION EXPLAINED JARMAN BUILDING MILL BUILDING FLOORPLANS FLOORPLANS

**ABOUT US** 

FIND US





## TIMES HAVE CHANGED...

Founded in industrial heritage, Silvertown was built on trade and thrived because of the community of workers. Work was hard, times were tough and Silvertown experienced its share of hardships, from an explosion at a munitions factory to the onslaught of the Blitz and the eventual decline of the Royal Docks. However, these hardships bred a camaraderie that was impossible to match; nothing could break the spirit that existed amongst those proud to call Silvertown home.

1917

Silvertown is rocked by London's biggest ever explosion at Brunner Mond munitions factory



## BUT COMMUNITY ENDURES

2005

West Silvertown DLR station opens 2019

Riverboat services begin from Royal Wharf Pier



The spirit of living.

The architecture in the present day Silvertown is inspired by its industrial heritage. As a newly-vibrant area, Silvertown is home to tech hubs and modern housing that have propelled this dynamic neighbourhood into the future for the next generation of Londoners.

# SILVER I OVA



855

Stephen William Silver establishes the rubber works factories that gave the area its name

Victoria Dock opens

1880

Albert Dock opens



1940

Black Saturday marks the beginning of The Blitz



1984

Thames barrier opening



2000

ExCeL London opens



2021

Work begins on the East River Wharf development



2023

The first homes at East River Wharf are ready for occupancy 2027

Anticipated completion of the Silvertown regeneration project



**EXPLORE YOUR NEW** NEIGHBOURHOOD

#### **RIVER THAMES**

Surrounded by thoughtfully landscaped gardens, established parkland and the River Thames, yet just a short walk from the DLR with connections to the city.





PRIMARY SCHOOL



**ROYAL WHARF** 


SAINSBURY'S LOCAL



**ROYAL WHARF** 



THE WINDJAMMER PUB



## BE BALANCED

Discover a world of exceptional living and indulge in our amenities as a resident of East River Wharf.

#### THE CLUBHOUSE


This membership, included within your service charge, grants you access to: a residents' gym, swimming pool, fitness studio and spa. Here you can choose from over 40 classes per week, including: CrossFit, cycle studio, elite cardio, resistance training, yoga and mindfulness, and more. The 25 metre indoor pool, hydrotherapy spa, sauna and treatment rooms offer the ideal place to relax and unwind.



















## BE CONNECTED

There are great transportation connections around the city, out to the country or even aboard. So whether you're travelling for business or pleasure, you'll never have to worry about travel hassles.



#### WALK

BOXLEY STREET BUS STOP	3 MINS
WEST SILVERTOWN STATION	4 MINS
THE BRITANNIA VILLAGE HALL	5 MINS
ROYAL WHARF PIER	6 MINS
IFS CLOUD ROYAL DOCKS	16 MINS
CUSTOM HOUSE STATION 👄	17 MINS



THAMES BARRIER PARK	5 MINS
WOOLWICH FERRY*	13 MINS
EAST LONDON GYMNASTIC CENTRE	16 MINS
NEWHAM UNIVERSITY HOSPITAL	17 MINS
UNIVERSITY OF EAST LONDON	18 MINS
GALLIONS REACH SHOPPING PARK	22 MINS

<sup>\*</sup>Northern Terminal



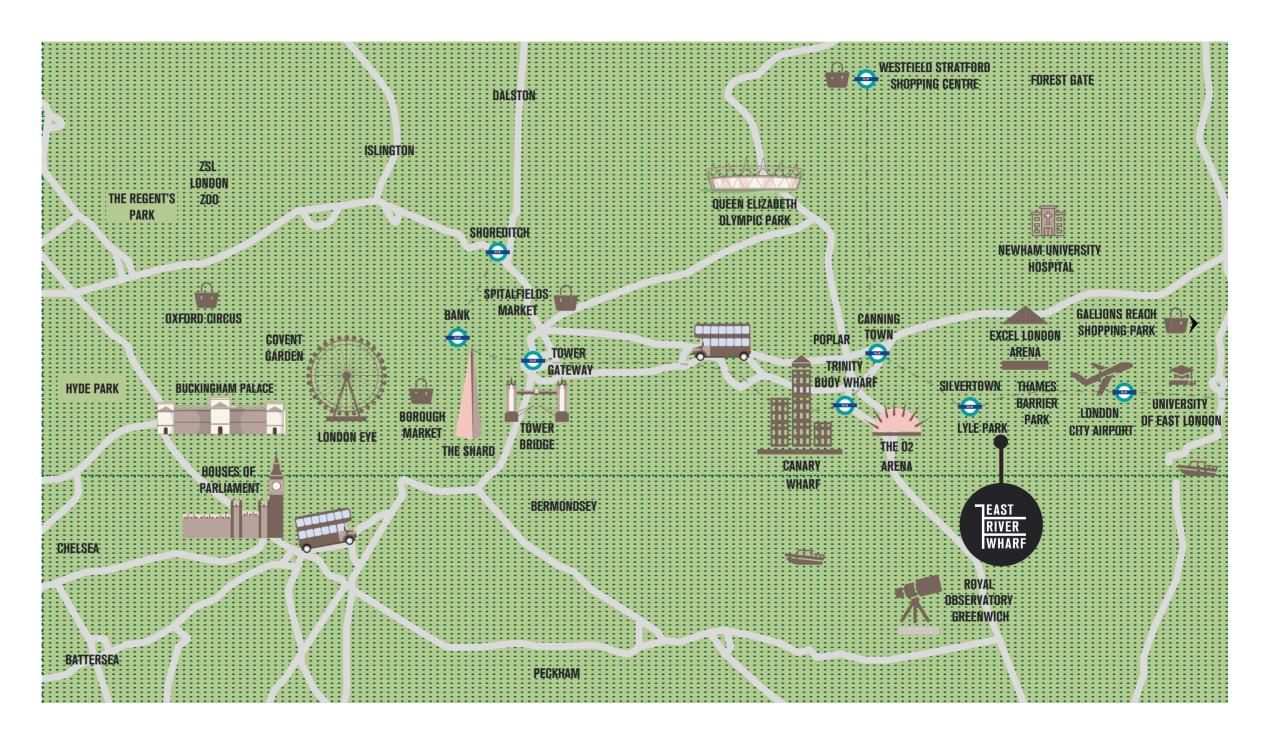
7 MINS
10 MINS
12 MINS
31 MINS



#### FROM WEST SILVERTOWN

**CANNING TOWN** 3 MINS LONDON CITY AIRPORT 4 MINS **CANARY WHARF** 16 MINS STRATFORD 17 MINS BANK **19 MINS** TOWER GATE **23 MINS** 

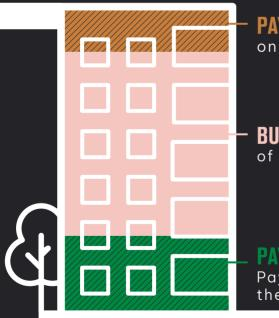
Trains run both westbound and eastbound at least every 10 minutes



## HOW SHARED OWNERSHIP WORKS

With Shared Ownership, you can purchase a home of your own with a lower deposit than is required to buy outright or with other buying schemes.

This home ownership scheme allows you to buy an initial share in your home and rent the remaining share. Over time, you can buy more shares in your home until you own the full 100%.



PAY A 5-10% DEPOSIT on the share value

BUY A 25-75% SHARE of your new home

#### **PAY RENT**

Pay a subsidised rent on the share you don't own

\*This is capped at RPI (Retail Price Index) from September of the previous year + 0.5%. Shared Ownership – Terms and conditions apply. This scheme is subject to status and fitting criteria. Minimum and maximum share values will apply and rent is payable on the unsold share. Please speak to a Sales Consultant for more details. Price illustrations are based on the share value, not the full market value.

#### SHARED OWNERSHIP FAQS

### • HOW DOES SHARED OWNERSHIP WORK?

With Shared Ownership at East River Wharf, you can buy an initial share of between 25% and 75% of the home's full market value and pay a subsidised rent on the remainder. You may purchase further shares (up to 100%) as your circumstances change, should you choose to. Your annual rent is charged at 2.75% of the residual value of your home, which is reviewed annually each April. This is capped at the RPI (Retail Price Index) from September of the previous year +0.5%\*.

## Q. WILL I NEED A DEPOSIT?

Yes, you still need a deposit, but only on the percentage of the property you are buying. Mortgage deposits can often be from as little as 5–10% of the share value.

## Q. IS IT CHEAPER THAN RENTING?

Shared Ownership can be cheaper than renting privately as the mortgage cost and low rent usually add up to less than the equivalent rental payments to a landlord.

#### CAN I BUY ADDITIONAL SHARES IN THE PROPERTY

Yes you can. This is known as 'staircasing'. When you buy more shares in your home, your home is re-valued and you buy the shares at the current market value, at the time you are buying the shares.

## • WHAT OTHER COSTS ARE INVOLVED?

Alongside paying a mortgage on the share you've bought, you'll also pay rent on the share you don't own. Plus, there is a service charge to cover maintenance of the building and an estate management charge to maintain the landscaped areas. This charge includes your access to the Sky Lounge, The Clubhouse and concierge services.

## • WHAT IF I ALREAD HAVE A HOME?

If you already own a property you would need to have confirmed the sale of your home when you apply to buy via Shared Ownership. Your application would be assessed based on your housing need for you to be considered for Shared Ownership.

## Q. WILL I HAVE TO PA

When you buy a share in one of our homes you will have to pay a Stamp Duty, Land Tax (SDLT). We advise you consult your Solicitor as to the amount payable at the point of your legal completion.

### CAN I BUY A PROPERTY ON MY OWN?

If you earn or have a household income up to a maximum of £90,000 per annum, you could be eligible. You can also use Shared Ownership to buy alone or with another person as long as your joint incomes don't exceed the maximum earnings bracket.

#### WHAT IF I WANT TO SELL MY PROPERTY

When you want to sell your Shared Ownership home, Legal & General Affordable Homes has a time period specified within your lease to offer the property to another eligible shared owner. If we are unable to source a suitable purchaser in this time, you can sell the property on the open market.

## Q. CAN I DECORATE AND MAKE IMPROVEMENTS TO MY HOME?

Yes, you don't need our permission for decorating or simple repairs, however, you would need to get permission for larger works to ensure it does not affect the structure of the building, your warranties or the overall health & safety requirements of the building.











## **SPECIFICATION**

#### **KITCHEN**

- Contemporary shaker style handleless kitchen in light grey with soft close and under unit LED lighting
- Concrete effect Caesarstone worktop
- White brick effect tiled splashback
- Franke stainless steel undermounted sink with Vado chrome mixer tap
- Siemens electric single oven, induction hob and integrated hood
- Siemens integrated fridge/ freezer
- Siemens integrated dishwasher

#### **GENERAL**

- Beko freestanding washer dryer/dryer to utility cupboard
- Wardrobe to bedroom one with shaker style doors
- Walls painted in white
- Ceilings painted in white
- Architraves and skirtings painted in white to match walls
- Dark green entrance door with chrome ironmongery and door viewer
- White painted internal doors with chrome ironmongery
- NHBC 12-year build warranty
- Decking to balcony
- Aluminium double glazed windows with beige grey finish internally
- Sprinkler system within each apartment

#### BATHROOM & EN SUITE

- Contemporary Vitra white bathroom suite comprising bath, close coupled WC with soft close seat, and wall hung basin with chrome bottle trap
- Chrome Vado wall mounted mixer tap
- Glass shower screen to bath
- Vado concealed thermostatic bath/shower mixer with rainshower head and handheld shower attachment
- White wall tiling to bath and splashback tiling to basin area
- Brushed stainless steel heated towel rail
- Mirror cabinet with shaver socket inside

## HEATING & ELECTRICAL

- Communal boiler system via HIU (heat interface unit) with white contemporary radiators
- LED downlights throughout
- White sockets and switches
- Telephone point to bedroom one
- TV point to living room and bedroom one
- Virgin Media box to utility cupboard and BT and Hyperoptic broadband connections\*
- SkyQ provision\*
- Smoke and heat detectors
- Extractor to bathrooms
- Video entry system

#### **WET ROOM**

- Contemporary Vitra white suite comprising walk in shower, close coupled WC with soft close seat, and wall hung basin with chrome bottle trap
- Chrome Vado wall mounted mixer tap
- Glass shower screen
- Vado concealed thermostatic shower with rainshower head and handheld shower attachment
- White wall tiling to bath and splashback tiling to basin area
- Brushed stainless steel heated towel rail
- Mirror cabinet with shaver socket inside


#### **FLOORING**

- Wood laminate tongue and groove flooring throughout except bedrooms, bathroom and wet rooms
- Pale grey luxury twist carpet to bedrooms
- Grey terrazzo style floor tiles to bathroom and en suite.

#### **COMMUNAL AREAS**

- Concierge service
- 24-hour estate security
- Gym and health club access at The Clubhouse
- Sky Lounge<sup>†</sup> access on 16th floor of Deanston Building
- Carpet to communal corridors
- Lifts to all floors
- Bringme digital parcel management service
- Bin store
- Cycle store
- Car Club\*

'Subject to purchaser subscriptions. Infrastructure for SkyQ provided.' Sky Lounge may not be accessible upon move in. Specification correct at time of broadcast, but is subject to change without notice. Unless specifically incorporated in writing into the sales contract the specification is not intended to form part of any contract or warranty.



## JARMAN BUILDING

1, 2 & 3 bedroom apartments



## **GROUND FLOOR**

#### Jarman Building

#### 1 bedroom

#### 21-S0-00-05

## KITCHEN 3.00m × 2.35m 9'10" × 7'5" LIVING/DINING AREA 5.30m × 3.10m 17'5" × 10'2" BEDROOM 3.45m × 3.40m 11'4" × 11'2"

51.9 sq. m.

559 sq. ft.

#### 21-S0-00-03

TOTAL AREA	58.9 sq. m.	634 sq. ft.
BEDROOM	4.60m × 2.80m	15'1" × 9'2"
LIVING/DINING AREA	5.80m × 5.05m	19'0" × 16'7"
KITCHEN	3.05m × 1.85m	10'0" × 6'1"

#### 2 bedrooms

#### **21-S0-**00-04

TOTAL AREA

TOTAL AREA	71.4 sq. m.	769 sq. ft.
BEDROOM 2	3.83m × 3.15m	12'7" × 10'4
BEDROOM 1	5.05m × 2.85m	16'6" × 9'4'
LIVING/DINING AREA	4.95m × 3.40m	16'3" × 11'2'
KITCHEN	2.70m × 2.20m	8'10" × 7'0"

#### 3 bedrooms

#### **21-S0-**00-02

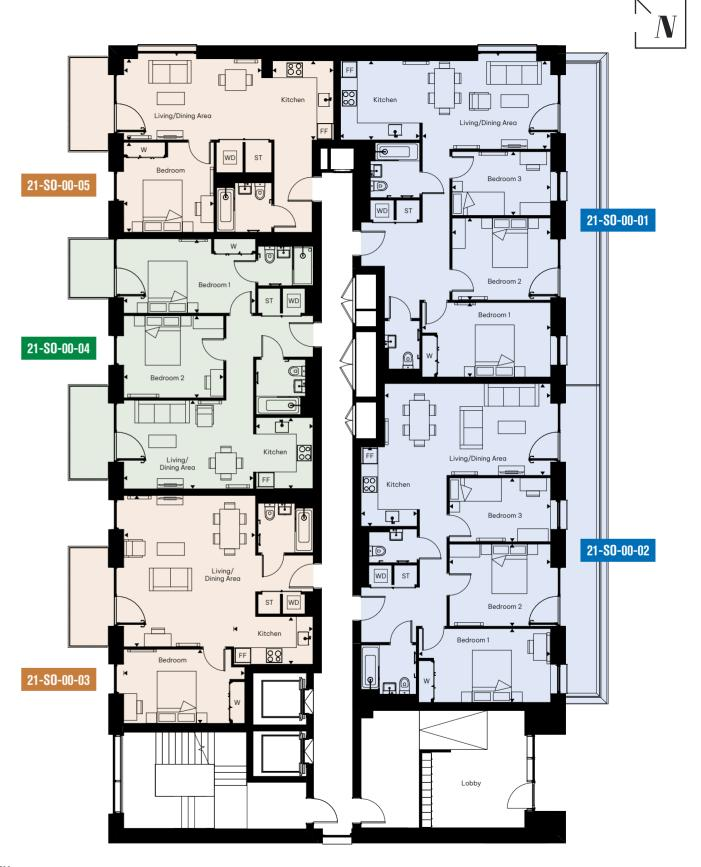
TOTAL AREA	88.7 sq. m.	955 sq. ft.
BEDROOM 3	3.85m × 2.45m	12'7" × 8'0"
BEDROOM 2	3.85m × 3.10m	12'7" × 10'2'
BEDROOM 1	5.05m × 2.80m	16'6" × 9'2"
LIVING/DINING AREA	6.35m × 3.50m	20'10" × 11'6
KITCHEN	3.05m × 2.15m	10'0" × 7'1"

#### **21-S0-**00-01

TOTAL AREA	89.4 sq. m.	962 sq. ft.
BEDROOM 3	3.75m × 2.45m	12'3" × 8'0"
BEDROOM 2	3.75m × 3.15m	12'3" × 10'4"
BEDROOM 1	4.90m × 2.85m	16'1" × 9'4"
LIVING/DINING AREA	4.80m × 3.00m	15'9" × 9'10"
KITCHEN	3.05m × 3.00m	10'0" × 9'10"



The floorplans provided are intended to only give a general indication of the proposed floor layout and are not drawn to scale. Measurements are given to the widest point, are approximate and are given as a guide only. Unless specifically incorporated in writing into the sales contract the specification is not intended to form part of any contract or warranty.



KEY:

## FIRST FLOOR

#### Jarman Building

#### 1 bedroom

#### 21-S0-01-03

TOTAL AREA	51.2 sq. m.	551 sq. ft.
BEDROOM	4.95m × 2.85m	16'3" × 9'4"
LIVING/DINING AREA	4.10m × 3.95m	13'5" × 13'0"
KITCHEN	3.05m × 1.85m	10'0" × 6'1"

#### 21-S0-01-06

TOTAL AREA	51.9 sq. m.	559 sq. ft.
BEDROOM	3.45m × 3.40m	11'3" × 11'2"
LIVING/DINING AREA	5.25m × 3.10m	17'3" × 10'2"
KITCHEN	3.00m × 2.35m	9'10" × 7'8"

#### 2 bedrooms

#### 21-S0-01-04

TOTAL AREA	65 sq. m.	699 sq. ft.
BEDROOM 2	4.90m × 2.45m	12'5" × 8'0"
BEDROOM 1	4.60m × 2.85m	15'1" × 9'4"
LIVING/DINING AREA	4.60m × 4.05m	15'1" × 13'4
KITCHEN	3.05m × 2.20m	10'0" × 7'3'

#### 21-S0-01-05

TOTAL AREA	65.3 sg. m.	702 sq. ft.
BEDROOM 2	3.80m × 2.45m	16'9" × 8'4"
BEDROOM 1	4.90m × 2.85m	16'9" × 9'4"
LIVING/DINING AREA	5.20m × 3.25m	17'0" × 10'7"
KITCHEN	3.54m × 1.95m	11'7" × 6'4"

#### 21-SO-01-02 &

TOTAL AREA	71.9 sq. m.	773 sq. ft.
BEDROOM 2	3.20m × 2.60m	10'6" × 8'6"
BEDROOM 1	4.53m × 3.00m	14'10" × 9'10
LIVING AREA	4.15m × 3.30m	13'7" × 10'10"
KITCHEN/DINING AREA	6.30m × 4.15m	20'8" × 13'7"

TOTAL AREA	71.9 sq. m.	773 sq. ft.
BEDROOM 2	3.20m × 2.60m	10'6" × 8'6"
BEDROOM 1	4.53m × 3.00m	14'10" × 9'10'
LIVING AREA	4.15m × 3.30m	13'7" × 10'10'

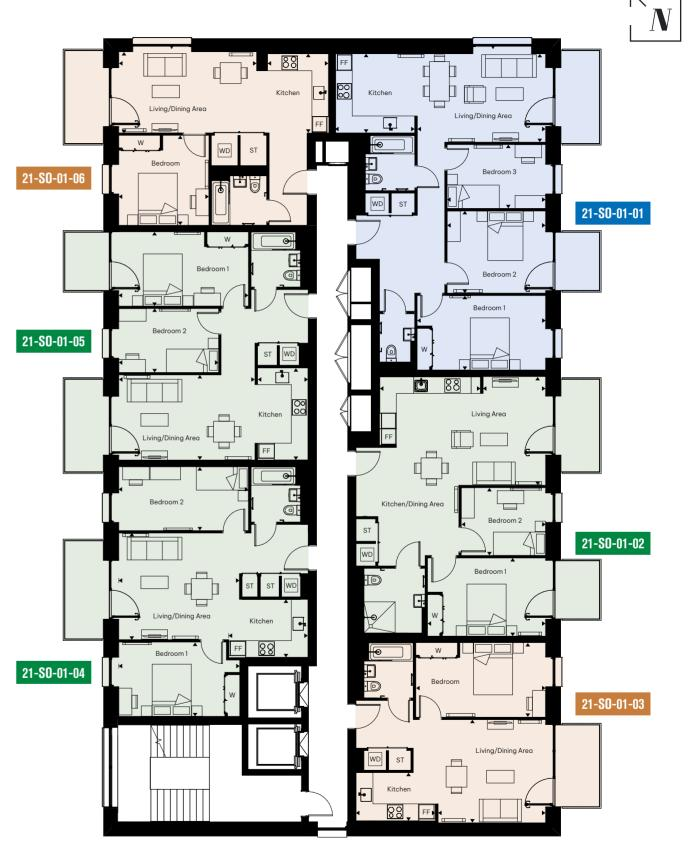
#### 3 bedrooms

#### **21-S0-**01-01

TOTAL AREA	89.3 sq. m.	961 sq. ft.
BEDROOM 3	3.75m × 2.45m	12'3" × 8'0"
BEDROOM 2	3.75m × 3.15m	12'3" × 10'4"
BEDROOM 1	4.90m × 2.85m	16'0" × 9'4"
LIVING/DINING AREA	4.90m × 3.35m	16'1" × 11'10"
KITCHEN	3.05m × 3.00m	10'0" × 9'10"

The floorplans provided are intended to only give a general indication of the proposed floor layout and are not drawn to scale. Measurements are given to the widest point, are approximate and are given as a guide only. Unless specifically incorporated in writing into the sales contract the specification is not intended to form part of any contract or warranty.





KEY:

ST - STORE W- WARDROBE WD - WASHER DRYER FF- FRIDGE FREEZER &- WHEELCHAIR ADAPTABLE

25

## SECOND FLOOR

#### Jarman Building

#### 1 bedroom

#### 21-S0-02-03

TOTAL AREA	51.2 sa. m.	551 sa. ft.
BEDROOM	4.95m × 2.85m	16'3" × 9'4"
LIVING/DINING AREA	4.10m × 3.95m	13'5" × 13'0"
KITCHEN	3.05m × 1.85m	10'0" × 6'1"

#### **21-S0-**02-06

TOTAL AREA	51.9 sq. m.	559 sq. ft.
BEDROOM	3.45m × 3.40m	11'3" × 11'2"
LIVING/DINING AREA	5.25m × 3.10m	17'3" × 10'2'
KITCHEN	3.00m × 2.35m	9'10" × 7'8"

#### 2 bedrooms

#### 21-S0-02-04

TOTAL AREA	65 sq. m.	699 sq. ft
BEDROOM 2	4.90m × 2.45m	12'5" × 8'0'
BEDROOM 1	4.60m × 2.85m	15'1" × 9'4"
LIVING/DINING AREA	4.60m × 4.05m	15'1" × 13'4
KITCHEN	3.05m × 2.20m	10'0" × 7'3'

#### 21-S0-02-05

TOTAL AREA	65.3 sq. m.	702 sq. ft.
BEDROOM 2	3.80m × 2.45m	16'9" × 8'4"
BEDROOM 1	4.90m × 2.85m	16'9" × 9'4"
LIVING/DINING AREA	5.20m × 3.25m	17'0" × 10'7"
KITCHEN	3.54m × 1.95m	11'7" × 6'4"

#### 21-SO-02-02 &

TOTAL AREA		71.9 sq. m.	773 sq. ft.
BEDROOM 2		3.20m × 2.60m	10'6" × 8'6"
BEDROOM 1		4.53m × 3.00m	14'10" × 9'10
LIVING AREA		4.15m × 3.30m	13'7" × 10'10
KITCHEN/DINING A	AREA	6.30m × 4.15m	20'8" × 13'7'

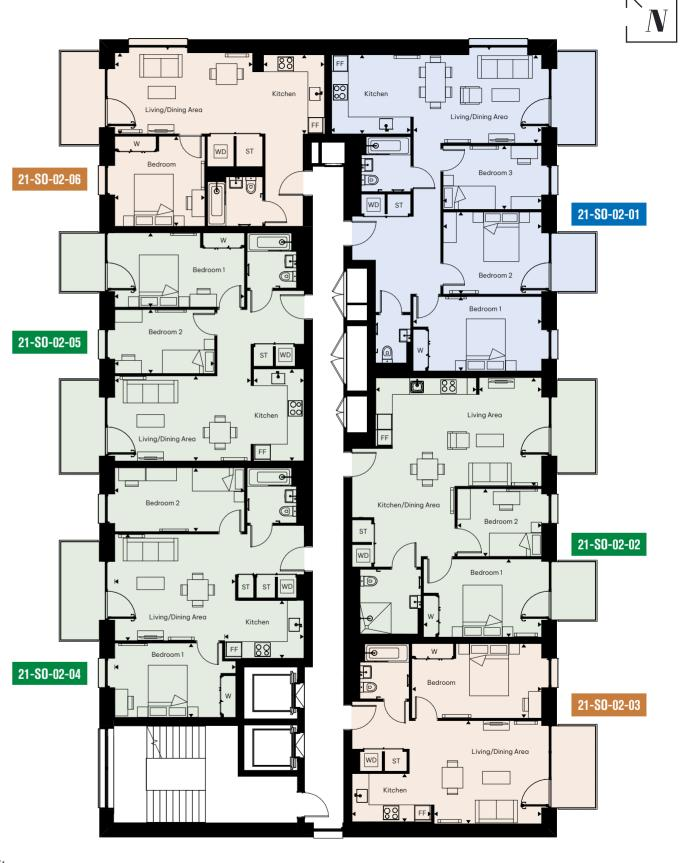
#### 3 bedrooms

#### **21-S0-**02-01

TOTAL AREA	89.3 sq. m.	961 sq. ft.
BEDROOM 3	3.75m × 2.45m	12'3" × 8'0"
BEDROOM 2	3.75m × 3.15m	12'3" × 10'4"
BEDROOM 1	4.90m × 2.85m	16'0" × 9'4"
LIVING/DINING AREA	4.90m × 3.35m	16'1" × 11'10"
KITCHEN	3.05m × 3.00m	10'0" × 9'10"

The floorplans provided are intended to only give a general indication of the proposed floor layout and are not drawn to scale. Measurements are given to the widest point, are approximate and are given as a guide only. Unless specifically incorporated in writing into the sales contract the specification is not intended to form part of any contract or warranty.





KEY:

ST - STORE W- WARDROBE WD - WASHER DRYER FF- FRIDGE FREEZER & - WHEELCHAIR ADAPTABLE

**27** 

## THIRD FLOOR

#### Jarman Building

#### 1 bedroom

#### 21-S0-03-03

ΤΟΤΔΙ ΔΡΕΔ	51.2 sa m	551 sa ft
BEDROOM	4.95m × 2.85m	16'3" × 9'4"
LIVING/DINING AREA	4.10m × 3.95m	13'5" × 13'0"
KITCHEN	3.05m × 1.85m	10'0" × 6'1"

#### 21-S0-03-06

TOTAL AREA	51.9 sq. m.	559 sq. ft.
BEDROOM	3.45m × 3.40m	11'3" × 11'2"
LIVING/DINING AREA	5.25m × 3.10m	17'3" × 10'2"
KITCHEN	3.00m × 2.35m	9'10" × 7'8"

#### 2 bedrooms

#### **21-S0-**03-04

TOTAL AREA	65 sq. m.	699 sq. ft.
BEDROOM 2	4.90m × 2.45m	12'5" × 8'0"
BEDROOM 1	4.60m × 2.85m	15'1" × 9'4"
LIVING/DINING AREA	4.60m × 4.05m	15'1" × 13'4'
KITCHEN	3.05m × 2.20m	10'0" × 7'3"

#### **21-S0-**03-05

TOTAL AREA	65.3 sq. m.	702 sq. ft.
BEDROOM 2	3.80m × 2.45m	16'9" × 8'4"
BEDROOM 1	4.90m × 2.85m	16'9" × 9'4"
LIVING/DINING AREA	5.20m × 3.25m	17'0" × 10'7"
KITCHEN	3.54m × 1.95m	11'7" × 6'4"

#### 21-**SO**-03-02 &

TOTAL AREA	71.9 sq. m.	773 sq. ft.
BEDROOM 2	3.20m × 2.60m	10'6" × 8'6"
BEDROOM 1	4.53m × 3.00m	14'10" × 9'10'
LIVING AREA	4.15m × 3.30m	13'7" × 10'10"
KITCHEN/DINING AREA	6.30m × 4.15m	20'8" × 13'7"

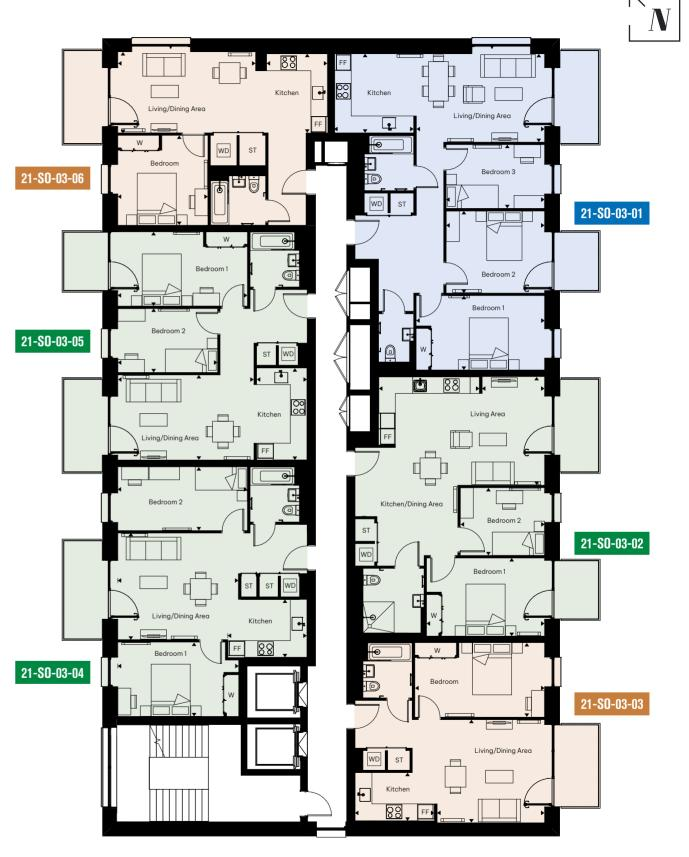
#### 3 bedrooms

#### **21-S0-**03-01

KITCHEN	3.05m × 3.00m	10'0" × 9'10"
LIVING/DINING AREA	4.90m × 3.35m	16'1" × 11'10"
BEDROOM 1	4.90m × 2.85m	16'0" × 9'4"
BEDROOM 2	3.75m × 3.15m	12'3" × 10'4"
BEDROOM 3	3.75m × 2.45m	12'3" × 8'0"
TOTAL AREA	89.3 sq. m.	961 sq. ft.
	2	.20 00

The floorplans provided are intended to only give a general indication of the proposed floor layout and are not drawn to scale. Measurements are given to the widest point, are approximate and are given as a guide only. Unless specifically incorporated in writing into the sales contract the specification is not intended to form part of any contract or warranty.





KEY:

## FOURTH FLOOR

#### Jarman Building

#### 1 bedroom

#### 21-S0-04-03

TOTAL AREA	51.2 sq. m.	551 sq. ft.
BEDROOM	4.95m × 2.85m	16'3" × 9'4"
LIVING/DINING AREA	4.10m × 3.95m	13'5" × 13'0'
KITCHEN	3.05m × 1.85m	10'0" × 6'1"

#### **21-S0-**04-06

TOTAL AREA	51.9 sq. m.	559 sq. ft.
BEDROOM	3.45m × 3.40m	11'3" × 11'2"
LIVING/DINING AREA	5.25m × 3.10m	17'3" × 10'2"
KITCHEN	3.00m × 2.35m	9'10" × 7'8"

#### 2 bedrooms

#### 21-S0-04-04

TOTAL AREA	65 sq. m.	699 sq. ft.
BEDROOM 2	4.90m × 2.45m	12'5" × 8'0"
BEDROOM 1	4.60m × 2.85m	15'1" × 9'4"
LIVING/DINING AREA	4.60m × 4.05m	15'1" × 13'4
KITCHEN	3.05m × 2.20m	10'0" × 7'3"

#### 21-SO-04-05

TOTAL ADEA	65 3 sa m	702 sq. ft
BEDROOM 2	3.80m × 2.45m	16'9" × 8'4"
BEDROOM 1	4.90m × 2.85m	16'9" × 9'4"
LIVING/DINING AREA	5.20m × 3.25m	17'0" × 10'7"
KITCHEN	3.54m × 1.95m	11'7" × 6'4"

#### 21-SO-04-02 &

TOTAL AREA	71.9 sq. m.	773 sq. ft.
BEDROOM 2	3.20m × 2.60m	10'6" × 8'6"
BEDROOM 1	4.53m × 3.00m	14'10" × 9'10'
LIVING AREA	4.15m × 3.30m	13'7" × 10'10"
KITCHEN/DINING ARE	A 6.30m × 4.15m	20'8" × 13'7"

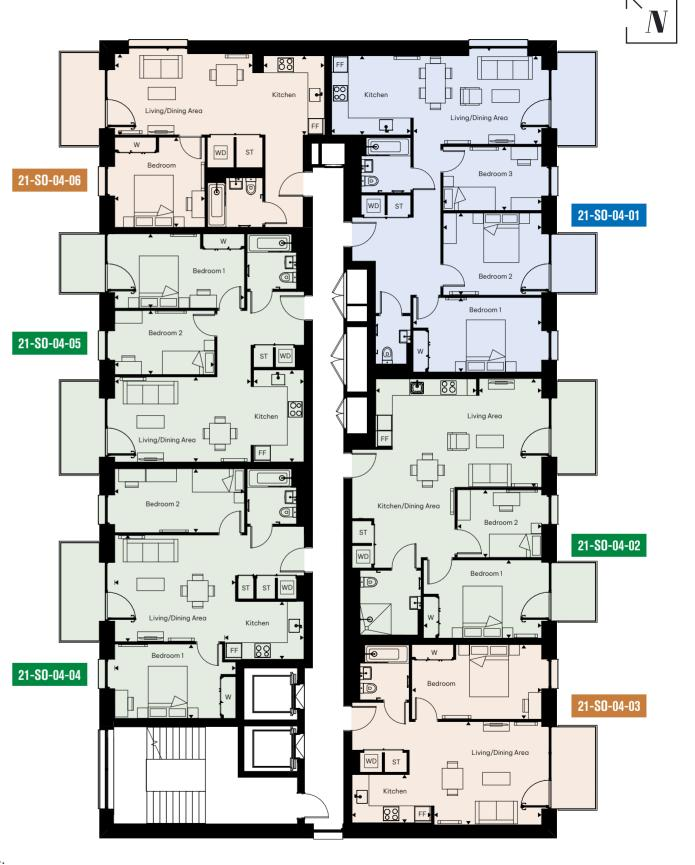
#### 3 bedrooms

#### 21-SO-04-01

KITCHEN	3.05m × 3.00m	10'0" × 9'10"
LIVING/DINING AREA	4.90m × 3.35m	16'1" × 11'10"
BEDROOM 1	4.90m × 2.85m	16'0" × 9'4"
BEDROOM 2	3.75m × 3.15m	12'3" × 10'4"
BEDROOM 3	3.75m × 2.45m	12'3" × 8'0"
TOTAL AREA	89.3 sq. m.	961 sq. ft.

The floorplans provided are intended to only give a general indication of the proposed floor layout and are not drawn to scale. Measurements are given to the widest point, are approximate and are given as a guide only. Unless specifically incorporated in writing into the sales contract the specification is not intended to form part of any contract or warranty.





KEY:

ST - STORE W- WARDROBE WD - WASHER DRYER FF- FRIDGE FREEZER & - WHEELCHAIR ADAPTABLE

31

## FIFTH FLOOR

#### Jarman Building

#### 1 bedroom

#### 21-S0-05-03

TOTAL AREA	51.2 sa. m.	551 sa. ft.
BEDROOM	4.95m × 2.85m	16'3" × 9'4"
LIVING/DINING AREA	4.10m × 3.95m	13'5" × 13'0"
KITCHEN	3.05m × 1.85m	10'0" × 6'1"

#### 21-S0-05-06

TOTAL AREA	51.9 sq. m.	559 sq. ft.
BEDROOM	3.45m × 3.40m	11'3" × 11'2"
LIVING/DINING AREA	5.25m × 3.10m	17'3" × 10'2"
KITCHEN	3.00m × 2.35m	9'10" × 7'8"

#### 2 bedrooms

#### 21-S0-05-04

TOTAL AREA	65 sq. m.	699 sq. ft
BEDROOM 2	4.90m × 2.45m	12'5" × 8'0'
BEDROOM 1	4.60m × 2.85m	15'1" × 9'4"
LIVING/DINING AREA	4.60m × 4.05m	15'1" × 13'4
KITCHEN	3.05m × 2.20m	10'0" × 7'3'

#### **21-S0-**05-05

ΤΟΤΔΙ ΔΡΕΔ	65.3 sa m	702 sa ft
BEDROOM 2	3.80m × 2.45m	16'9" × 8'4"
BEDROOM 1	4.90m × 2.85m	16'9" × 9'4"
LIVING/DINING AREA	5.20m × 3.25m	17'0" × 10'7"
KITCHEN	3.54m × 1.95m	11'7" × 6'4"

#### 21-SO-05-02 &

TOTAL AREA	71.9 sg. m.	773 sa. ft.
BEDROOM 2	3.20m × 2.60m	10'6" × 8'6"
BEDROOM 1	4.53m × 3.00m	14'10" × 9'10
LIVING AREA	4.15m × 3.30m	13'7" × 10'10
KITCHEN/DINING AREA	6.30m × 4.15m	20'8" × 13'7

TOTAL AREA	71.9 sq. m.	773 sq. ft.
BEDROOM 2	3.20m × 2.60m	10'6" × 8'6"
BEDROOM 1	4.53m × 3.00m	14'10" × 9'10
LIVING AREA	4.15m × 3.30m	13'7" × 10'10

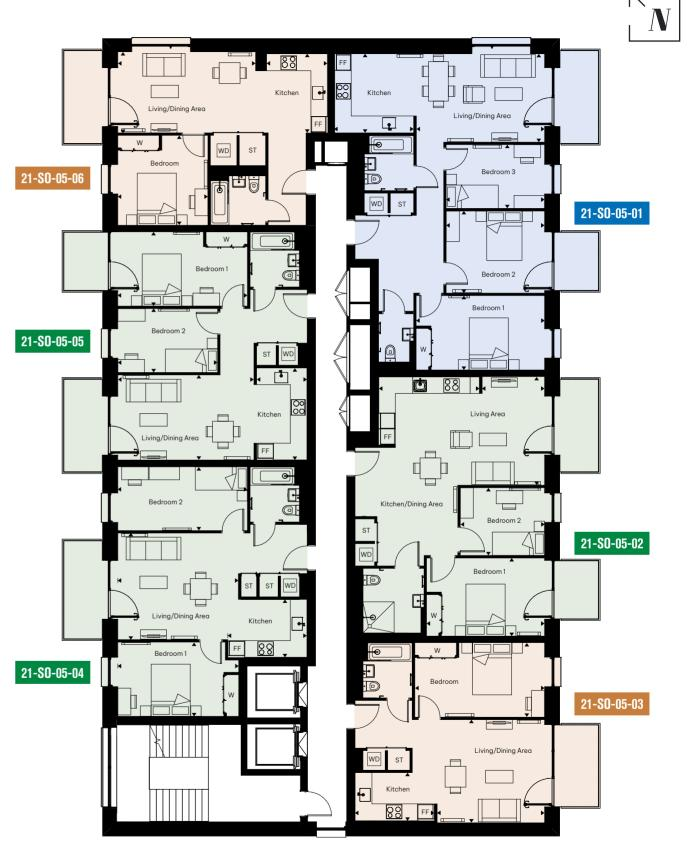
#### 3 bedrooms

#### 21-SO-05-01

KITCHEN	3.05m × 3.00m	10'0" × 9'10"
LIVING/DINING AREA	4.90m × 3.35m	16'1" × 11'10"
BEDROOM 1	4.90m × 2.85m	16'0" × 9'4"
BEDROOM 2	3.75m × 3.15m	12'3" × 10'4"
BEDROOM 3	3.75m × 2.45m	12'3" × 8'0"
TOTAL AREA	89.3 sq. m.	961 sq. ft.

The floorplans provided are intended to only give a general indication of the proposed floor layout and are not drawn to scale. Measurements are given to the widest point, are approximate and are given as a guide only. Unless specifically incorporated in writing into the sales contract the specification is not intended to form part of any contract or warranty.





KEY:

## SIXTH FLOOR

#### Jarman Building

#### 1 bedroom

#### 21-S0-06-03

ΤΟΤΑΙ ΔΡΕΔ	51.2 sa m	551 sq. ft
BEDROOM	4.95m × 2.85m	16'3" × 9'4"
LIVING/DINING AREA	4.10m × 3.95m	13'5" × 13'0"
KITCHEN	3.05m × 1.85m	10'0" × 6'1"

#### 21-S0-06-06

TOTAL AREA	51.9 sq. m.	559 sq. ft.
BEDROOM	3.45m × 3.40m	11'3" × 11'2"
LIVING/DINING AREA	5.25m × 3.10m	17'3" × 10'2"
KITCHEN	3.00m × 2.35m	9'10" × 7'8"

#### 2 bedrooms

#### **21-S0-**06-04

TOTAL AREA	65 sq. m.	699 sq. ft.
BEDROOM 2	4.90m × 2.45m	12'5" × 8'0"
BEDROOM 1	4.60m × 2.85m	15'1" × 9'4"
LIVING/DINING AREA	4.60m × 4.05m	15'1" × 13'4"
KITCHEN	3.05m × 2.20m	10'0" × 7'3"

## 21-**SO**-06-02 &

TOTAL AREA	71.9 sq. m.	773 sq. ft.
BEDROOM 2	3.20m × 2.60m	10'6" × 8'6"
BEDROOM 1	4.53m × 3.00m	14'10" × 9'10
LIVING AREA	4.15m × 3.30m	13'7" × 10'10
KITCHEN/DINING AREA	6.30m × 4.15m	20'8" × 13'7

#### **21-S0-**06-05

TOTAL AREA	65.3 sq. m.	702 sq. ft.
BEDROOM 2	3.80m × 2.45m	16'9" × 8'4"
BEDROOM 1	4.90m × 2.85m	16'9" × 9'4"
LIVING/DINING AREA	5.20m × 3.25m	17'0" × 10'7"
KITCHEN	3.54m × 1.95m	11'7" × 6'4"

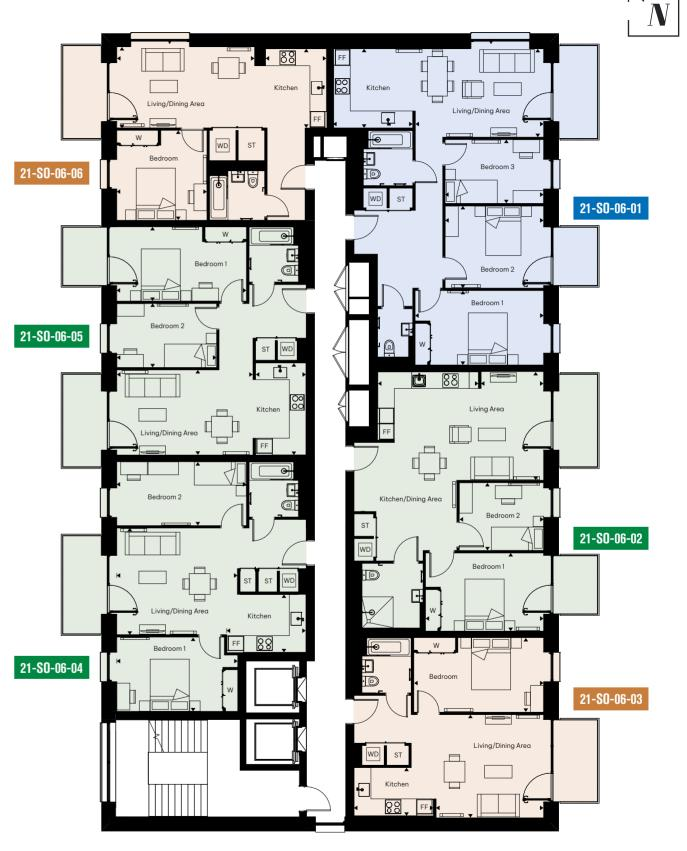
#### 3 bedrooms

#### **21-S0-**06-01

TOTAL AREA	89.3 sq. m.	961 sq. ft.
BEDROOM 3	3.75m × 2.45m	12'3" × 8'0"
BEDROOM 2	3.75m × 3.15m	12'3" × 10'4"
BEDROOM 1	4.90m × 2.85m	16'0" × 9'4"
LIVING/DINING AREA	4.90m × 3.35m	16'1" × 11'10"
KITCHEN	3.05m × 3.00m	10'0" × 9'10"

The floorplans provided are intended to only give a general indication of the proposed floor layout and are not drawn to scale. Measurements are given to the widest point, are approximate and are given as a guide only. Unless specifically incorporated in writing into the sales contract the specification is not intended to form part of any contract or warranty.





KEY:

## **SEVENTH FLOOR**

#### Jarman Building

#### 1 bedroom

#### 21-S0-07-03

TOTAL AREA	51.2 sg. m.	551 sq. ft.
BEDROOM	4.95m × 2.85m	16'3" × 9'4"
LIVING/DINING AREA	4.10m × 3.95m	13'5" × 13'0"
KITCHEN	3.05m × 1.85m	10'0" × 6'1"

#### **21-S0-**07-06

TOTAL AREA	51.9 sq. m.	559 sq. ft.
BEDROOM	3.45m × 3.40m	11'3" × 11'2"
LIVING/DINING AREA	5.25m × 3.10m	17'3" × 10'2"
KITCHEN	3.00m × 2.35m	9'10" × 7'8"

#### 2 bedrooms

#### 21-SO-07-04

TOTAL AREA	65 sq. m.	699 sq. ft.
BEDROOM 2	4.90m × 2.45m	12'5" × 8'0"
BEDROOM 1	4.60m × 2.85m	15'1" × 9'4"
LIVING/DINING AREA	4.60m × 4.05m	15'1" × 13'4'
KITCHEN	3.05m × 2.20m	10'0" × 7'3"

#### 21-SO-07-02 &

TOTAL AREA	71.9 sq. m.	773 sq. ft.
BEDROOM 2	3.20m × 2.60m	10'6" × 8'6"
BEDROOM 1	4.53m × 3.00m	14'10" × 9'10
LIVING AREA	4.15m × 3.30m	13'7" × 10'10'
KITCHEN/DINING AREA	4 6.30m × 4.15m	20'8" × 13'7'

#### **21-S0-**07-05

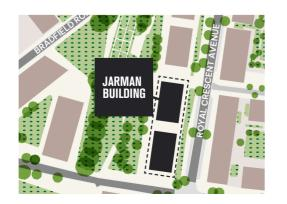
TOTAL AREA	65.3 sq. m.	702 sq. ft.
BEDROOM 2	3.80m × 2.45m	16'9" × 8'4"
BEDROOM 1	4.90m × 2.85m	16'9" × 9'4"
LIVING/DINING AREA	5.20m × 3.25m	17'0" × 10'7"
KITCHEN	3.54m × 1.95m	11'7" × 6'4"

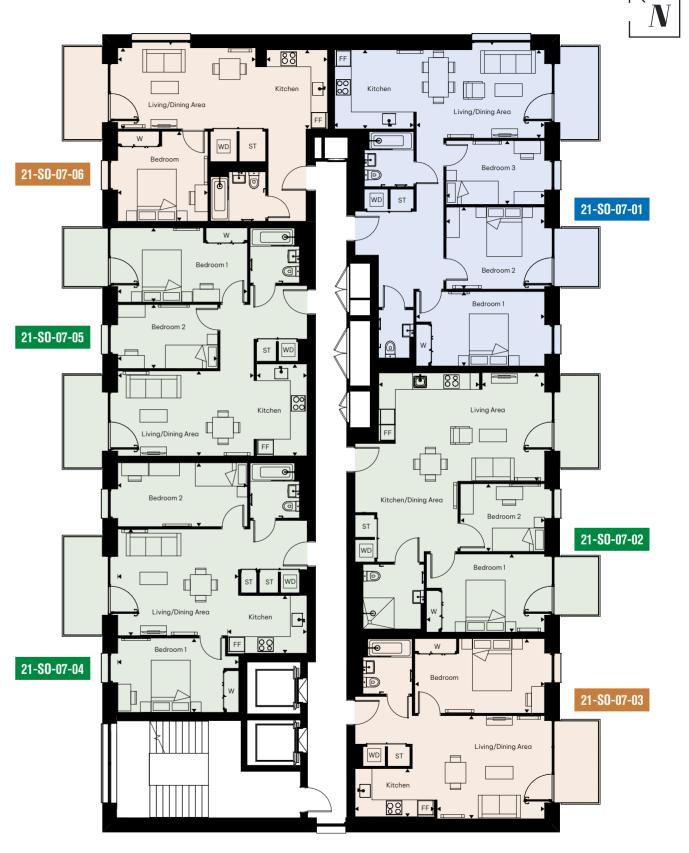
#### 3 bedrooms

#### 21-S0-07-01

TOTAL AREA	89.3 sq. m.	961 sq. ft.
BEDROOM 3	3.75m × 2.45m	12'3" × 8'0"
BEDROOM 2	3.75m × 3.15m	12'3" × 10'4"
BEDROOM 1	4.90m × 2.85m	16'0" × 9'4"
LIVING/DINING AREA	4.90m × 3.35m	16'1" × 11'10"
KITCHEN	3.05m × 3.00m	10'0" × 9'10"

The floorplans provided are intended to only give a general indication of the proposed floor layout and are not drawn to scale. Measurements are given to the widest point, are approximate and are given as a guide only. Unless specifically incorporated in writing into the sales contract the specification is not intended to form part of any contract or warranty.





KEY:

ST - STORE W- WARDROBE WD - WASHER DRYER FF- FRIDGE FREEZER &- WHEELCHAIR ADAPTABLE

37

## **EIGHTH FLOOR**

#### Jarman Building

#### 1 bedroom

#### 21-S0-08-03

TOTAL AREA	51.2 sq. m.	551 sq. ft.
BEDROOM	4.95m × 2.85m	16'3" × 9'4"
LIVING/DINING AREA	4.10m × 3.95m	13'5" × 13'0
KITCHEN	3.05m × 1.85m	10'0" × 6'1"

#### 21-S0-08-06

TOTAL AREA	51.9 sq. m.	559 sq. ft.
BEDROOM	3.45m × 3.40m	11'3" × 11'2"
LIVING/DINING AREA	5.25m × 3.10m	17'3" × 10'2"
KITCHEN	3.00m × 2.35m	9'10" × 7'8"

#### 2 bedrooms

#### 21-\$0-08-04

TOTAL AREA	65 sq. m.	699 sq. ft
BEDROOM 2	4.90m × 2.45m	12'5" × 8'0'
BEDROOM 1	4.60m × 2.85m	15'1" × 9'4"
LIVING/DINING AREA	4.60m × 4.05m	15'1" × 13'4
KITCHEN	3.05m × 2.20m	10'0" × 7'3'

#### 21-S0-08-05

TOTAL AREA	65.3 sq. m.	702 sq. ft.
BEDROOM 2	3.80m × 2.45m	16'9" × 8'4"
BEDROOM 1	4.90m × 2.85m	16'9" × 9'4"
LIVING/DINING AREA	5.20m × 3.25m	17'0" × 10'7"
KITCHEN	3.54m × 1.95m	11'7" × 6'4"

#### 21-SO-08-02 **&**

TOTAL AREA	71.9 sq. m.	773 sq. ft.
BEDROOM 2	3.20m × 2.60m	10'6" × 8'6"
BEDROOM 1	4.53m × 3.00m	14'10" × 9'10
LIVING AREA	4.15m × 3.30m	13'7" × 10'10'
KITCHEN/DINING AF	REA 6.30m × 4.15m	20'8" × 13'7'

TOTAL AREA	71.9 sq. m.	773 sq. ft.
BEDROOM 2	3.20m × 2.60m	10'6" × 8'6"
BEDROOM 1	4.53m × 3.00m	14'10" × 9'10"
LIVING AREA	4.15m × 3.30m	13'7" × 10'10"
KITOTIETT, BITTITO 7 III	271 0.00111 1.10111	200 101

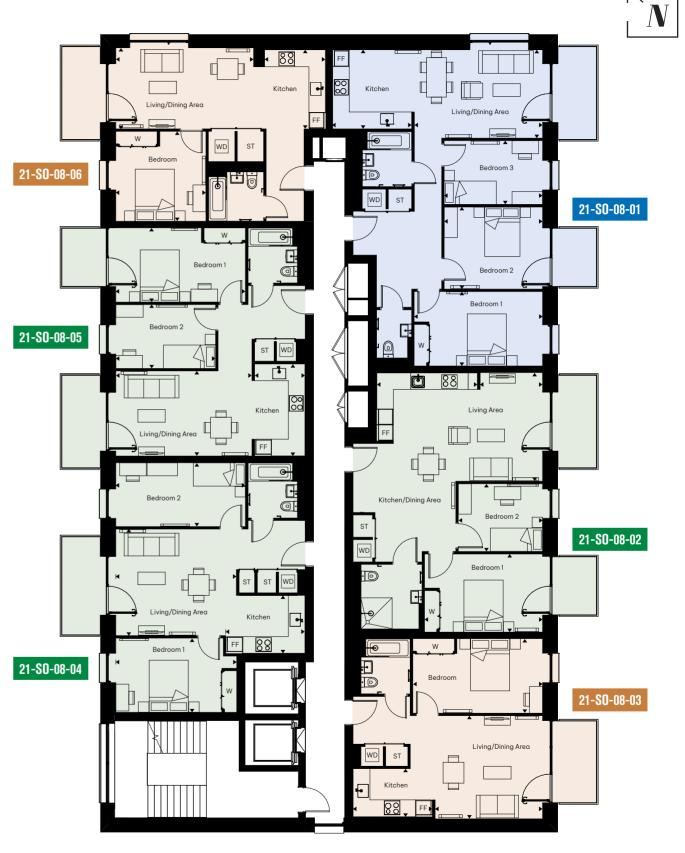
#### 3 bedrooms

#### **21-S0-**08-01

KITCHEN	3.05m × 3.00m	10'0" × 9'10"
LIVING/DINING AREA	4.90m × 3.35m	16'1" × 11'10"
BEDROOM 1	4.90m × 2.85m	16'0" × 9'4"
BEDROOM 2	3.75m × 3.15m	12'3" × 10'4"
BEDROOM 3	3.75m × 2.45m	12'3" × 8'0"
TOTAL AREA	89.3 sq. m.	961 sq. ft.

The floorplans provided are intended to only give a general indication of the proposed floor layout and are not drawn to scale. Measurements are given to the widest point, are approximate and are given as a guide only. Unless specifically incorporated in writing into the sales contract the specification is not intended to form part of any contract or warranty.





KEY:

## **NINTH FLOOR**

#### Jarman Building

#### 1 bedroom

#### **21-S0-**09-03

TOTAL AREA	51 2 og m	551 og ft
BEDROOM	4.95m × 2.85m	16'3" × 9'4"
LIVING/DINING AREA	4.10m × 3.95m	13'5" × 13'0"
KITCHEN	3.05m × 1.85m	10'0" × 6'1"

#### 21-S0-09-06

TOTAL AREA	51.9 sq. m.	559 sq. ft.
BEDROOM	3.45m × 3.40m	11'3" × 11'2"
LIVING/DINING AREA	5.25m × 3.10m	17'3" × 10'2"
KITCHEN	3.00m × 2.35m	9'10" × 7'8"

#### 2 bedrooms

#### **21-S0-**09-04

TOTAL AREA	65 sq. m.	699 sq. ft.
BEDROOM 2	4.90m × 2.45m	12'5" × 8'0"
BEDROOM 1	4.60m × 2.85m	15'1" × 9'4"
LIVING/DINING AREA	4.60m × 4.05m	15'1" × 13'4'
KITCHEN	3.05m × 2.20m	10'0" × 7'3"

#### 21-SO-09-05

ΤΟΤΔΙ ΔΡΕΔ	65.3 sg. m.	702 sg. ft.
BEDROOM 2	3.80m × 2.45m	16'9" × 8'4"
BEDROOM 1	4.90m × 2.85m	16'9" × 9'4"
LIVING/DINING AREA	5.20m × 3.25m	17'0" × 10'7"
KITCHEN	3.54m × 1.95m	11'7" × 6'4"

#### 21-SO-09-02 &

TOTAL AREA	71.9 sq. m.	773 sq. ft.
BEDROOM 2	3.20m × 2.60m	10'6" × 8'6"
BEDROOM 1	4.53m × 3.00m	14'10" × 9'10
LIVING AREA	4.15m × 3.30m	13'7" × 10'10'
KITCHEN/DINING AREA	6.30m × 4.15m	20'8" × 13'7"

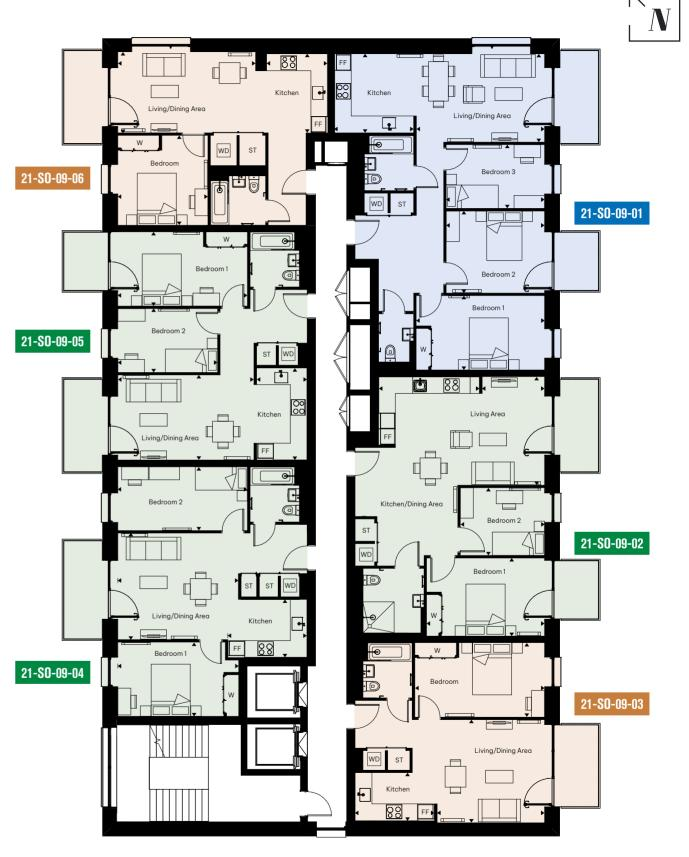
#### 3 bedrooms

#### **21-S0-**09-01

KITCHEN		3.05m × 3.00m	10'0" × 9'10"
LIVING/DINING ARE	A	4.90m × 3.35m	16'1" × 11'10"
BEDROOM 1		4.90m × 2.85m	16'0" × 9'4"
BEDROOM 2		3.75m × 3.15m	12'3" × 10'4"
BEDROOM 3		3.75m × 2.45m	12'3" × 8'0"
TOTAL AREA		89.3 sq. m.	961 sq. ft.

The floorplans provided are intended to only give a general indication of the proposed floor layout and are not drawn to scale. Measurements are given to the widest point, are approximate and are given as a guide only. Unless specifically incorporated in writing into the sales contract the specification is not intended to form part of any contract or warranty.





KEY:

## **TENTH FLOOR**

#### Jarman Building

#### 1 bedroom

#### 21-S0-10-03

TOTAL AREA	51.2 sa m	551 sa ft
BEDROOM	4.95m × 2.85m	16'3" × 9'4"
LIVING/DINING AREA	4.10m × 3.95m	13'5" × 13'0"
KITCHEN	3.05m × 1.85m	10'0" × 6'1"

#### **21-S0-10-06**

TOTAL AREA	51.9 sq. m.	559 sq. ft.
BEDROOM	3.45m × 3.40m	11'3" × 11'2"
LIVING/DINING AREA	5.25m × 3.10m	17'3" × 10'2"
KITCHEN	3.00m × 2.35m	9'10" × 7'8"

#### 2 bedrooms

#### **21-S0-10-04**

TOTAL AREA	65 sq. m.	699 sq. ft.
BEDROOM 2	4.90m × 2.45m	12'5" × 8'0"
BEDROOM 1	4.60m × 2.85m	15'1" × 9'4"
LIVING/DINING AREA	4.60m × 4.05m	15'1" × 13'4
KITCHEN	3.05m × 2.20m	10'0" × 7'3"

#### 21-S0-10-05

ΤΟΤΔΙ ΔRFΔ	65.3 sg. m.	702 sq. ft.
BEDROOM 2	3.80m × 2.45m	16'9" × 8'4"
BEDROOM 1	4.90m × 2.85m	16'9" × 9'4"
LIVING/DINING AREA	5.20m × 3.25m	17'0" × 10'7"
KITCHEN	3.54m × 1.95m	11'7" × 6'4"

#### 21-SO-10-02 **&**

TOTAL AREA	71 9 sa m	773 sa ft
BEDROOM 2	3.20m × 2.60m	10'6" × 8'6"
BEDROOM 1	4.53m × 3.00m	14'10" × 9'10'
LIVING AREA	4.15m × 3.30m	13'7" × 10'10"
KITCHEN/DINING AREA	6.30m × 4.15m	20'8" × 13'7"

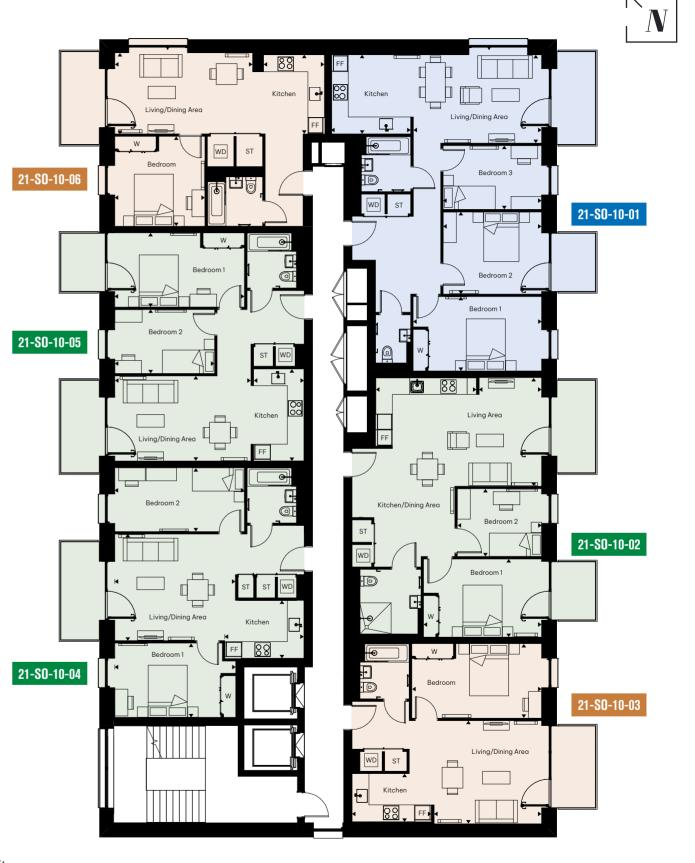
#### 3 bedrooms

#### **21-S0-10-01**


KITCHEN	3.05m × 3.00m	10'0" × 9'10"
LIVING/DINING AREA	4.90m × 3.35m	16'1" × 11'10"
BEDROOM 1	4.90m × 2.85m	16'0" × 9'4"
BEDROOM 2	3.75m × 3.15m	12'3" × 10'4"
BEDROOM 3	3.75m × 2.45m	12'3" × 8'0"
TOTAL AREA	89.3 sq. m.	961 sq. ft.

The floorplans provided are intended to only give a general indication of the proposed floor layout and are not drawn to scale. Measurements are given to the widest point, are approximate and are given as a guide only. Unless specifically incorporated in writing into the sales contract the specification is not intended to form part of any contract or warranty.





KEY:



## MILL BUILDING

1, 2 & 3 bedroom apartments



## **GROUND FLOOR**

Mill Building

#### 1 bedroom

#### 22-S0-00-04

 KITCHEN
 4.00m × 3.05m
 13'1" × 10'0"

 LIVING/DINING AREA
 5.60m × 4.10m
 18'4" × 13'5"

 BEDROOM
 4.60m × 2.85m
 15'1" × 9'4"

 TOTAL AREA
 57.7 sq. m.
 621 sq. ft.

#### 22-\$0-00-02

 KITCHEN
 3.70m × 1.70m
 12'2" × 5'7"

 LIVING/DINING AREA
 5.50m × 5.25m
 18'0" × 17'2"

 BEDROOM
 4.15m × 3.35m
 13'7" × 10'11"

 TOTAL AREA
 58.6 sq. m.
 630 sq. ft.

#### 2 bedrooms

#### 22-SO-00-01

 KITCHEN
  $3.05 \text{m} \times 1.95 \text{m}$   $10'0" \times 6'4"$  

 LIVING/DINING AREA
  $4.95 \text{m} \times 3.45 \text{m}$   $16'2" \times 11'3"$  

 BEDROOM 1
  $5.05 \text{m} \times 2.75 \text{m}$   $16'6" \times 9'0"$  

 BEDROOM 2
  $5.25 \text{m} \times 2.45 \text{m}$   $17'2" \times 8'0"$  

 TOTAL AREA
 66 sq. m. 710 sq. ft. 

#### 22-SO-00-03

 KITCHEN
 3.20m × 2.20m
 10'5" × 7'2"

 LIVING/DINING AREA
 4.90m × 3.70m
 16'0" × 12'1"

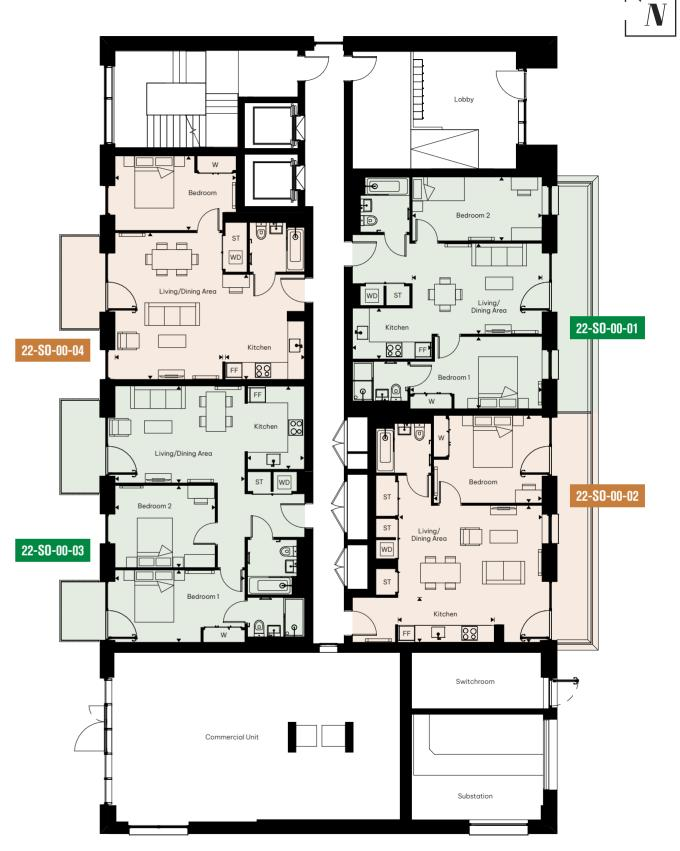
 BEDROOM 1
 4.95m × 2.75m
 16'2" × 9'0"

 BEDROOM 2
 3.80m × 3.15m
 12'5" × 10'4"

 TOTAL AREA
 73.4 sq. m.
 790 sq. ft.



The floorplans provided are intended to only give a general indication of the proposed floor layout and are not drawn to scale. Measurements are given to the widest point, are approximate and are given as a guide only. Unless specifically incorporated in writing into the sales contract the specification is not intended to form part of any contract or warranty.



KEY:

## FIRST FLOOR

#### Mill Building

#### 1 bedroom

#### **22-S0-**01-01

TOTAL AREA	51.2 sq. m.	551 sq. ft.
BEDROOM	5.05m × 2.85m	16'7" × 9'4"
LIVING/DINING AREA	4.10m × 3.95m	13'5" × 12'0"
KITCHEN	3.05m × 1.90m	10'0" × 6'3"

#### 22-S0-01-06

TOTAL AREA	57.7 sa m	621 sq. ft
BEDROOM	4.60m × 2.85m	15'1" × 9'4"
LIVING/DINING AREA	5.60m × 4.10m	18'4" × 13'5
KITCHEN	4.00m × 3.05m	13'1" × 10'0'

#### 22-\$0-01-05

TOTAL AREA	51.5 sq. m.	554 sq. ft
BEDROOM	4.95m × 2.85m	16'2" × 9'4'
LIVING/DINING AREA	4.10m × 4.00m	13'5" × 13'1'
KITCHEN	3.05m × 1.95m	10'0" × 6'4'

#### 2 bedrooms

#### 22-SO-01-04

TOTAL AREA	71.0 sq. m.	764 sq. ft.
BEDROOM 2	3.75m × 3.10m	12'4" × 10'2"
BEDROOM 1	5.05m × 2.85m	16'7" × 9'4"
LIVING/DINING AREA	4.90m × 3.27m	16'1" × 10'9"
KITCHEN	3.05m × 2.45m	10'5" × 8'0"

#### **22-S0-**01-02

TOTAL AREA	71.3 sq. m.	767 sq. ft.
BEDROOM 2	5.05m × 3.00m	16'6" × 9'10"
BEDROOM 1	3.85m × 2.85m	12'8" × 9'4"
LIVING/DINING AREA	4.30m × 3.90m	14'1" × 12'9"
KITCHEN	3.90m × 1.95m	12'9" × 6'5"

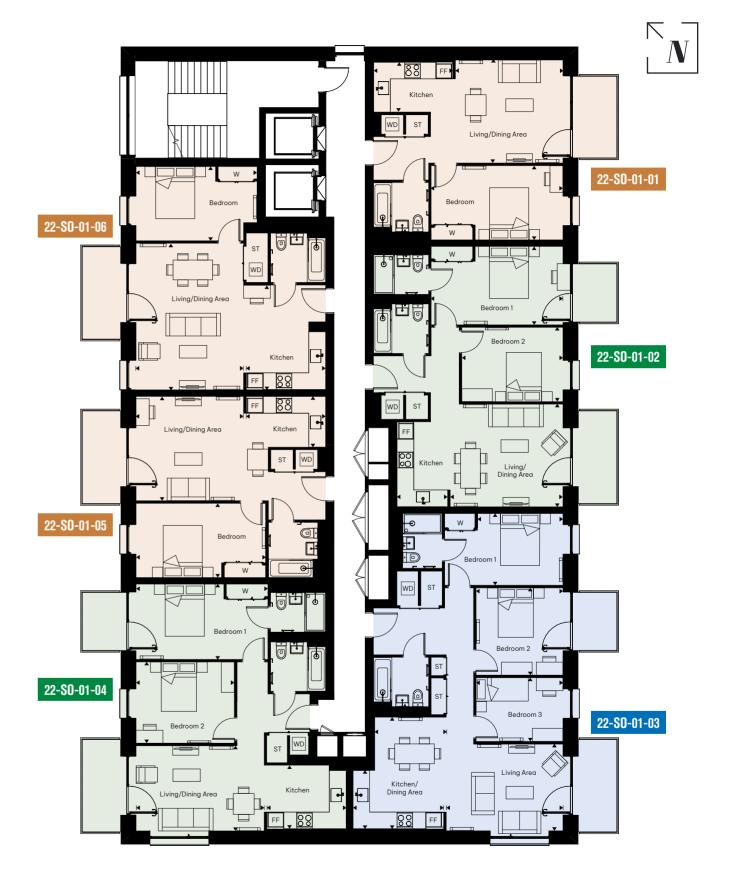
#### 3 bedrooms

#### **22-S0-**01-03

TOTAL AREA	89.5 sq. m.	963 sq. ft.
BEDROOM 3	3.30m × 2.45m	10'10" × 8'0"
BEDROOM 2	3.35m × 3.30m	10'11" × 10'10"
BEDROOM 1	4.50m × 2.75m	14'9" × 9'0"
LIVING AREA	4.50m × 3.30m	14'9" × 10'10"
DINING AREA	4.25m × 2.75m	13'11" × 9'0"
KITCHEN	3.45m × 2.25m	11'4" × 7'5"

The floorplans provided are intended to only give a general indication of the proposed floor layout and are not drawn to scale. Measurements are given to the widest point, are approximate and are given as a guide only. Unless specifically incorporated in writing into the sales contract the specification is not intended to form part of any contract or warranty.





KEY:

## **SECOND FLOOR**

#### Mill Building

#### 1 bedroom

#### **22-S0-**02-01

TOTAL AREA	51.2 sq. m.	551 sq. ft.
BEDROOM	5.05m × 2.85m	16'7" × 9'4"
LIVING/DINING AREA	4.10m × 3.95m	13'5" × 12'0"
KITCHEN	3.05m × 1.90m	10'0" × 6'3"

#### 22-SO-02-06

TOTAL AREA	57.7 cg m	621 cg ft
BEDROOM	4.60m × 2.85m	15'1" × 9'4"
LIVING/DINING AREA	5.60m × 4.10m	18'4" × 13'5
KITCHEN	4.00m × 3.05m	13'1" × 10'0

#### 22-\$0-02-05

TOTAL AREA	51.5 sq. m.	554 sq. ft
BEDROOM	4.95m × 2.85m	16'2" × 9'4'
LIVING/DINING AREA	4.10m × 4.00m	13'5" × 13'1'
KITCHEN	3.05m × 1.95m	10'0" × 6'4'

#### 2 bedrooms

#### 22-SO-02-04

TOTAL AREA	71 sq. m.	764 sq. ft.
BEDROOM 2	3.75m × 3.10m	12'4" × 10'2"
BEDROOM 1	5.05m × 2.85m	16'7" × 9'4"
LIVING/DINING AREA	4.90m × 3.27m	16'1" × 10'9"
KITCHEN	3.05m × 2.45m	10'5" × 8'0"

#### 22-\$0-02-02

TOTAL AREA	71.3 sq. m.	767 sq. ft.
BEDROOM 2	5.05m × 3.00m	16'6" × 9'10"
BEDROOM 1	3.85m × 2.85m	12'8" × 9'4"
LIVING/DINING AREA	4.30m × 3.90m	14'1" × 12'9"
KITCHEN	3.90m × 1.95m	12'9" × 6'5"

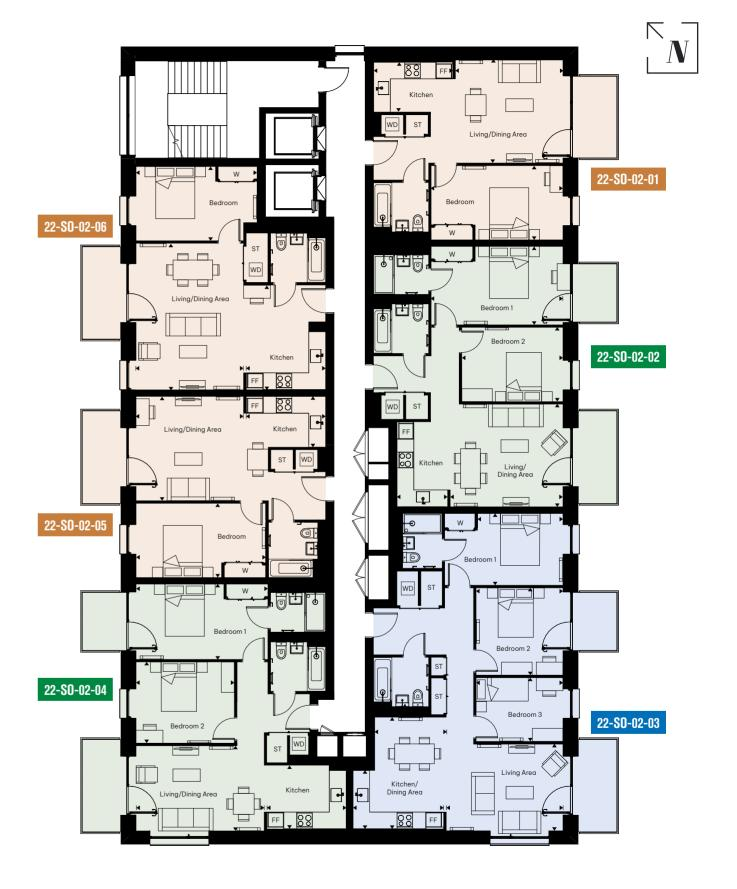
#### 3 bedrooms

#### 22-\$0-02-03

TOTAL AREA	89.5 sq. m.	963 sq. ft.
BEDROOM 3	3.30m × 2.45m	10'10" × 8'0"
BEDROOM 2	3.35m × 3.30m	10'11" × 10'10"
BEDROOM 1	4.50m × 2.75m	14'9" × 9'0"
LIVING AREA	4.50m × 3.30m	14'9" × 10'10"
DINING AREA	4.25m × 2.75m	13'11" × 9'0"
KITCHEN	3.45m × 2.25m	11'4" × 7'5"

The floorplans provided are intended to only give a general indication of the proposed floor layout and are not drawn to scale. Measurements are given to the widest point, are approximate and are given as a guide only. Unless specifically incorporated in writing into the sales contract the specification is not intended to form part of any contract or warranty.





KEY:

## THIRD FLOOR

#### Mill Building

#### 1 bedroom

#### 22-\$0-03-01

TOTAL AREA	51.2 sq. m.	551 sq. ft.
BEDROOM	5.05m × 2.85m	16'7" × 9'4"
LIVING/DINING AREA	4.10m × 3.95m	13'5" × 12'0"
KITCHEN	3.05m × 1.90m	10'0" × 6'3"

#### **22-S0-**03-06

TOTAL ADEA	577ca m	621 cg ft
BEDROOM	4.60m × 2.85m	15'1" × 9'4'
LIVING/DINING AREA	5.60m × 4.10m	18'4" × 13'
KITCHEN	4.00m × 3.05m	13'1" × 10'0

#### 22-\$0-03-05

TOTAL AREA	51.5 sq. m.	554 sq. ft
BEDROOM	4.95m × 2.85m	16'2" × 9'4
LIVING/DINING AREA	4.10m × 4.00m	13'5" × 13'1
KITCHEN	3.05m × 1.95m	10'0" × 6'4

#### 2 bedrooms

#### 22-SO-03-04

TOTAL AREA	71 og m	76.4 og #
BEDROOM 2	3.75m × 3.10m	12'4" × 10'2
BEDROOM 1	5.05m × 2.85m	16'7" × 9'4"
LIVING/DINING AREA	4.90m × 3.27m	16'1" × 10'9'
KITCHEN	3.05m × 2.45m	10'5" × 8'0"

#### 22-SO-03-02

TOTAL AREA	71.3 sg. m.	767 sq. ft.
BEDROOM 2	5.05m × 3.00m	16'6" × 9'10"
BEDROOM 1	3.85m × 2.85m	12'8" × 9'4"
LIVING/DINING AREA	4.30m × 3.90m	14'1" × 12'9"
KITCHEN	3.90m × 1.95m	12'9" × 6'5"

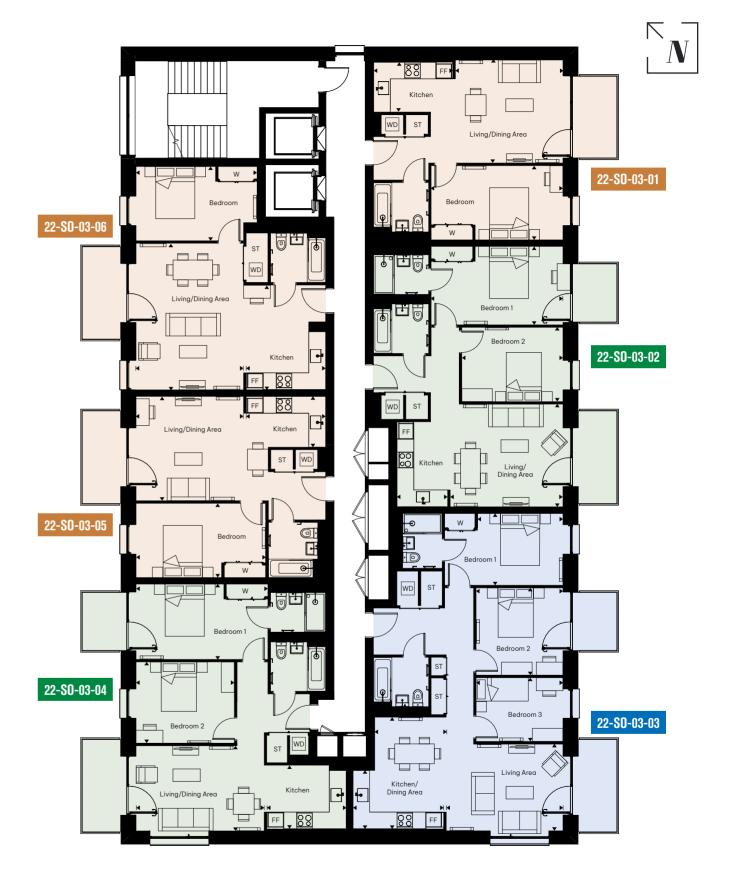
#### 3 bedrooms

#### **22-S0-**03-03

TOTAL AREA	89.5 sq. m.	963 sq. ft.
BEDROOM 3	3.30m × 2.45m	10'10" × 8'0"
BEDROOM 2	3.35m × 3.30m	10'11" × 10'10"
BEDROOM 1	4.50m × 2.75m	14'9" × 9'0"
LIVING AREA	4.50m × 3.30m	14'9" × 10'10"
DINING AREA	4.25m × 2.75m	13'11" × 9'0"
KITCHEN	3.45m × 2.25m	11'4" × 7'5"

The floorplans provided are intended to only give a general indication of the proposed floor layout and are not drawn to scale. Measurements are given to the widest point, are approximate and are given as a guide only. Unless specifically incorporated in writing into the sales contract the specification is not intended to form part of any contract or warranty.





KEY:



## About us

With us, people come first. That's been the Legal & General way for almost 200 years.

Legal & General was founded in 1836 by six lawyers in a coffee shop on London's Chancery Lane. Nearly two centuries later, we are investing in new homes for all ages, social groups and home ownership structures.

#### Why we do what we do.

The shortage of housing in the UK and the high deposits required to buy a property outright mean that home ownership is out of reach for many people. Our mission is to improve everybody's chances to become a homeowner. Whether it's a first-time buyer, young couple or growing family, we believe that everyone deserves a safe and secure space to call their own. To achieve that goal, we work with local authorities, housing associations and developers across the country. For us it's not just about houses. It's about creating sustainable new communities and making a real difference to the quality of affordable homes for people in the UK.

## FIND US

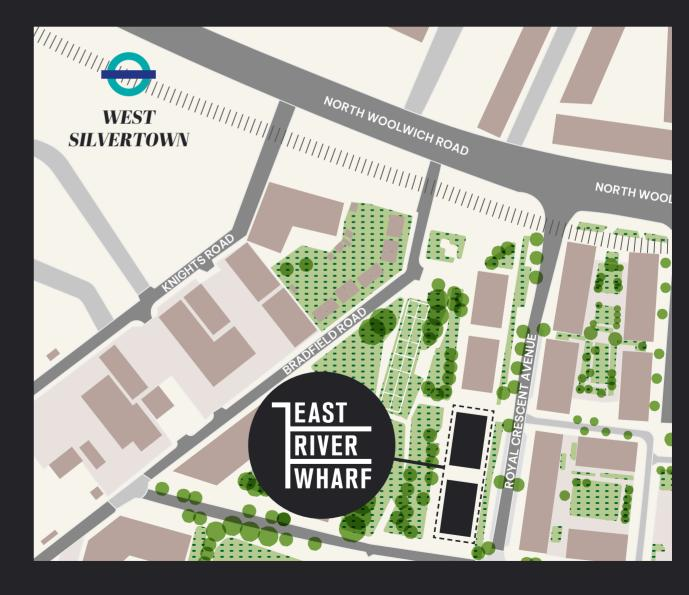
what3words

larger.filed.forces

## From West Silvertown DLR Station:

Head east along North Woolwich Road and continue straight ahead, before turning right onto Royal Crest Avenue. If you're walking down Royal Crest Ave, East River Wharf is on your right.

Please note that parking is not available at East River Wharf.





ROYAL CREST AVENUE NEWHAM EAST LONDON E16 2AX

east-river-wharf.co.uk 020 3993 0202

what3words larger.filed.forces

