

A range of 1 and 2 bed apartments and homes in Innsworth.

Bromford.



Are you dreaming of owning your own home but think you can't afford it?

Think again – shared ownership can make that dream a reality.

Shared ownership is a scheme that allows you to buy a share of your property, usually between 25% and 75%, and pay subsidised rent on the rest.

It's a great way to get on the property ladder and often proves to be more affordable than renting.

There are certain criteria that you need to match to be eligible for shared ownership so to get all the details please go to bromford.co.uk/buyahome

to find out more.

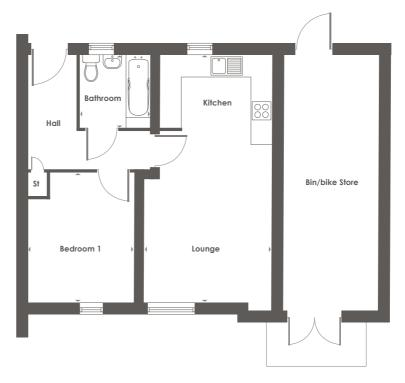




The Brambles and The Holly 1 and 2 bedroom aparlments



- Fitted kitchen with built in oven,
 hob & extractor hood
- Two double bedrooms
- Family bathroom
- Full gas fired central heating
- Double glazing and high performance insulation throughout
- Allocated parking spaces
- 10 year New Home warranty



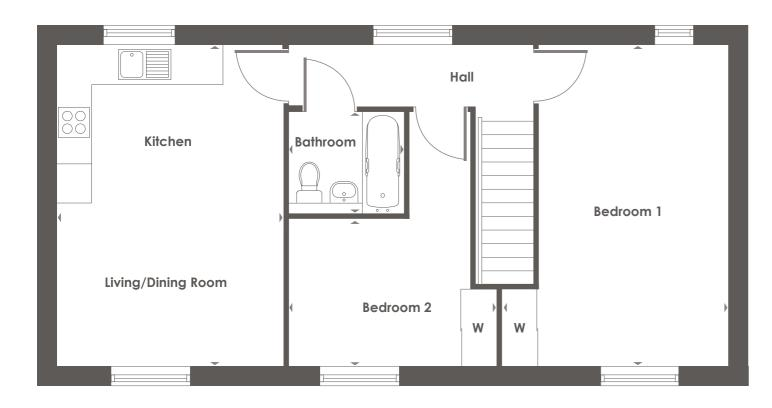


Apartment A Apartment B Apartment C Apartment D

Apartment A Apartment C FT FT : Lounge/Kitchen 5.50m x 5.74m 18'0" x 18'10" Lounge/Kitchen 3.59m x 6.76m 11'9" x 22'2" Bedroom 1 4.22m x 2.90m 2.89m x 3.55m 9'6" x 11'8" Bedroom 1 16'0" x 9'6" 1.90m x 2.15m 6'2" x 7'0" 1.93m x 2.00m 6'4" x 6'6" Bathroom Bathroom Bromford. **Apartment B Apartment D** FT FT Lounge/Kitchen 6.99m x 3.27m 22'11" x 10'9" Lounge/Kitchen 3.63m x 6.99m 11'11" x 22'11" www.bromford.co.uk/buyahome Bedroom 1 3.55m x 3.31m 11'8" x 10'10" Bedroom 1 2.89m x 3.55m 9'6" x 11'8" sales@bromford.co.uk **Bathroom** 2.00m x 1.93m 6'6" x 6'4" **Bedroom 2** 2.74m x 3.55m 9'0" x 11'8" T 0800 0852 499 2.51m x 2.00m **Bathroom** 8'3" x 6'6"







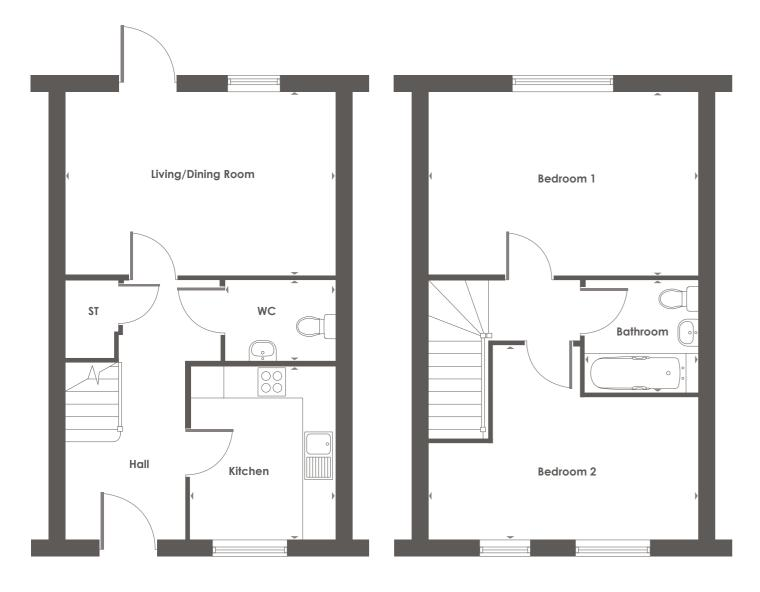
First Floor

- Fitted kitchen with built in oven, hob & extractor hood
- Two double bedrooms
- Family bathroom
- Full gas fired central heating
- Double glazing and high performance insulation throughout
- Allocated parking spaces
- Turfed rear garden
- 10 year New Home warranty





The Hawthorn 2 bedroom house



Ground Floor First Floor

- Fitted kitchen with built in oven, hob & extractor hood
- Downstairs cloakroom
- Two double bedrooms
- Family bathroom
- Full gas fired central heating
- Double glazing and high performance insulation throughout
- Allocated parking spaces
- Turfed rear garden
- 10 year New Home warranty



Whittle Gardens



- The Brambles and The Holly 1 and 2 bedroom apartments
- The Laurel 2 bedroom house
- The Hawthorn 3 bedroom house
- Bromford. affordable rent
- Taylor Wimpey



Bromford.

Artist's impression drawn from architect's plans to show the relative position of individual properties. NOT TO SCALE. This is a two dimensional drawing and will not show land contours and gradients, boundary treatments, landscaping or local authority street lighting. Please contact our sales team for more information.

You'll notice that on most of our property listings we say that a local connection to the area is needed.

This is because the homes for sale in these areas have been built specifically to help meet the needs of local people who can't afford to get on the housing ladder any other way.

The local area connection criteria varies between sites, but generally it's based on:

- Being a resident (or employed within) the area for a number of years (usually between 2-5)
- Family connections for example, parent, grandparent, child, grandchild or adult sibling – who have lived in the area for at least three years.

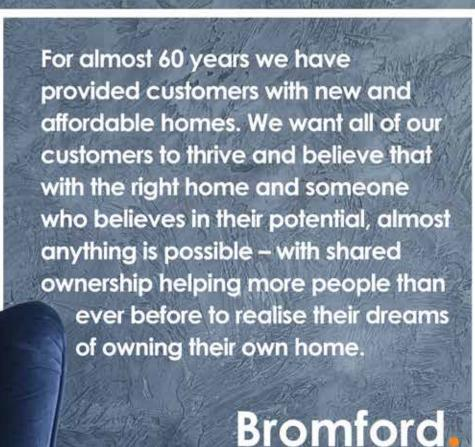
Priority will be given to applicants who have a connection to Tewksbury, Gloucestershire or Cheltenham in that order.

Next steps

- Check the local area connection
- Register with the Help to Buy agent for the area you're looking to buy in
- Get in touch and we'll talk you through the affordability assessment
- More information at bromford.co.uk/sharedownership







Want to contact us?

1 Exchange Court Brabourne Avenue Wolverhampton WV10 6AU 0800 0852 499
sales@bromford.co.uk
bromford.co.uk/buyahome





Bromford abides by the Consumer Protection from Unfair Trading Regulations 2008