

**WOODGATE CHICHESTER** 

PHASE 2

SPREAD YOUR WINGS







**WOODGATE CHICHESTER** 

# A BEAUTIFUL HOME IN A WONDERFUL LOCATION, AT AN AFFORDABLE PRICE

magine living in a beautiful new home in a small village, surrounded by fields yet within easy distance of the nearest major town.


Living at Wings Wood really does make the dream come true. Enjoy local country walks or wander into Woodgate village which boasts a small supermarket, a post office, Prince of Wales pub that does an excellent Sunday roast, a community centre, handy gym, football and all the peace and quiet you could ask for.

The new collection of 2 & 3 bedroom homes has been built with your contemporary lifestyle in mind. You'll have a streamlined kitchen with appliances tucked neatly away, an attractive bathroom with modern fittings, and well-proportioned bedrooms that provide generous storage space. The latest eco-features ensure energy bills are kept to the minimum. This really is a home for today.



Image from the show home at Wings Wood development





## SPREAD YOUR WINGS

# WITH THE SPACE TO STRETCH OUT AND ENJOY LIFE TO THE FULL

he open plan living areas of your new home are flooded with natural light and create a great sense of space. You'll have ample wall sockets for when you're working from home. And, with a primary school just down the road, this is the perfect place to start a family.

The village of Woodgate lies in a delightfully rural part of Britain that's famous for its market gardening. There are big skies and open fields to make your heart soar with a sense of freedom. You'll have the coast close by – Climping Beach is a local favourite – and areas of outstanding natural beauty within easy reach in all directions. West Sussex offers wonderful country walks down wooded tracks, across open fields and with great sea views that suddenly appear out of nowhere.

Then, when you fancy a spot of retail therapy or a big night out, you have some of Britain's most attractive towns waiting to be discovered.







CHOOSE THIS BEAUTIFUL AREA

West Sussex offers sailing, wind and kitesurfing, cricket, horse riding, fishing, golf and a whole range of other outdoor pursuits. You even have a leading racecourse and famous motor racing centre on hand.

Dyke is the longest dry valley in the UK.

There are wonderful beaches all along the coast and historic houses that whisk you back to the time of Jane Austen and Queen Elizabeth the first. Or head to a Wine tour at Nyetimber or Nutbourne and sample English sparking wine at its finest.

Travel west and you reach the New Forest or east and you could find yourself in Brighton. This is a part of the world that offers the freedom to spread your wings. Yet, with so much beautiful countryside so near, you don't need to go far to discover the perfect sunset.



## TANGMERE MILITARY AND AVIATION MUSEUM 4.2 MILES

On the site of a historic RAF fighter station, you'll now find one of the UK's leading aviation museums, with historic aircraft spanning both World Wars together with simulators, cockpits and interactive displays.



# < PRINCE OF WALES PUB 0.4 MILES</pre>

Your new local, this family friendly pub offers a large garden where you'll often find a bouncy castle. It does great food, excellent beer (including a regularly changing guest ale) and is the perfect place for a traditional game of bar billiards.



#### < ARUNDEL WETLANDS CENTRE 8.2 MILES

Diving sea ducks, Dalmatian pelicans and lapwing chicks are amongst the wildlife you can expect to discover living in the wide open spaces of the Wetlands Centre. Take a boat trip and glide across the water to see kingfishers and sand martins.



# < GOODWOOD HOUSE AND GROUNDS

6.3 MILES

From the festival of speed to the glorious race meeting, Goodwood hosts a range of world famous events. Yet it's worth a visit at any time of year to explore this elegant house and garden, home to the Dukes of Richmond for over 300 years.

## BOGNOR REGIS BEACH 3.4 MILES >

From the East Beach with its
Esplanade and amusement
arcades to the secluded beauty of
Dark Lane Beach, you're never far
from a great sea view. Whether you
fancy a carefree round of crazy
golf or a fascinating museum,
Bognor has it all.





#### < LITTLEHAMPTON SEASIDE TOWN 7.8 MILES

With its award winning beaches, a charming river and a large seafront green, Littlehampton is a delightful place to head on a summer's afternoon. There's a skate park, funfair, formal gardens and boat tours that take you around the harbour.

17




### CHICHESTER LIFE

AN ANCIENT CITY THAT'S AS POPULAR TODAY
AS IT WAS 2000 YEARS AGO

IT'S SAID THAT, IN ROMAN TIMES, THE LOCALS LOVED CHICHESTER FOR ITS SHOPS. NOTHING HAS CHANGED.



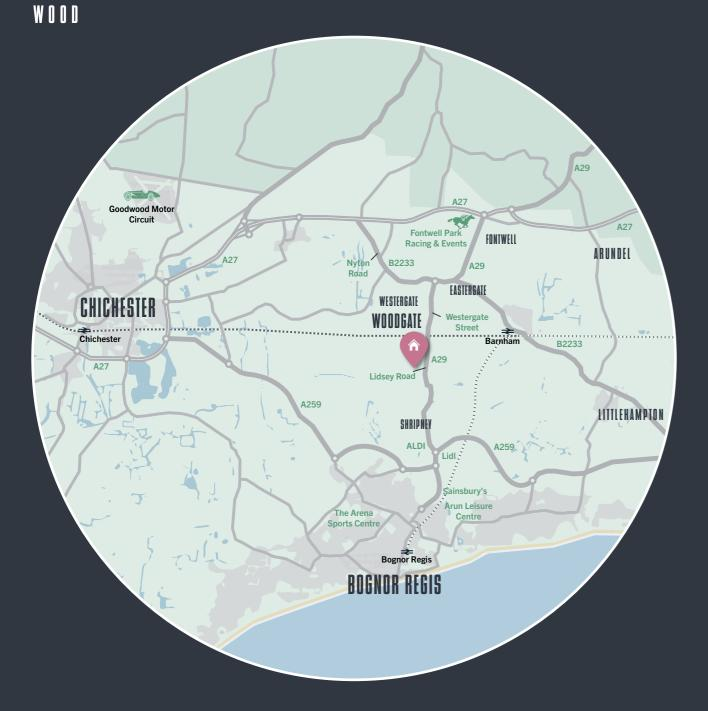


our nearest urban centre just happens to be one of the most attractive historic cities in the country. Chichester dates back over two thousand years and Fishbourne Palace is one of the best preserved Roman sites in the country. The cathedral itself dates back 600 years and the fine spire can be seen miles out to sea.

Yet Chichester is also very much a city for today. The Festival Theatre is one of the most famous live venues in Europe and the festival itself often sees world premieres of new productions before they reach London's West End. Love shopping? There's a fascinating choice of small independent stores – think fashion, food, art and books – together with an impressive mall on the edge of town.

You'll find cinema, ten pin bowling, a trampoline park and leisure centre. It's also great for pubs, bars, cafés and restaurants. Whether you want a romantic dinner overlooking the sea or a quick meal after a day on the beach, Chichester offers an inspiring choice.





#### BY TRAIN

Bognor Regis 6 mins

> Brighton 44 mins

Gatwick Airport 51 mins

Southampton 1 hour

London Victoria 1 hour 27 mins

#### BY CAR

Tangmere 4.5 miles

Goodwood 6.2 miles

Arundel 7.1 miles

Chichster 7.2 miles

Littlehampton 7.9 miles

#### SCHOOLS

Aldingbourne Primary School 0.7 miles

Ormiston Six Villages
Academy 1.5 miles

Eastergate C.E. Primary School 1.7 miles

St Philip Howard Catholic School 2.5 miles

Barnham Primary School 2.6 miles

#### SHOPS

Lidl Supermarket 1.4 miles

Central Convience Store 1.6 miles

Sainsbury's Supermarket 2.1 miles

Co-op Food - Barnham 2.7 miles

Chichester Gate Retail
Park 8.3 miles

# TRAVEL AND TRANSPORT

### SO MUCH TO EXPLORE MINUTES FROM YOUR FRONT DOOR

iving at Wings Wood you'll have local shops, a pub and school within walking distance and the towns of Chichester, Arundel, Bognor Regis and Littlehampton are all an easy drive away. In fact the nearby A27 provides a straightforward road link with towns right along the South Coast, from Southampton and Portsmouth in the west to Brighton and Eastbourne in the east.


The nearest rail station is Barnham, offering direct services to London Victoria in under 1½ hours, together with regular trains to Chichester, Havant, Southampton, Worthing, Hove and Brighton. There are also direct rail services to Gatwick Airport.

From Portsmouth you can take a ferry to the Isle of Wight, Channel Islands, France and Spain. You might be living in the middle of the countryside, but it's easy to spread your wings and reach wherever you want to go – home or abroad.

WHETHER YOU PREFER
THE GOLDEN SANDS OF
WEST WITTERING OR THE
QUIET SHINGLE OF CLIMPING,
THERE ARE SO MANY GREAT
BEACHES NEARBY.



#### $W \ O \ O \ D$



### SPECIFICATION

# BEAUTIFULLY DESIGNED AND GENEROUSLY PROPORTIONED CONTEMPORARY HOMES

#### KITCHEN

- Contemporary blue kitchen with soft close drawers and T- bar brushed stainless steel effect handles
- Laminate worktop and upstands
- Stainless steel sink with chrome mixer tap
- Zanussi 4 ring electric hob and glass splashback
- Zanussi electric fan oven
- · Zanussi integrated hood
- Lamona integrated washing machine
- Lamona integrated fridge/freezer
- Lamona integrated dishwasher

#### GLOAKROOM

 Contemporary white sanitaryware with pedestal basin and toilet

#### RATHROOM

- Contemporary white sanitaryware with pedestal basin, toilet and bath with glass shower screen
- Thermostatic bath/shower valve with bath spout and separate shower
- Monoblock chrome mixer tap to basin
- Wall tiling
- Chrome heated towel rail
- Polished edge mirror over basin

#### EN SUITE

- Contemporary white sanitaryware with pedestal basin and toilet
- Concealed Thermostatic shower valve with shower head
- Chrome mixer tap to basin
- Glass shower enclosure with low profile shower tray and chrome frame
- Wall tiling

#### FLOORING

- Apollo Plus carpet to hall, stairs & landing, living room and bedrooms
- White floor tiles to cloakroom, bathroom and ensuite

#### HEATING & ELECTRICAL

- Gas central heating combi boiler with radiators
- Recessed LED downlights to kitchen, cloakroom, bathroom and ensuite
- Pendant light fittings to all other rooms
- Stainless steel sockets with USB ports in the kitchen and white switches throughout
- Shaver socket to bathroom
- TV ariel to living room and all bedrooms
- Satellite TV with Sky Q facility\* and telephone points to living room
- Smoke and carbon monoxide alarm detectors

#### GENERA

- UPVC double glazed windows with white finish internally
- White painted entrance door with viewer and multi-point locking
- Internal walls and woodwork painted white
- White painted internal doors with brushed chrome lever on rose brassware
- Allocated parking to all homes, with EV charging points to selected
- Turf lawn to private front and rear gardens
- Cycle storage and sheds to garden
- 12 year NHBC build warranty

\*Subject to a separate subscription. Whilst every effort has been taken to ensure the accuracy of the above specification, it is for general guidance only and is subject to change. Southern Housing reserves the right to amend the specification as necessary and without notice.

Please speak to our sales advisor for more details.

Image from the show home at Wings Wood development

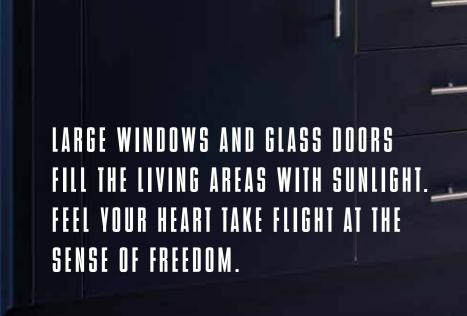




Image from the show home at Wings Wood developmen



Image from the show home at Wings Wood developme



 $W \ O \ O \ D$ 

# SITE Plan



#### KEY TO HOUSE TYPES

- THE REDWING 2 Bedroom House
- THE BLACKBIRD 2 Bedroom House
- THE MAGPIE 2 Bedroom House
- THE GREENFINGH 3 Bedroom House
- THE NIGHTINGALE 3 Bedroom House

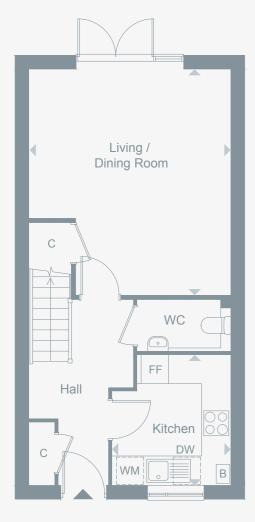
31

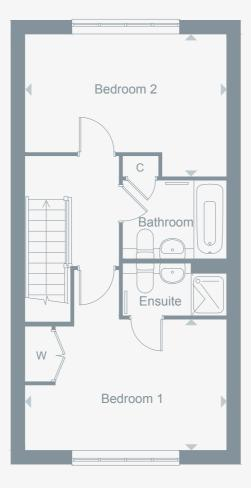
WOOD

#### TWO BEDROOM HOUSE

#### THE REDWING

PLOTS 29, 34, 55, 56, 65 & 70





**Ground Floor** 

First Floor

#### DIMENSIONS

Total Area 80.45 m<sup>2</sup> 866 ft<sup>2</sup>

2.85m x 2.59m 9' 4" x 8' 6"

Kitchen

Living / Dining Room

4.95m x 4.41m 16' 3" x 14' 5"

Bedroom 1

4.41m x 2.86m 14' 5" x 9' 4" Bedroom 2

4.41m x 3.11m 14' 5" x 10' 2"

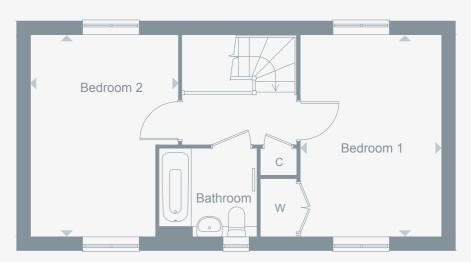
F/F Fridge/Freezer D/W Dishwasher **WM** Washing Machine **B** Boiler

W Wardrobe C Cupboard

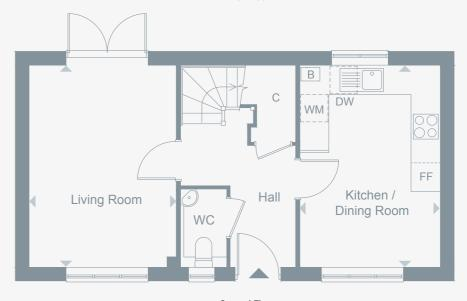
#### TWO BEDROOM HOUSE

#### THE BLACKBIRD

PLOTS 61 & 63



First Floor



**Ground Floor** 

#### DIMENSIONS

Total Area 80.45 m<sup>2</sup> 866 ft<sup>2</sup>

Kitchen / Dining Room

4.41m x 3.06m 14' 5" x 10' 0"

Living Room 4.41m x 3.21m 14' 5" x 10' 6" Bedroom 1

4.41m x 3.08m 14' 5" x 10' 1"

Bedroom 2 4.41m x 3.22m 14' 5" x 10' 7"

F/F Fridge/Freezer D/W Dishwasher **WM** Washing Machine **B** Boiler

W Wardrobe **C** Cupboard

#### WOOD

# TWO BEDROOM HOUSE THE MAGPIE PLOT 62





**Ground Floor** 

First Floor

#### DIMENSIONS

Total Area 79.90 m<sup>2</sup> 860 ft<sup>2</sup>

Kitchen

2.96m x 2.26m 9' 9" x 7' 5"

5.17m x 4.86m 17' 0" x 15' 11"

Living / Dining Room

Bedroom 1

4.86m x 3.11m 15' 11" x 10' 2" Bedroom 2

4.86 x 2.79m 15' 11" x 9' 2"

#### KFV

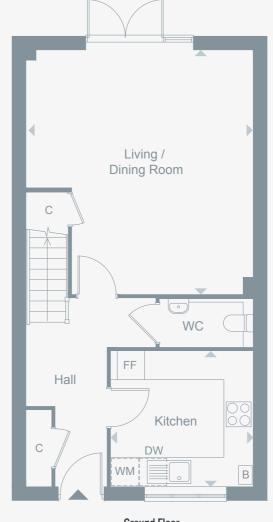
F/F Fridge/Freezer D/W Dishwasher WM Washing Machine B Boiler

W Wardrobe C Cupboard

#### THREE BEDROOM HOUSE

#### THE GREENFINGH

PLOTS 28, 30, 31, 32, 33, 40, 41, 64, 66, 67, 68, 69 & 71





Ground Floor

Total Area 95.13 m² 1024 ft²
Kitchen

DIMENSIONS

3.11m x 2.96m 10' 2" x 9' 9"
Living / Dining Room

5.36m x 4.97m 17' 7" x 16' 3"

#### Bedroom 1

3.97m x 2.95m 13' 0" x 9' 8" Bedroom 2 4.26m x 2.63m 14' 0" x 8' 8" Bedroom 3

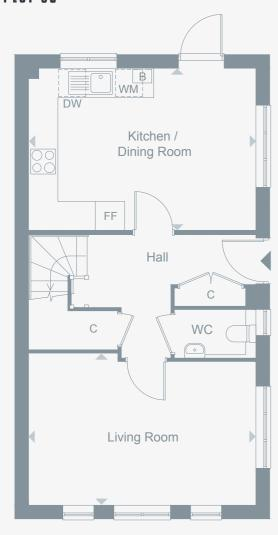
3.59m x 2.24m 11' 9" x 7' 4"

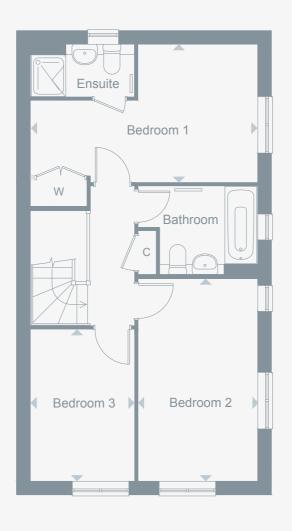
#### NE

F/F Fridge/Freezer D/W Dishwasher WM Washing Machine B Boiler W Wardrobe C Cupboard

#### THREE BEDROOM HOUSE THE NIGHTINGALE

PLOT 35





**Ground Floor** 

First Floor

#### DIMENSIONS

Total Area 95.13 m<sup>2</sup> / 1024 ft<sup>2</sup>

Kitchen / Dining Room

4.97m x 3.53m 16' 3" x 11' 7"

Living Room

4.97m x 3.32m 16' 3" x 10' 11" 3.32m x 2.27m 10' 11" x 7' 5"

#### Bedroom 1

4.97m x 3.01m 16' 3" x 9' 11"

#### Bedroom 2

4.43m x 2.60m 14' 6" x 8' 6"

#### Bedroom 3

F/F Fridge/Freezer D/W Dishwasher WM Washing Machine

**B** Boiler

W Wardrobe **C** Cupboard





Register your interest
www.shnewhomes.co.uk/wingswood
0300 555 2171

