





View the listing for Solent Walk, check if you meet the local connection criteria, then apply online: https://vourvividhome.co.uk/developments/solent-walk

Once we've received your application, we'll check you're eligible to apply for Shared Ownership. One of our Sales Officers will get in touch to let you know if you meet the priority criteria for the development, this can take a few weeks when we're busy.

If we're able to progress your application, we'll signpost you to one of our panel financial advisors\* to talk about your affordability and the share you could purchase (even if you're a potential cash buyer). If you choose to use them of your own financial advisor, they'll send us your completed financial assessment and some more documents like proof of your deposit and mortgage AIP (Agreement in Principle). Please note, VIVID are not a credit broker.

We'll also ask you to email us which plots you're interested in.

We'll review all the documents and check the development criteria to see if we're able to offer you a home. We'll tell you as soon as we can, sometimes this may take a few weeks whilst we complete this process

\*There are many financial advisors you could use to understand and apply for a Shared Ownership mortgage on your behalf. Every financial advisor has a duty to find you the mortgage that's best for you. They'll keep in mind VIVID's timescales for any mortgage that is offered to you, as it needs to meet our sales timeframe. We're signposting you to our panel Financial Advisors as they are experts in Shared Ownership and know the VIVID process too. They'll complete your affordability checks free of charge. If you're offered a home and apply for a mortgage with them there will be a £250 fee, please check with your panel financial advisor when this will be payable. If you choose to use another Financial Advisor that's absolutely fine, and your choice won't impact any VIVID decision on whether you buy a home from us. Please note; VIVID is not a credit broker.



#### TRUST VIVID

VIVID have been outstanding from the very beginning of my application - they professionally supported me through the whole process explained every step and made me feel part of the VIVID family, I can't stress how amazing all the VIVID team have been - thank you.


Susan - Shared Owner

The service from start to finish was amazing. Fantastic communication, things happened when they said they would and the whole process was so easy.

Nicola - Shared Owner

Always got a prompt response to my emails. I was kept informed throughout the process. Lovely staff.

Kara - Shared Owner







### THE DEVELOPMENT

This development of homes is a fantastic location where coast, countryside and convenience meet.

Netley is a popular village set close to the River Hamble with a traditional high street with a bakers, convenience store, coffee shop, hairdressers and take-aways. Netley is well placed to enjoy beautiful country parks and woodlands, and on your doorstep you'll find Royal Victoria Country Park which is steeped in war-time history.

#### THE LOCATION

Netley is a beautiful location with easy access to a variety of amenities.

Netley offers the perfect opportunity to live close to Southampton with excellent motorway links to Portsmouth and Winchester. Netley has a train station and close by there is Hamble marina, dockyards and the Bursledon Windmill which is worthy of a visit as the last remaining working windmill in Hampshire. In nearby Hamble there are a great choice of local restaurants and pubs overlooking the river.

Southampton is a short drive away, where you'll find a useful selection of retailers, restaurants, bars, cinema, theatre and leisure centres





#### **GROUND FLOOR**

Kitchen / Dining Room	4.42m x 3.56m (14'-6" x 12'-0")				
Living Room	4.24m x 3.40m (13'-11" x 11'-2")				
FIRST FLOOR					
Bedroom 1	5.09m x 3.78m (16'-8" x 12'-5")				
Bedroom 2	4.42m x 3.18m (14'-6" x 10'-5")				



Please note floorplans are not to scale and are indicative only, total areas are provided as gross internal areas and are subject to variance and these plans do not act as part of a legally binding contract, warranty or guarantee. These plans may not be to scale and dimensions may vary during the build programme. It is common for fixtures and fittings to that shown on selected houses. Dimensions, which are taken from the indicated points of measurement are for guidance only and are not intended to be used to calculate the space needed for specific pieces of furniture. If your home is set within a terrace row, the position of the windows may vary from those shown on this plan. The property may also be a handed (mirrored) version of the layout shown here. We advise that you do not order any furniture based on these indicative plans, please wait until you can measure up fully, inside the property. Please speak to a member of our sales team about when you can be reasonable for costs incurred due to ordering incorrect furniture. (VIDI Housing Limited is registered in England and Wales as a registered society under the Co-operative and Community Benefit Societies Act 2014 under number 2544 with exempt charity status and as a registered provider of social housing with the Homes and Communities Agency under number 1880, Our registered office is at Peninsular House, Whart Road, Portsmouth, Hampshire, PO2 8HB. All information correct at time of creation—July 2014.





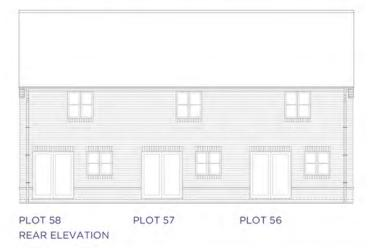
## **Solent Walk**

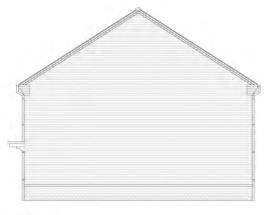




PLOT 57

PLOT 58





PLOT 58 SIDE ELEVATION



PLOT 56 SIDE ELEVATION

Please note floorplans are not to scale and are indicative only, total areas are provided as gross internal areas and are subject to variance and these plans do not act as part of a legally binding contract, warranty or guarantee. These plans may not be to scale and dimensions may vary during the build programme. It is common for fixtures and fittings to change during the build programme, for example boilers. Location of windows, doors, kitchen units and appliances may differ. Doors may swing in to the opposite direction to that shown on selected houses. Dimensions, which are taken from the indicated points of masurement are for guidance only and are not intended to be used to calculate the space needed for specific pieces of furniture. If your home is set within a terraction row, the position of the windows may very from those shown on this plan. The property may also be a handed (mirrored) version of the layout shown here. We advise that you do not order any furniture based on these edicative plans, please wait until you can measure up fully, inside the property. Please speak to a member of our sales team about when you can yain access to take measurements. We will not be responsible for costs incurred due to ordering incorrect furniture. VIVID Housing Limited is registered in England and Wales as a registered society under the Co-operative and Community Benefit Societies Action 401 under mumber 7544 with sevement charity status and as a registered provider of social housing with the Homes and Communities Agency under number 4850. Our registered office is at Peninsular House, Wharf Road, Portsmouth, Hampshire, POZ BHB. All information correct at time of creation -July 2024.





# **Solent Walk**



Please note floorplans are not to scale and are indicative only. Total areas are provided as gross internal areas and are subject to variance and these plans do not act as pain to a legally binding contract, warranty or guarantee. These plans may not be to scale and dimensions may vary during the local programme. It is command for firetures and fittings to other demand for indicative or plans to the opposition of windows, doors, attories units and applications are taken from the indicated points of measurement are for guidance only and are not intended to be used to calculate the space needed for specific pieces of Furniture. If your home is at eithir in a terrace row, the position of the windows may vary from those shown on this plan. The property may also be a handed (interiors) version of the layout shown here. We advise that you do not order any furniture based on these indicative plans; planse wait until you can reason to life, indicate the property. Please agoed to a member of our sales team about when you can go access to take measurements. We will not be responsible for costs incurred due to ordering incorrect furniture. VIVID thosis plansed will until the specific pieces of the measurements of the company of the property. Please are property for the pr






## Solent Walk












#### THE SPECIFICATION

- Symphony silver oak effect laminate worktop with 'New York White' worktop
- Vinyl in the kitchen is 'Mocha' from the Atlas range
- In the bathroom Porcelanosa tiling is provided with Jersey Mix 24x44 to back of bath wall with remaining tiles being Technos Blanco
- Vinyl in bathroom is 'Oxley' from the Atlas range
- Gas Combi Boiler
- Current plot 57 features two parking spaces<sup>^</sup>
   (Demised)

^parking spaces do not include EV charging points, please speak with your Sales Officer for more information

Images shown are indicative and do not represent the final specification. Please note that the Specification is subhect to change and VIVID reserves the right to change items in the specification dependent on availability, at any moment, and without prior notice during the build completion.





#### **SERVICES & ADDITIONAL INFO**

- Utilities Mains Gas, Electric, Water (Metered) & Waste Water
- Broadband BT Fibre Optic Broadband
- Broadband Coverage Checker https://checker.ofcom.org.uk/en-gb/broadband-coverage
- Mobile Coverage Checker https://checker.ofcom.org.uk/en-gb/mobile-coverage
- Construction method Timber Framed
- Planning View the local website for more information https://www.eastleigh.gov.uk/

Please Note: Newbuild property specification and additional info is not always available, also newbuild property addresses may not be active immediately with all service providers. Please contact the team if you have additional queries.



#### SO HOW CAN YOU ENJOY ALL THIS FOR JUST £83,125?\*

#### **ONLY WITH VIVID SHARED OWNERSHIP**

Shared ownership lets you buy a share of your new home. You can start at just 25% with a 5% deposit. You pay rent on the rest. If you buy a 25% share on one of these houses, you can expect the rent to be around £571.48 per month\*. In the future, as your financial situation changes, you can buy greater shares if you want to. This is called staircasing. As your share goes up, your rent comes down. If you'd like to get a better understanding of how much buying a brand new home at Solent Walk would cost you.

Visit www.yourvividhome.co.uk to see all

of our homes on offer with Shared Ownership!

\*Prices are based on buying a 25% share in a 2 bedroom house with a FMV of £332,500 shares start from £83,125 with a monthly rent of example of £571.48 (Based on unsold equity at 2.75% of value). Terms and conditions apply.



#### PRICELIST AND MORE INFORMATION

Property type	Plot	Address	100% Value*	Eg: FROM minimum 25% share (which you must raise mortgage & deposit for)	Eg: Initial monthly rent pcm FROM (based on 75% share you don't own)	Estimated monthly Service Charge	Projected handover date*	Lease Length	Council Tax Band	Important Information
2 Bedroom Mid Terraced House	57	21 Erwood Close, Netley Abbey, Southampton, Hampshire, SO31 5TJ	£332.500	£83,125	£571.48	£35.69	March 2025	990 Years	TBC	Energy Info Key Info

#### PLEASE NOTE THE FOLLOWING:

- Eligibility conditions apply.
- Initial Rent is calculated from 2.75%
- · You must have a local connection to the Eastleigh Borough Council area either through residency, work or family
- We may be required to discuss your application with the Local Authority
- The 25% example above shows the minimum share available. Applicants will be means tested to confirm the share they purchase and are required to purchase the maximum affordable %.
- Successful applicants will have a maximum of 28 days \*\* to exchange contracts following VIVID's solicitor issuing the contract pack.
  You must then complete on the purchase within a maximum 5 days of either exchange of contracts or following handover from the developer.

\*Prices & projected handover dates are for guidance only and are subject to change. Our newbuild Shared Ownership homes are valued by a RICS (Royal Institute Charted Surveyor) surveyor which confirms the full market value for 3 months. Every 3 months we will have the homes revalued, to make sure they're in line with the current market. This means the price is non-negotiable. It also means the value of the homes could go up or down, so are subject to change.

If purchasing a property off-plan Handover dates are only projected and subject to change. Vivid will inform you of any changes to projected handover dates as and when received by the developer. Please note that we are not able to give you detailed information to the reasons for any extended delays due to confidentiality agreements within the contracts between vivid and the developer.

By agreeing to reserve a property off-plan Vivid will not be responsible for any fees that you may incur due to delays in property completions.

\*\* or if all legal paperwork and the mortgage offer is in you must complete the sale





#### WHO WE ARE

We're a customer-focused provider of affordable homes and the 4th largest builder amongst UK housing associations. We have an ambitious development programme, together with providing vital support services to our communities.

## **BUYING MORE SHARES**

Shared Ownership enables you to buy more shares in your home over time, from an additional 10% to outright purchase (in most cases). We call this staircasing.

#### **AFTER YOU MOVE IN**

You can have confidence buying a VIVID home as our team are here to help you if you have any unforeseen issues or defects in your new home.



# NOW IT'S TIME TO APPLY

yourvividhome.co.uk/developments/ solent-walk



VIVID Housing Limited is registered in England and Wales as a registered society under the o-operative and Community Benefit Societies Act 2014 under number 7544 with exempt charity status and as a registered provider of social housing with the Regulator of Social Housing under number 4850. Our registered office is at Peninsular House, Wharf Road, Portsmouth, Hampshire, PO2 8HB. All information correct at time of creation - March 2025