Sresi Times Square

Making home ownership possible

Chrysler House Shared Ownership Floor Plans

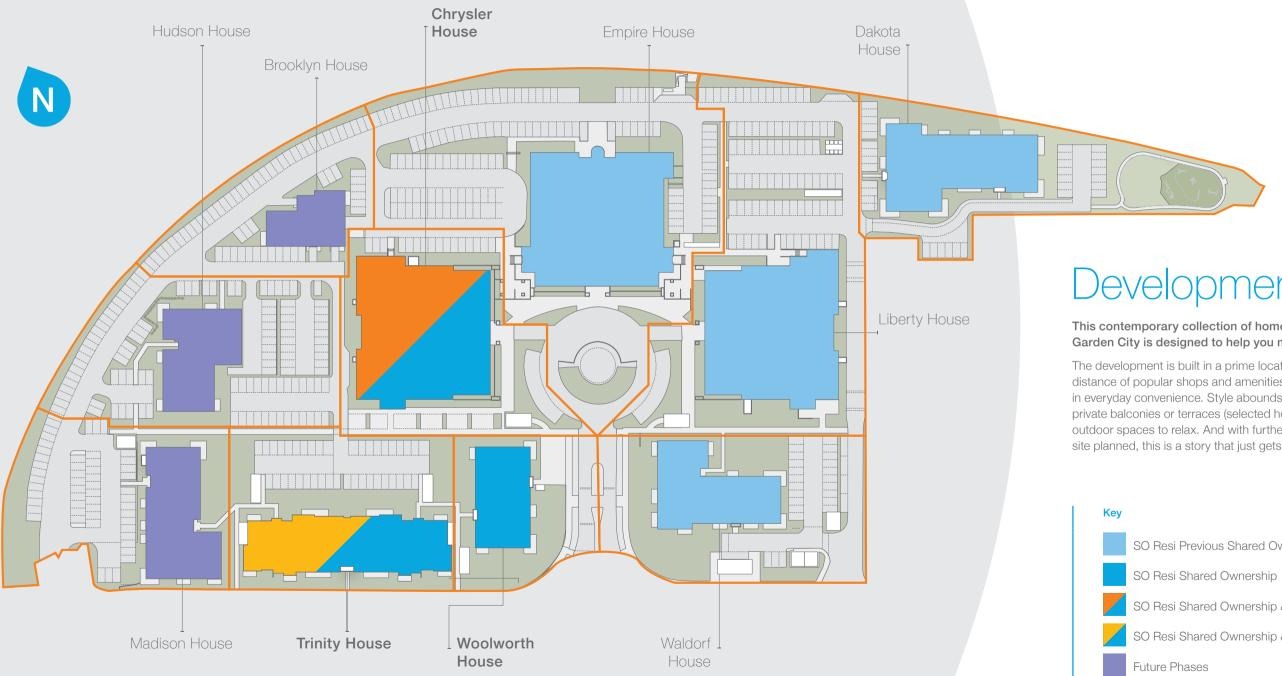
by Metropolitan Thames Valley

Chrysler House

100

at Times Square welwyn garden city





Development overview

This contemporary collection of homes in central Welwyn Garden City is designed to help you make the most of living.


The development is built in a prime location within walking distance of popular shops and amenities for the ultimate in everyday convenience. Style abounds throughout and private balconies or terraces (selected homes only) provide outdoor spaces to relax. And with further expansion to the site planned, this is a story that just gets better and better.



- SO Resi Previous Shared Ownership Phases
- SO Resi Shared Ownership & Private Sale
- SO Resi Shared Ownership & Affordable Rent

Chrysler House Floor by floor...









Ν

Floor	Plot
Ground	-
First	320
Second	344

Room
Living / Kitchen Area
Bedroom
Bathroom

of an offer or contract with regard to the specifications.

6

Туре З

1 bedroom apartment

••••••

Living Kitchen Bathroom Bedroom

Metric 6.62m x 3.49m 3.65m x 2.46m 1.95m x 2.38m

Imperial

21'9" x 11'5'' 12'0'' x 8'1'' 6'5'' x 7'10''

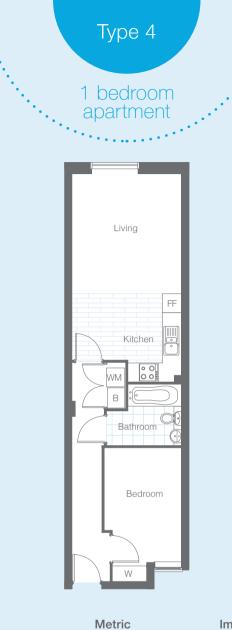


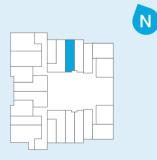
All floor plans in this brochure are for general guidance only. All room dimensions are subject to a plus/minus 5% tolerance. Measures are from plans and "as built", represent the largest cross section of each room and may vary and. Size of balconies vary between apartments of the same type. Any dimensions shown are not intended to be used for carpet sizes, appliances, spaces or items of furniture. These particulars do not constitute any part

(7)

Chrysler House | Floor Plans







Floor	Plot
Ground	298
First	321
Second	345

Room
Living / Kitchen Area
Bedroom
Bathroom

Metric	Imperial
6.62m x 3.48m	21'9" x 11'5"
3.65m x 2.46m	12'0" x 8'1"
1.95m x 2.38m	6'5" x 7'10"

В	Boiler
FF	Fridge/Fr
WM	Washing
W	Wardrobe

er	
ge/Freezer	
shing Machine	

 1	

Plot

299

322

346

Floor

First

Ground

Second

Bedroor	1
W	
_	

Room
Living / Kitchen Are
Bedroom 1
Bedroom 2
Bathroom

All floor plans in this brochure are for general guidance only. All room dimensions are subject to a plus/minus 5% tolerance. Measures and "as built", represent the largest cross section of each room and may vary and. Size of balconies vary between apartments of	
Any dimensions shown are not intended to be used for carpet sizes, appliances, spaces or items of furniture. These particulars do any part of an offer or contract with regard to the specifications.	not constitute

Type 5

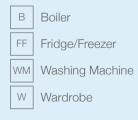
Chrysler House | Floor Plans

2 bedroom apartment



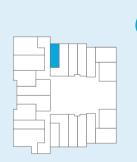
Metric	Imperial
6.77m x 3.48m	22'3" x 11'5
4.10m x 2.17m	13'5" x 7'1"
3.28m x 3.58m	10'9" x 11'9
1.95m x 1.95m	6'5" x 6'5"











Floor	Plot
Ground	300
First	-
Second	347

Room
Living / Kitchen Area
Bedroom
Bathroom

Metric	
3.85m x	3.48m
3.43m x	2.51m
2.00m x	1.70m

В	Boiler
FF	Fridge/Freezer
WM	Washing Machine
W	Wardrobe

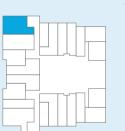
All floor plans in this brochure are for general guidance only. All room dimensions are subject to a plus/minus 5% tolerance. Measures are from plans and "as built", represent the largest cross section of each room and may vary and. Size of balconies vary between apartments of the same type. Any dimensions shown are not intended to be used for carpet sizes, appliances, spaces or items of furniture. These particulars do not constitute any part of an offer or contract with regard to the specifications.

Imperial

12'8" x 11'5"

11'3" x 8'3"

6'7" x 5'7"



loor	Plot
around	301

324

-

First

Second

Room Living / Kitchen / Study Bedroom 1 Bedroom 2 Bathroom

En-Suite

I		0 0 0 0
I		Kitchen
I	FF	
Ī	Study	ý
		Bedroor
		_

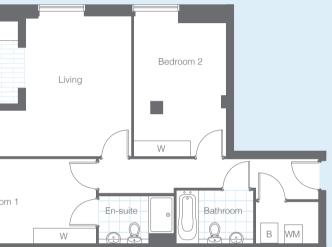


2 bedroom

Chrysler House | Floor Plans

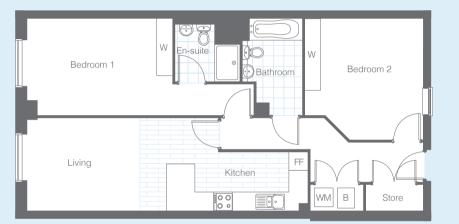
(11)

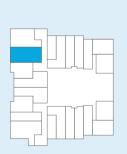
apartmen⁻



Metric	Imperial	В	Boiler
4.26m x 6.71m	14'0" x 22'0"	FF	Fridge/Freezer
2.71m x 5.55m	8'11" x 18'3"	WM	Washing Machine
4.26m x 2.94m	14'0" × 9'8"		Ū.
1.70m x 2.45m	5'7" x 8'0"	W	Wardrobe
1.53m x 2.40m	5'0" x 7'10"		







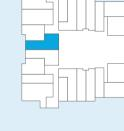
N

Floor	Plot
Ground	302
First	325
Second	-

	Room	Metric	Imperial
	Living / Kitchen Area	2.96m x 8.77m	9'9" x 28'9"
	Bedroom 1	3.10m x 4.64m	10'2" x 15'3"
	Bedroom 2	3.78m x 3.78m	12'5" x 12'5"
	Bathroom	3.10m x 1.91m	10'2" x 6'3"
	En-Suite	2.03m x 2.07m	6'8" x 6'10"

В	Boiler
FF	Fridge/Freezer
WM	Washing Machine
W	Wardrobe

All floor plans in this brochure are for general guidance only. All room dimensions are subject to a plus/minus 5% tolerance. Measures are from plans and "as built", represent the largest cross section of each room and may vary and. Size of balconies vary between apartments of the same type. Any dimensions shown are not intended to be used for carpet sizes, appliances, spaces or items of furniture. These particulars do not constitute any part of an offer or contract with regard to the specifications.



loor	Plot
around	304
irst	-
econd	-

Room

Living / Kitchen Area Bedroom 1 Bedroom 2 Bathroom



N



2 bedroom

apartmen Chrysler House | Floor Plans

Bedroom 2 Bedroom 1 3ath-

room

FF

00

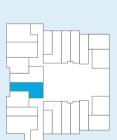
Kitchen

- WW









Floor	Plot
Ground	305
First	-
Second	-

Room	Metric
Living / Kitchen Area	3.40m x 7.47m
Bedroom 1	2.99m x 3.73n
Bedroom 2	3.12m x 4.30m

Bathroom

Imperial	В
11'2" x 24'6"	FF
9'10" x 12'3"	WM
10'3" x 14'1"	
6'6" x 6'9"	W

В	Boiler
FF	Fridge/Freezer
WM	Washing Machir
W	Wardrobe

All floor plans in this brochure are for general guidance only. All room dimensions are subject to a plus/minus 5% tolerance. Measures are from plans and "as built", represent the largest cross section of each room and may vary and. Size of balconies vary between apartments of the same type. Any dimensions shown are not intended to be used for carpet sizes, appliances, spaces or items of furniture. These particulars do not constitute any part of an offer or contract with regard to the specifications.

1.99m x 2.05m



N

oor	Plot
round	307
rst	330
econd	-

Gr

Fir

Se

Room Living / Kitchen Area

Bedroom Bathroom

Living	



Chrysler House | Floor Plans

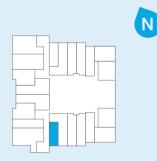
(15)











Floor	Plot
Ground	309
First	332
Second	356

Room	Metric
Living / Kitchen Area	3.85m x 3.4
Bedroom	3.43m x 3.4
Bathroom	2.00m x 1.70

0	Imperial
n x 3.48m	12'8" x 11'5"
n x 3.48m	11'3" x 11'5"
n x 1.70m	6'7" x 5'7"

В	Boiler
FF	Fridge/Free
WM	Washing Ma
W	Wardrobe

zer achine

loor	Plot
Ground	310
First	333
Second	357

Room	
Living / ł	<

Ν

Kitchen Area Bedroom 1 Bedroom 2 Bathroom

	RIGHEN	• •	
	Living		
-			

All floor plans in this brochure are for general guidance only. All room dimensions are subject to a plus/minus 5% tolerance. Measures are from plans
and "as built", represent the largest cross section of each room and may vary and. Size of balconies vary between apartments of the same type. Any
dimensions shown are not intended to be used for carpet sizes, appliances, spaces or items of furniture. These particulars do not constitute any part
of an offer or contract with regard to the specifications.



Type 16

Chrysler House | Floor Plans

2 bedroom apartment


W



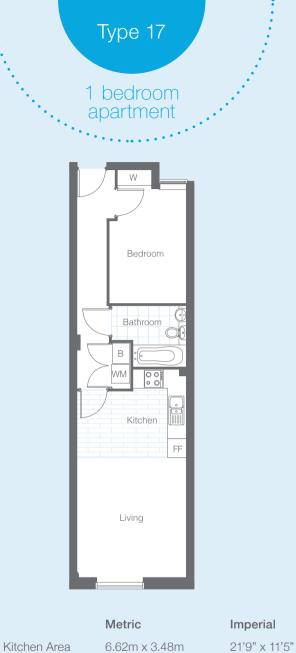
Metric 6.77 x 3.48m 4.10m x 2.17m 3.28m x 3.58m 1.95m x 2.51m

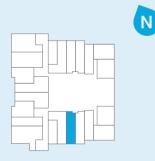
Imperial 22'3" x 11'5"

13'5" x 7'1" 10'9" x 11'9" 6'5" x 8'3"









Floor	Plot
Ground	311
First	334
Second	358

Room
Living / Kitchen Area
Bedroom
Bathroom

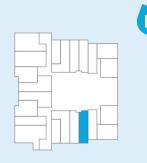
Metric	Imperial
6.62m x 3.48m	21'9" x 11'5"
3.65m x 2.46m	12'0" x 8'1"
1.95m x 2.38m	6'5" x 7'10"

В	Boiler
FF	Fridge/Fr
WM	Washing
W	Wardrob

3	Boiler
F	Fridge/Freezer
/M	Washing Machine
V	Wardrobe

x 7'10"	W Wardrobe

All floor plans in this brochure are for general guidance only. All room dimensions are subject to a plus/minus 5% tolerance. Measures are from plans and "as built", represent the largest cross section of each room and may vary and. Size of balconies vary between apartments of the same type. Any dimensions shown are not intended to be used for carpet sizes, appliances, spaces or items of furniture. These particulars do not constitute any part of an offer or contract with regard to the specifications.



Floor	Plot
Ground	312
First	335
Second	359

Room Living / Kitchen Area Bedroom Bathroom

Type 18

1 bedroom apartmen

Bedroom Bathroom Kitchen Living

Metric 6.62m x 3.48m 3.65m x 2.46m 1.95m x 2.38m

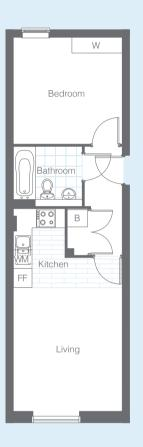
Imperial

21'9" x 11'5" 12'0" x 8'1" 6'5" x 7'10"



Chrysler House | Floor Plans





N

Floor	Plot
Ground	313
First	-
Second	-

Room
Living / Kitchen Area
Bedroom
Bathroom

Metric	
6.45m x 3.46m	
3.40m x 3.46m	
1.91m x 2.19m	

В	Boiler
FF	Fridge/F
WM	Washing
W	Wardrok

3	Boiler
F	Fridge/Freezer
Μ	Washing Machine
V	Wardrobe

	Plot
Floor	

TYT

Floor	Plot	
Ground	-	
First	-	
Second	342	

Room Living / Kitchen Area Bedroom Bathroom

All floor plans in this brochure are for general guidance only. All room dimensions are subject to a plus/minus 5% tolerance. Measures are from plans
and "as built", represent the largest cross section of each room and may vary and. Size of balconies vary between apartments of the same type. Any
dimensions shown are not intended to be used for carpet sizes, appliances, spaces or items of furniture. These particulars do not constitute any par
of an offer or contract with regard to the specifications.

Imperial

21'2" x 11'4"

11'2" x 11'4"

6'3" x 7'2"



1 bedroom apartment

Living IIII Kitchen Bathroom Bedroom W

> Metric 6.62m x 3.48m 3.65m x 2.46m 1.95m x 2.38m

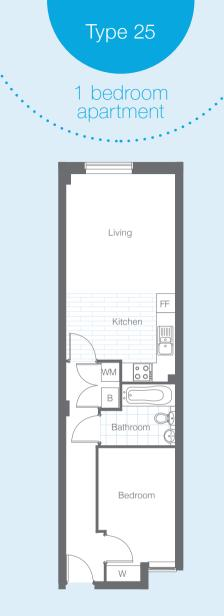
Imperial

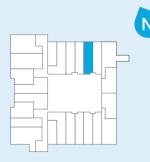
21'9" x 11'5" 12'0" x 8'1" 6'5" x 7'10"



Chrysler House | Floor Plans







Floor	Plot
Ground	-
First	319
Second	343

Room
Living / Kitchen Area
Bedroom
Bathroom

Metric	
6.62m x 3.48m	
3.65m x 2.46m	
1.95m x 2.38m	

В	Boiler
FF	Fridge
WM	Washi
W	Wardr

В	Boiler
FF	Fridge/Freezer
WM	Washing Machine
W	Wardrobe

Floor	Plot
Ground	-
First	327
Second	351

Room
Living / Kitchen Area
Bedroom 1
Bedroom 2

Bathroom

All floor plans in this brochure are for general guidance only. All room dimensions are subject to a plus/minus 5% tolerance. Measures are from plans and "as built", represent the largest cross section of each room and may vary and. Size of balconies vary between apartments of the same type. Any dimensions shown are not intended to be used for carpet sizes, appliances, spaces or items of furniture. These particulars do not constitute any part of an offer or contract with regard to the specifications.

Imperial

21'9" x 11'5"

12'0" x 8'1"

6'5" x 7'10"

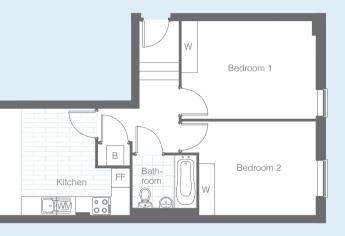


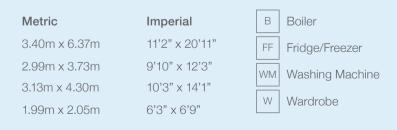
N

22

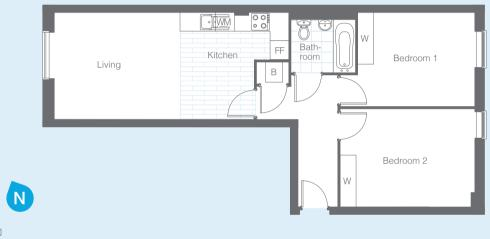


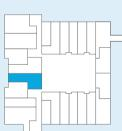
Chrysler House | Floor Plans











Floor	Plot
Ground	-
First	328
Second	352

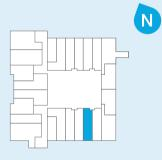
Room	Metric
Living / Kitchen Area	3.40m x 6.3
Bedroom 1	2.99m x 3.7
Bedroom 2	3.13m x 4.3

Bathroom

Metric	Imperial
3.40m x 6.37m	11'2" x 20'1
2.99m x 3.73m	9'10" x 12'3
3.13m x 4.30m	10'3" x 14'1
1.99m x 2.05m	6'3" x 6'9"

В	Boiler
FF	Fridge/Freezer
WM	Washing Machine
W	Wardrobe

All floor plans in this brochure are for general guidance only. All room dimensions are subject to a plus/minus 5% tolerance. Measures are from plans
and "as built", represent the largest cross section of each room and may vary and. Size of balconies vary between apartments of the same type. Any
dimensions shown are not intended to be used for carpet sizes, appliances, spaces or items of furniture. These particulars do not constitute any part
of an offer or contract with regard to the specifications.



Floor

Ground

Second

First

	Plot
ł	-
	336
k	360

Room Living / Kitchen Area Bedroom 1 Bathroom

24

Type 28

1 bedroom apartmen

W Bedroom WM Kitchen FP Living

Metric

6.62m x 3.48m 3.65m x 2.46m 1.95m x 2.38m

Imperial

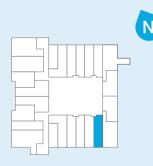
21'9" x 11'5" 12'0" x 8'1" 6'5" x 7'10"



Chrysler House | Floor Plans







Floor	Plot	
Ground	-	
First	337	
Second	361	

I	Room
	Living / Kitchen Are
	Bedroom 1
	Bathroom

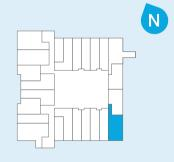
	Imperial
x 3.48m	21'9" x 11'5"
x 2.46m	12'0" x 8'1"
x 2.38m	6'5" x 7'10"

3.65m

1.95m

В	Boiler
FF	Fridge/Freezer
WM	Washing Machine
W	Wardrobe

All floor plans in this brochure are for general guidance only. All room dimensions are subject to a plus/minus 5% tolerance. Measures are from plans and "as built", represent the largest cross section of each room and may vary and. Size of balconies vary between apartments of the same type. Any dimensions shown are not intended to be used for carpet sizes, appliances, spaces or items of furniture. These particulars do not constitute any part of an offer or contract with regard to the specifications.



oor	Plot
round	-
rst	338
econd	362

FI

G

Fir

Se

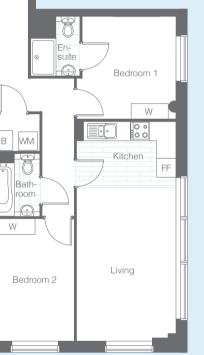
Room
Living / Kitchen Area
Bedroom 1
Bedroom 2
Bathroom
En-Suite

W






Chrysler House | Floor Plans



Metric	Imperial
4.90m x 3.16m	16'1" x 10'
3.28m x 2.97m	10'9" x 9'9
3.90m x 2.60m	12'10" x 8'
2.00m x 1.51m	6'7" x 4'11
1.90m x 1.58m	6'3" x 5'2"





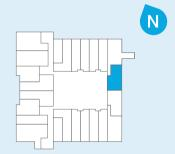


Floor	Plot		
Ground	-		
First	339		
Second	363		

Room	Metric	Imperial
Living / Kitchen Area	3.38m x 5.93m	11'1" x 19'5"
Bedroom 1	3.65m x 2.93m	12'0" x 9'7"
Bedroom 2	3.05m x 2.68m	10'0" x 8'10"
Bathroom	1.94m x 2.01m	6'4" x 6'7"
En-Suite	1.95m x 1.42m	6'5" x 4'8"

В	Boiler
FF	Fridge/Freezer
WM	Washing Machine
W	Wardrobe

All floor plans in this brochure are for general guidance only. All room dimensions are subject to a plus/minus 5% tolerance. Measures are from plans and "as built", represent the largest cross section of each room and may vary and. Size of balconies vary between apartments of the same type. Any dimensions shown are not intended to be used for carpet sizes, appliances, spaces or items of furniture. These particulars do not constitute any part of an offer or contract with regard to the specifications.



Floor	Plot
Ground	-
First	340
Second	364

Room

Living / Kitchen Area Bedroom 1 Bedroom 2 Bathroom En-Suite





2 bedroom apartmen

Chrysler House | Floor Plans



Metric	Imperial	В	Boiler
3.38m x 5.93m	11'1" x 19'5"	FF	Fridge/Freezer
3.65m x 2.93m	12'0" x 9'7"	WM	Washing Machine
3.05m x 2.68m	10'0" x 8'10"		
1.94m x 2.01m	6'4" x 6'7"	W	Wardrobe
1.95m x 1.42m	6'5" x 4'8"		



Floor	Plot
Ground	-
First	-
Second	341

Room	Metric	Imperial	B Boiler
Living / Kitchen Area	4.90m x 3.16m	16'1" x 10'4"	FF Fridge/Freezer
Bedroom 1	3.28m x 2.93m	10'9" x 9'7"	WM Washing Machine
Bedroom 2	3.90m x 2.61m	12'10" x 8'7"	
Bathroom	2.00m x 1.51m	6'7" x 4'11"	W Wardrobe
En-Suite	1.90m x 1.62m	6'3" x 5'4"	

All floor plans in this brochure are for general guidance only. All room dimensions are subject to a plus/minus 5% tolerance. Measures are from plans and "as built", represent the largest cross section of each room and may vary and. Size of balconies vary between apartments of the same type. Any dimensions shown are not intended to be used for carpet sizes, appliances, spaces or items of furniture. These particulars do not constitute any part of an offer or contract with regard to the specifications.

Sresi

With SO Resi, you buy your own home in your own way. You start with a share that's right for you, then you can buy extra shares over time, so it's all manageable and suits your income.

You start by buying between 25% and 75% of your SO Resi home. That means your monthly mortgage payments and deposit are smaller than they would be if you bought your home outright. There are two other monthly payments for your SO Resi home. One is the SO Resi payment for the share of your home that Metropolitan Thames Valley owns. The other is the service charge, which pays to look after the building you live in. There are also the usual other costs, like household utility bills. You can choose to buy a bigger share of your SO Resi home in the future, and even own 100%. The bigger the share you own, the lower your SO Resi payment will be.

Metropolitan Thames Valley has taken all reasonable care in the preparation of the information given in this brochure. However, this information is subject to change and has been prepared solely for the purpose of providing general guidance. Metropolitan Thames Valley does not warrant the accuracy or completeness of this information. Particulars are given for illustrative purposes only. Metropolitan Thames Valley undertakes continuous product development and any information given relating to our products may vary from time to time. The information and particulars set out within this brochure do not constitute part of a formal offer invitation or contract to acquire the relevant property. For the reasons mentioned above, no information contained in this brochure is to be relied upon. In particular, all plans prospectus, descriptions, dimensions and measurements are approximate and provided for guidance only. Such information is given without responsibility on the part of Metropolitan Thames Valley.

We're here to help

Whatever your needs, we're on hand to help at every stage. First we'll help you understand all the costs and work out what's affordable for you. If you decide to go ahead, we'll be there to answer your questions. And in the future, we can help you with buying a bigger share of your home, or with selling up if it's time for a change.

You can sell your share at any time if you decide to move on.

Call: 020 8607 0550 Email: sales@soresi.co.uk or visit: www.soresi.co.uk

