

by Home Group

CARLTON PLACE

WEST KILBURN



Welcome to **Carlton Place** Be part of something big. Carlton Place sits within a major regeneration scheme of 328 new homes located between Kilburn and Queens Park in London.

All you need will be on your doorstep. This new development is built around a brand-new public square which will be home to a supermarket, café, gym, pharmacy and a medical centre. There are two great parks within ten minutes' walk and the Zone 2 location makes connections across the capital easy.



Welcome






Living at Carlton Place offers you three different TfL Stations within a ten-minute walk, fantastic green spaces nearby and plenty of bars, shops and restaurants too - trendy Queens Park is a short walk away.

Closer to home though, this collection of shared ownership homes offers open plan living spaces. Kitchens are sleekly designed and come complete with integrated appliances and you'll never be cold with underfloor heating and plush carpets in the bedrooms.

* Images are from previous Persona Show Homes with an equivalent level of specification. Please consult your sales host for more information.











On your doorstep

Moving to Carlton Place is not just about moving to a new home – you'll be part of a transforming community.

This exciting development is centred around a brand-new square. New neighbours will become new friends before you know it. Keep an eye out for visiting markets or food stalls and make it a date.

To help make life easy, there's also spaces for a planned café, a supermarket, a GP centre with a pharmacy and an on-site gym. Working from home? The new co-working space could be for you too.

You don't need to go very far to get access to green space either. Each building has its own residents' only roof garden which boast great views across the capital.





We make it personal

Your Persona experience is our top priority, that's why we make it personal.

From the moment you first connect with Persona Homes it becomes all about you.


Our aim is to make your home-buying experience enjoyable and hassle-free. We will help you find the home that's right for you and, through our range of buying options ensure, that your dream home also fits within your budget.

We know that the key to a happy move is clear and regular communication, we will make sure this happens, by being with you during the whole process and keeping your regularly updated. From the moment you contact Persona Homes you will be appointed a host. Your host guide you throughout your Persona Homes journey. They'll show you around one of our beautifully appointed show homes, helping you choose the right home for you. They will be with you every step of the way, answering any questions you may have, and, once you have decided on the home for you, support you from reservation through to completion and beyond.



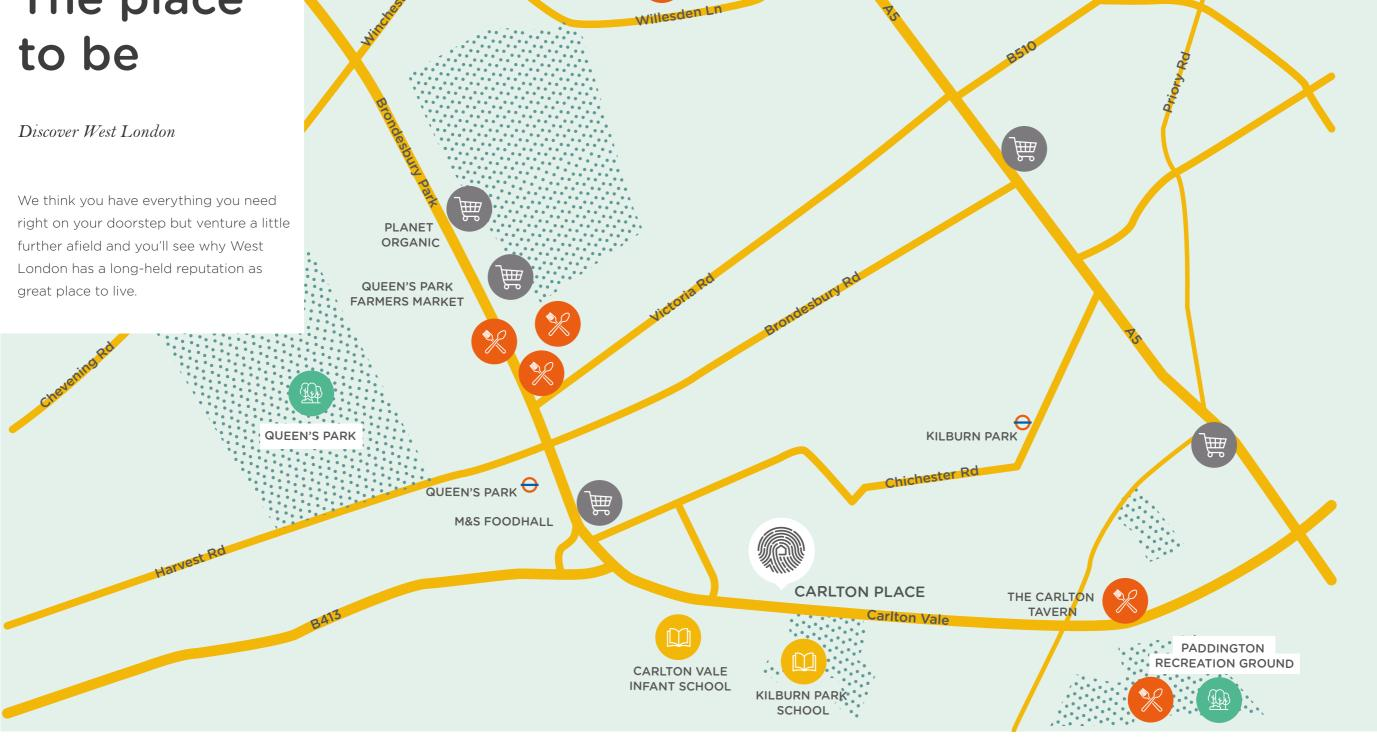






We make it personal

The place





Food shopping

M&S Foodhall, 0.2 miles Provenance Village Butcher, 0.4miles Salusbury Deli, 0.4miles Queens Park Farmers Market, 0.5 miles Planet Organic, 0.6 miles



Restaurants and bars

The Carlton Tavern, 0.4 miles The Salusbury Pub, 0.4 miles Cocotte Queens Park, 0.4 miles Gail's Bakery, 0.4 miles Café jacks, 0.4 miles Wolfpack Queens Park, 0.5 miles



Green spaces

Paddington Rec, 0.4 miles Queens Park, 0.6 miles Little Venice, 1.2 miles The Regents Park, 1.9 miles Hampstead Heath, 2.6 miles



Education

Carlton Vale Infant School, O.1 miles Kilburn Park School, 0.2 miles

From Carlton Place

All is within reach

Work or play, there is plenty to keep you busy in the local area.

A West Kilburn location offers a range of great transport connections across London.

The 'number 6' stops right at your gate which connects you to Warwick Avenue, Marble Arch and on to Victoria.

There's also three TfL tube or rail stops within a 15-minute walk from Carlton Place - that's a real benefit for this car-free Zone Two development.

Queens Park Station is a short stroll along Carlton Vale - and you'll pass your local M&S on the way. From here you can connect north on the London Overground which finishes in Watford. Or, travel east on your commute to Liverpool

Street or beyond to Canary Wharf - it's a quick and easy switch at Baker Street Station.

Kilburn Park Station is equally close - from here connect through to Oxford Circus or Waterloo. It's also just a five-minute ride to Paddington where you can access The Elizabeth Line or Heathrow Express connecting you to London Heathrow Airport.

Brondesbury Park Station is a little further to stroll at 0.8 miles. From here you can connect to Hampstead Heath in the north, Stratford in the east or down to Richmond in the southwest.



Airport

London Heathrow Airport for connections across the UK and the world.



Liverpool Street

A short ride over the Square Mile and the doorstep to Shoreditch and the East.



Queens Park Station

For your connections across the capital or a few moments further to the delights of Salusbury Road.



O Carlton Place



Warwick Avenue

This picture postcard neighbourhood is a quick bus ride away.



Oxford Circus

Your gateway to shopping and Theatreland.



Richmond

Spend a sunny day strolling along the Thames and through the wide-open spaces of Richmond Park.





Development layout

Located on Carlton Vale this new collection of one and two-bedroom shared ownership apartments is a great place to call home.


Connectivity is at the heart of Carlton Place.

Whether it's meeting up with your neighbours in

the central plaza or on the roof garden of your apartment block, you will be part of a new, and already thriving, community.

Carlton Place is also surrounded by leafy suburbs and parkland giving you the very best of city living with green spaces.





Site plan Site plan

A home with personality

There's always something special about the prospect of a new home - especially when it is a contemporary apartment with stylish fittings, intelligent design and a private balcony.

Apartment type - Type F-01

1-bedroom PLOTS 105

Apartment type - Type F-06

2-bedroom PLOTS 151, 155, 159, 163, 167

Apartment type - Type G-03

1-bedroom PLOTS 108, 115, 122, 129, 136

Apartment type - Type G-04

2-bedroom PLOTS 109, 116, 123, 130, 137

Apartment type - Type G-05

1-bedroom PLOTS 111, 118, 125, 132, 139

Apartment type - Type G-05a

1-bedroom PLOTS 110, 117, 124, 131, 138

Apartment type - Type G-06

2-bedroom PLOTS 112, 119, 126, 133, 140

Apartment type - Type G-07

2-bedroom PLOTS 120, 127, 134, 141



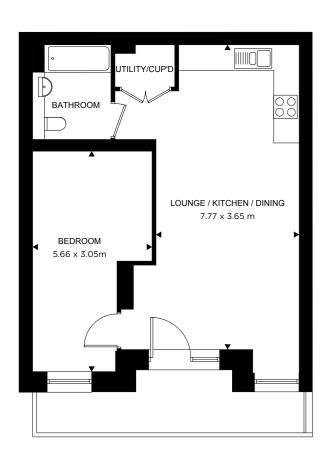
A home with personality

A home with personality

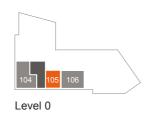
Type F-01

1-bedroom (PLOT 105)

Ground floor



Total Area	55m²
Bedroom 1	5.66m x 3.05m
Lounge/Kitchen/Dining	7.79m x 3.65m



Type F-06

2-bedroom (151, 155, 159, 163, 167)

Levels 1 - 5

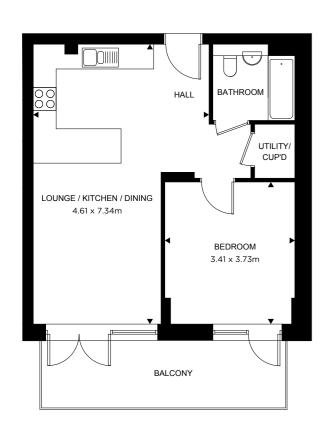


Plots and dimensions 19

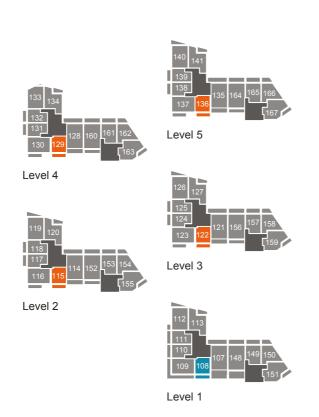
Type G-03

1-bedroom (PLOTS 108, 115, 122, 129, 136)

Levels 1 - 5



Total Area	50m ²
Bedroom 1	3.41m x 3.73m
Lounge/Kitchen/Dining	4.61m x 7.34m



Bedroom 2 75m²

Total Area

Type G-04

2-bedroom (109, 116, 123, 130, 137)

Levels 1 - 5



Level 1

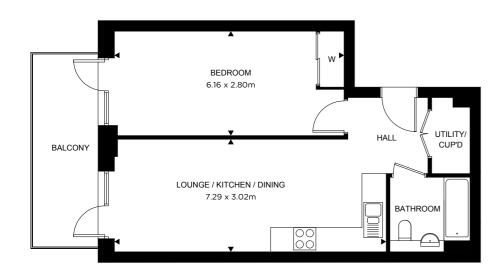
*balcony differs to plot 108 on level 1

^{*}balcony differs to plot 109 on level 1

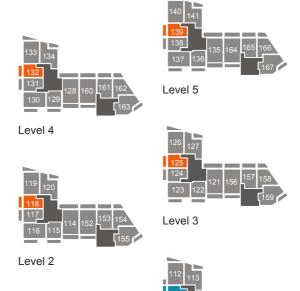
Type G-05

1-bedroom (PLOTS 111, 118, 125, 132, 139)

Levels 1 - 5



Lounge/Kitchen/Dining 7.29m x 3.02m Bedroom 1 6.16m x 2.80m Total Area 50m²



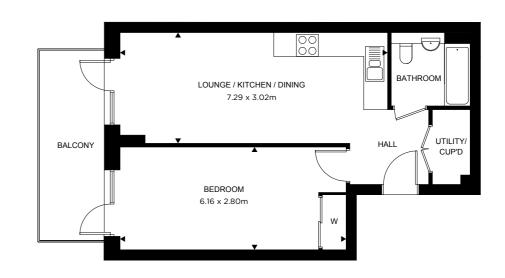
Level 1

22

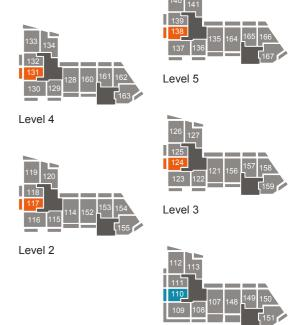
Type G-05a

1-bedroom (110, 117, 124, 131, 138)

Levels 1 - 5



Total Area	50m²
Bedroom 1	6.16m x 2.80m
Lounge/Kitchen/Dining	7.29m x 3.02m



Level 1

Plots and dimensions 23

^{*}balcony differs to plot 111 on level 1

^{*}Wardrobe location to be confirmed - please check with your sales host.

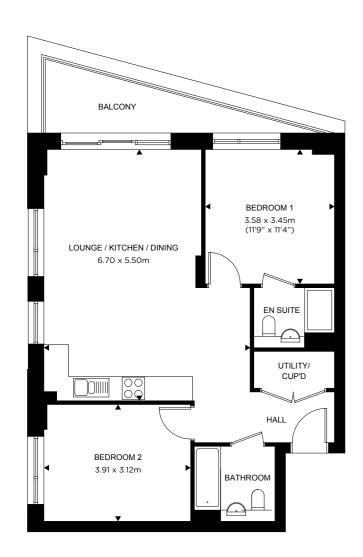
^{*}balcony differs to plot 110 on level 1 $\,$

^{*}Wardrobe location to be confirmed - please check with your sales host.

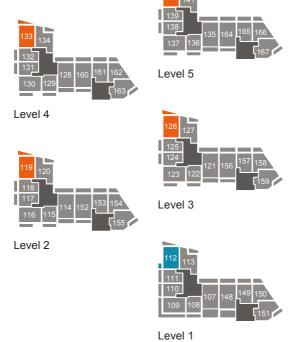
Type G-06

2-bedroom (PLOTS 112, 119, 126, 133, 140)

Levels 1 - 5



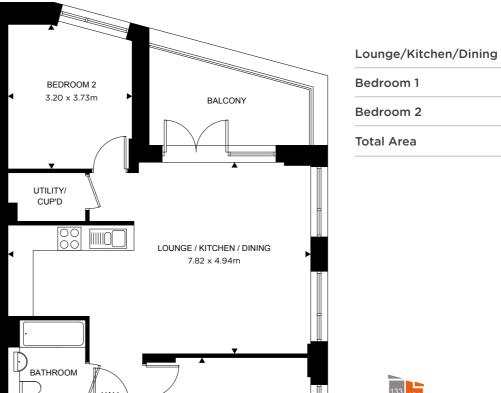
Lounge/Kitchen/Dining	6.70m x 5.50m
Bedroom 1	3.58m x 3.45m
Bedroom 2	3.91m x 3.12m
Total Area	73m²



Type G-07

2-bedroom (120, 127, 134, 141)

Levels 2 - 5



BEDROOM 1 4.25 x 3.45m

133 134 132 128 160 161 162 163	140 141 139 138 135 164 165 166 167 Level 5
Level 4 119 120 118 117 114 152 153 154 116 115 114 152 155	126 127 124 123 122 121 156 157 158 159 Level 3
Level 2	

7.82m x 4.94m

4.25m x 3.45m

3.21m x 3.73m

74m²

 $\ensuremath{^{*}\text{Wardrobe}}$ location to be confirmed - please check with your sales host.

Plots and dimensions 25

^{*}balcony differs to plot 112 on level 1

Why buy new

Your new home is a blank canvas, its ready for you to put your personality into it. Buying new gives you the opportunity to make it yours right from the start.

You're protected

Your home at Carlton Place will come with a tenyear NHBC warranty, giving you peace of mind.

Clean and green

Your new home is energy efficient and built to the latest environmental standards meaning you are not only looking after the planet you're looking after your pennies too.

Ready to move into

No repairs, no unexpected costs. Freshly painted and ready to go - all you need to do is get your keys, unpack and relax.

Award winning

We are proud of our award-winning homes, designed with your lifestyle in mind. We are passionate about creating unique spaces to live.

Get moving

As soon as your home is ready you can move in! No need to wait for a buyer to move out or worrying about a disruption to the buying chain



26 Why buy new 2

Own your home with shared ownership

Getting the keys to your first new home could be easier than you think with this popular government-backed scheme. If you've found the Persona home that is right for you, take the first steps to owning it with shared ownership.

This part-rent, part-buy scheme is an opportunity for first time buyers and those that do not currently own a home to get on the property ladder. It's an ideal stepping stone for aspiring homeowners who are unable to buy a home outright and would rather buy what they can afford, when they can afford it.

You start off buying a share in your new home on a leasehold basis and as time goes on, you can buy more shares when you can afford it; this process is called staircasing. The more shares you have in your home, the less rent you will pay until eventually you own your home outright and no longer pay rent to us.

You qualify for shared ownership if

- You don't currently own a home or have an interest in a home and can't afford to buy one outright
- You have at least a 5% mortgage deposit available for the percentage of the home you would like to buy
- Your combined household income is less than £80,000 or less than £90,000 in London
- You can afford the monthly mortgage, rent and service charge payments



Our guide to buying with shared ownership


With shared ownership you only buy between 25% and 75% of the value of your chosen home. You then pay a reduced rent on the remaining share of the home that you have not purchased.

Depending on your personal financial circumstances, your mortgage deposit could be as low as 5% of the value of the share that you purchase - a lot less than it would be if you were buying a home outright!



Step 1

Choose your property that qualifies for shared ownership



Step 2

Buy between 25% and 75% share of the property meaning less of a deposit up front



Step 3

Pay rent on the remaining share not owned by you

Buying with shared ownership

It's all in the detail

Kitchen

- Kitchen units featuring a sleek handle-less design finished in cashmere colour
- Laminate worktops and upstand finished in ipenema white colour
- Stainless steel 1 ^{1/2} bowl sink with draining board and chrome mixer tap
- Electrolux oven finished in brushed stainless steel
- Electrolux microwave oven
- AEG induction hob
- Electrolux pull out recirculating cooker hood
- Electrolux integrated fridge-freezer
- Electrolux integrated dishwasher
- Zanussi washer/dryer included in hallway cupboard

Bathroom and en-suites

- Bath with a shower mixer and bath screen in the main bathroom
- Large porcelain tiles to floor and walls finished in beige
- · Chrome heated towel rail
- Mirror fronted cabinet
- Feature storage shelf
- · Basin with chrome mixer tap
- WC with soft close seat

- En-suites included in two-bedroom homes feature:
- o Shower with chrome mixer tap
- o Beige floor and wall tiling
- o Mirrors in selected apartments
- o WC with soft close seat






^{*} Specifications are subject to change. Images are indicative only and may be of previous developments

Everything else

- Underfloor heating with individual thermostats in each room
- Amtico flooring to living areas and hallway
- Maize coloured carpet fitted to bedrooms
- Walls are painted white throughout
- Spot downlighting through living rooms and hallway

- Pendant lighting fitted to bedrooms
- Fitted wardrobes with mirrored doors in main bedroom in selected apartments
- Fibre connected to the building subscription to services at buyers' cost
- Digital TV roof mounted satellite dish for Freeview, Sky Q FM radio and DAB subscription to services at buyers' costs
- Audio/Visual entry system



Specification Specification

General Enquiries

T: 0800 030 8888

E: contactus@your**persona**home.com

Marketing Suite

Carlton Vale, Brent, NW6 5HH

Visit: yourpersonahome.com





The details shown in this brochure are a general outline for the guidance of intending purchasers, and do not constitute, nor constitute part of, an offer or contract. All images, descriptions, dimensions, references to measurements and other details used in this brochure are for illustrative purposes only and are given in good faith but any intending purchasers should not rely on them as statements or representations of fact but must satisfy themselves by inspection or otherwise as to their accuracy. Computer generated images are for illustrative purposes and individual features such as windows, render, bricks and other material colours may vary. All services and facilities may not be available on the completion of the property. Should you have any queries, please direct them through your legal representatives.

Persona it's your home - registered trade mark of Home Group Limited (charitable registered society no. 22981R). Home Group Developments Limited (registered in England Company no. 4664018) is a subsidiary of Home Group Limited.