

High Leigh Wilson Court

WILSON COURT, PICKING CLOSE, HODDESDON, HERTFORDSHIRE, E11 8GH

A brand new development of 2 bed apartments

available through Shared Ownership

ParadigmLiving




£ Prices from £110,250 (35% share)

% Share available 35%-75%

2 Bedroom Apartments



Paradigm are pleased to offer 8 new build apartments to the market, under the Shared Ownership Scheme. Located in the lovely Hertfordshire town of Hoddesdon & ideally situated just off the A10, just a short drive into the centre of Hoddesdon with a range of local amenities.





HIGH LEIGH BLOCK X KEY FEATURES

White bathroom suite with thermostatic shower

Carpet throughout bedrooms

Tiled flooring in bathroom & vinyl to living area, kitchen & hallway

Gas central heating

2 allocated parking spaces

Fully fitted kitchen with electric oven, induction hob, washer drier, fridge freezer & dishwasher



2 Bedroom Apartment Plot 19

KITCHEN / LIVING / DINING ROOM

25'3" x 12'1" 7.75m x 3.67m

BEDROOM 1

14'10" X 9'2" 4.56m x 2.84m

BEDROOM 2

11'2" X 7'2" 3.41m x 2.18m

BATHROOM CPD HALL CPD CPD KITCHEN / LIVING / **DINING ROOM BEDROOM 2 BEDROOM 1**





2 Bedroom Apartment Plot 20

KITCHEN / LIVING / DINING ROOM

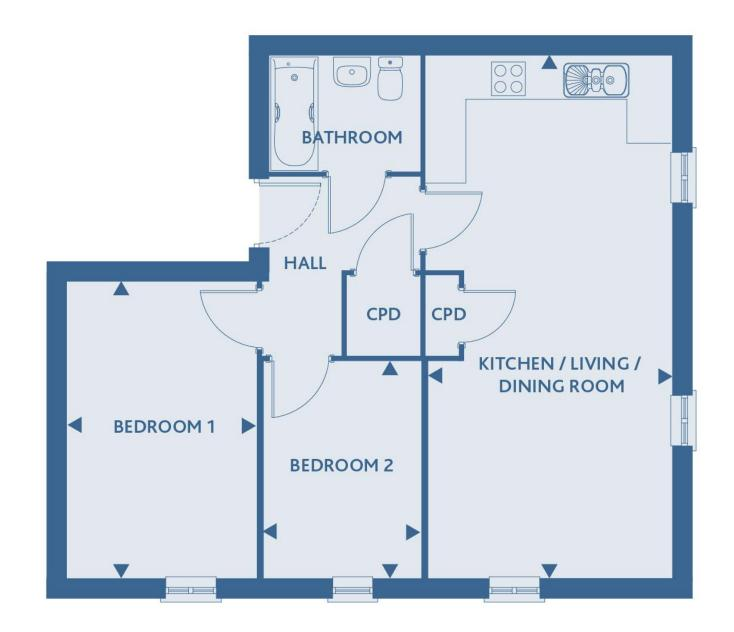
25'3" x 11 '11" 7.75m x 3.63m

BEDROOM 1

14'3" x 9'1" 4.34m x 2.81m

BEDROOM 2

10'6" x 7'8" 3.23m x 2.34m







2 Bedroom Apartment Plots 21 & 24

KITCHEN / LIVING / DINING ROOM

25'3" x 12 '7" 7.75m x 3.72m

BEDROOM 1

14'10" x 9'2" 4.56m x 2.78m

BEDROOM 2

11'2" x 7'2" 3.41m x 2.17m

BATHROOM CPD CPD KITCHEN / HALL LIVING / DINING CPD BEDROOM 2 **BEDROOM 1**





2 Bedroom ApartmentPlots 22 & 25

KITCHEN / LIVING / DINING ROOM

25'3" x 11'11" 7.75m x 3.63m

BEDROOM 1

14'3" X 9'1" 4.39m x 2.76m

BEDROOM 2

10'6" X 9'1" 3.23m x 2.39m

BATHROOM KITCHEN / HALL LIVING / DINING CPD **dPD** EN-SUITE **BEDROOM 1** BEDROOM 2 ▶◀





2 Bedroom ApartmentPlots 23 & 26

KITCHEN / LIVING / DINING ROOM

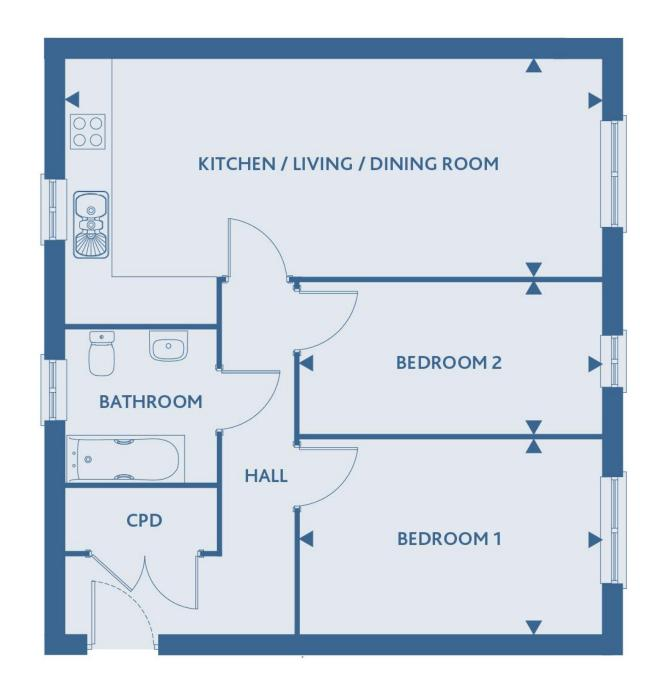
25'3" x 10'3" 7.75m x 3.17m

BEDROOM 1

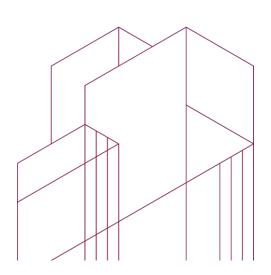
14'3" x 9'2" 4.38m x 2.17m

BEDROOM 2

14'3" x 7'2" 4.38m x 2.8m



SITE PLAN







For more information

0300 303 8046

www.paradigmliving.co.uk



