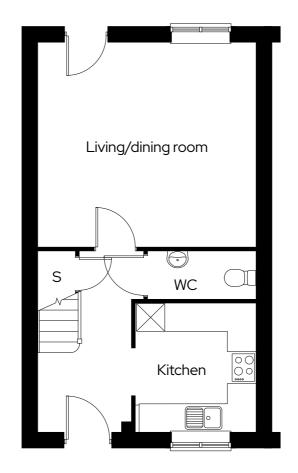
## Blaise Park **The Drayton**

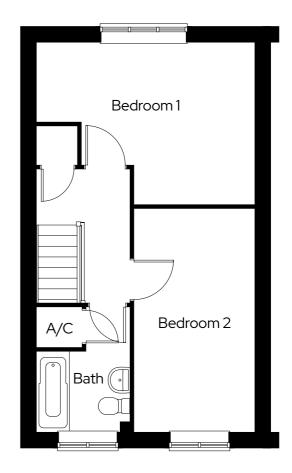
2 bedroom end terraced Plot 250\*, 253

2 🗁 1 📛 2 📾

#### Room

Kitchen	2.6m x 2.8m
Living/dining room	4.7m x 4.4m
Bedroom 1	4.7m x 3.5m
Bedroom 2	2.6m x 4.8m





\* Mirrored plot A/C Airing cupboard S Storage

Dimensions provided are for general guidance and are not intended to be used for carpet sizes, appliances, spaces or items of furniture. All dimensions are maximum.

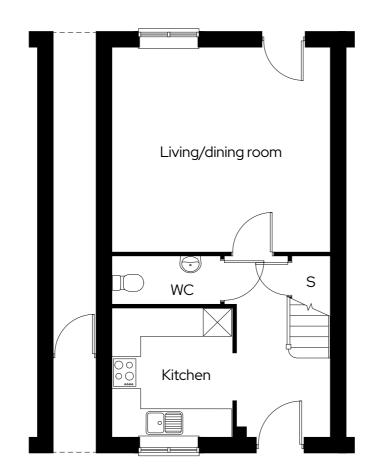
## Blaise Park **The Harwell**

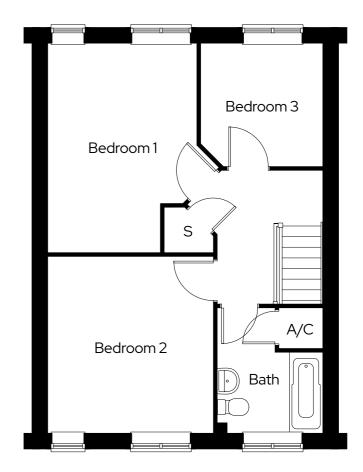
3 bedroom mid terraced Plot 251

3 🗁 1 📛 2 📾

### Room

Kitchen	2.6m x 2.8m
Living/dining room	4.7m x 4.4m
Bedroom 1	3.2m x 4.4m
Bedroom 2	3.5m x 3.8m
Bedroom 3	2.6m x 2.6m





A/C Airing cupboard S Storage

Dimensions provided are for general guidance and are not intended to be used for carpet sizes, appliances, spaces or items of furniture. All dimensions are maximum.

## Blaise Park

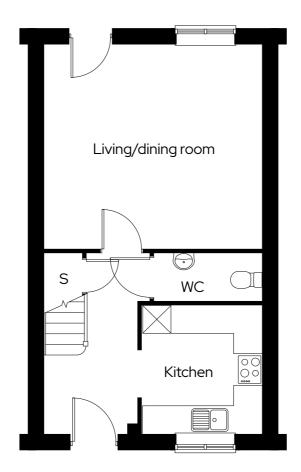
## The Steventon

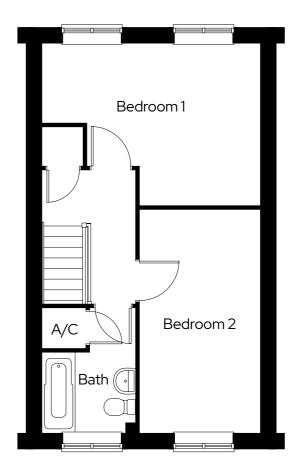
2 bedroom mid terraced Plot 252

2 🗁 1 📛 2 📾

#### Room

Kitchen	2.6m x 2.8m
Living/dining room	4.7m x 4.4m
Bedroom 1	4.7m x 3.5m
Bedroom 2	2.6m x 4.8m





A/C Airing cupboard S Storage

Dimensions provided are for general guidance and are not intended to be used for carpet sizes, appliances, spaces or items of furniture. All dimensions are maximum.

# Blaise Park **Site plan**

North



- The Drayton
  2 bedroom end terraced
- The Harwell
  3 bedroom mid terraced
- The Steventon
  2 bedroom mid terraced
- Parking spaces

Site layout and landscaping is indicative only and subject to change.

