Carter Meadows

LATCHINGDON, ESSEX

A collection of 2, 3 & 4 bedroom Shared Ownership houses

A home of your own



Contents

Welcome to Carter Meadows
Living at Carter Meadows
Local area
Site plan
Floor plans
Specification
Shared Ownership explained
A guide to owning your own home
About Legal & General Affordable Homes



Welcome to

Carter Meadows

Living at Carter Meadows, you'll have some of Essex's finest countryside on your doorstep and the charming town of Maldon close by. Yet the buzzing cities of Chelmsford and Southend-on-Sea are a quick drive away and the centre of London is within easy reach.

The attractive new development of high quality houses at Carter Meadows is your chance to put down roots in this idyllic location. Equipped with everything you need for contemporary living, they include the latest energy saving features to keep bills as low as possible.

Legal & General Affordable Homes is offering a unique opportunity to live at Carter Meadows through Shared Ownership. Thanks to this scheme, you can get on the property ladder with a lower deposit than is required to buy outright or with other buying schemes.

Living at Carter Meadows



Cleverly designed Attractive new homes built with your lifestyle in mind.



Sit back in style You'll immediately feel at home in the well-proportioned dining and living areas.



Express yourself The neutral décor invites you to add your own touches and create your own look.

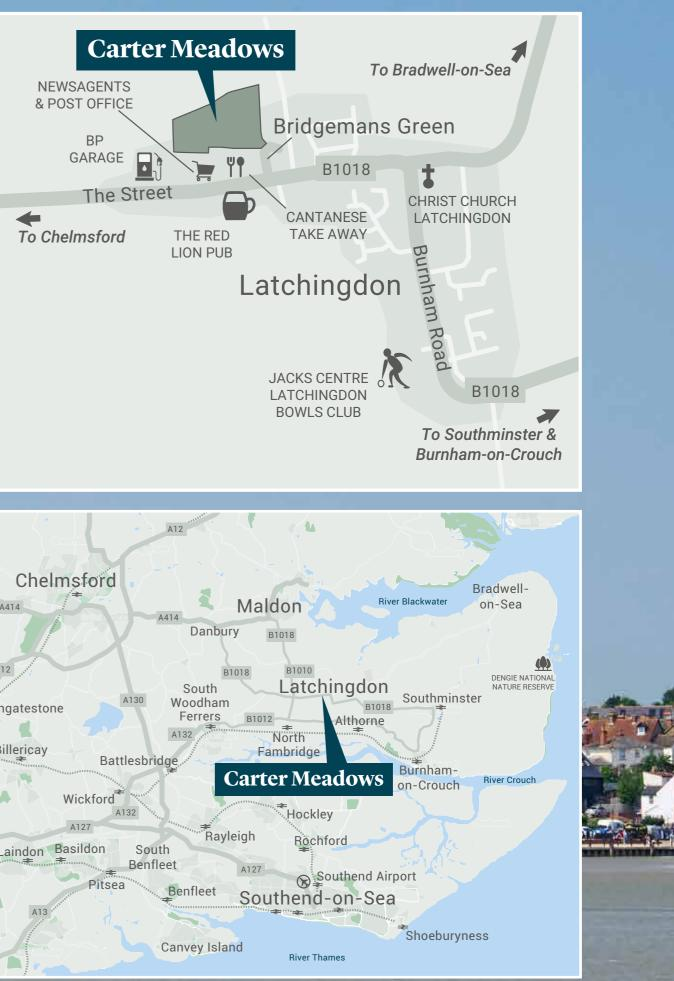
Perfect location Live surrounded by fields with the sea nearby and major towns in easy reach.

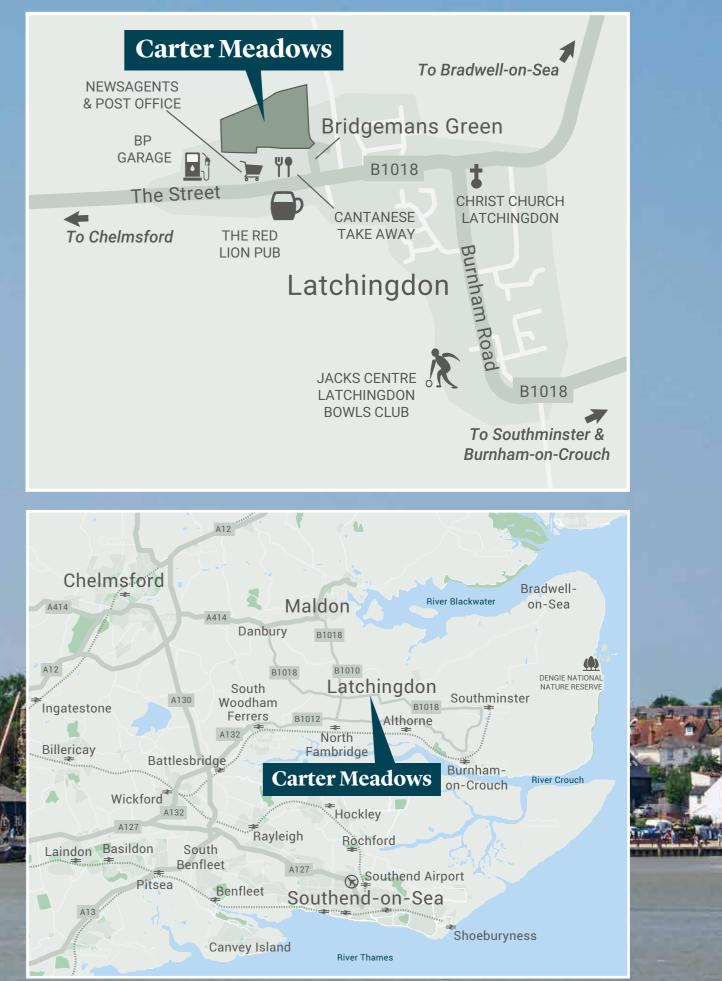
12 ALDINAS



Tranquil peninsula living

Everything you want is on hand











You're connected With so many places to enjoy

From Latchington it's easy to get to everywhere that matters. North Fambridge and Althorne Stations are both handy, with regular trains to London Liverpool Street, Stratford and Southend.

There are also excellent bus services. The journey to Maldon takes little more than ten minutes and continues all the way to Chelmsford, where you will find a cinema, restaurants, live theatre, music venues and all the facilities of a major town.

By road, it's easy to connect with the A12 - one of the main roads into Central London and out to the towns and countryside of East Anglia. The A12 also provides a convenient link with the M25 and the national motorway network. From Latchington, you can go anywhere.

Yet maybe the best form of transport when you live at Carter Meadows is to take a Brunch Cruise aboard one of the vintage barges that depart from Malden Quay, enjoying the quiet beauty of the River Blackwater.



By Car

North Fambridge Railway Station 3.0 miles

> Promenade Park 4.6 miles

Plume Academy Secondary School 5.6 miles

Morrisons Supermarket 5.6 miles

Marconi Sailing Club 6.4 miles

Aldi Supermarket 7.4 miles

Bond Street Retail Centre 13.7 miles

Southend Airport 19.8 miles



By Train From North Fambridge station and Wickford Station*.

> Wickford 15 mins

Southminster 16 mins

Southend Airport* 22 mins

Southend Victoria* 25 mins

> Stratford* 34 mins

Romford* 41 mins

London Liverpool Street* 58 mins



By Foot

DJ Stores Convenience Store 10 meters

> The Red Lion 50 meters

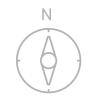
Latchingdon C of E Primary School 0.3 miles

> King Georges Field 0.3 miles

> > Holly's Diner 0.5 miles

Jacks Centre Bowls Club 0.6 miles

Site Plan





Two Bedroom Houses

Type J

Plot No. 22 & 33⁺

Front Elevation

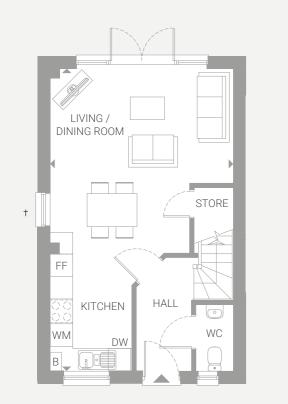
Two Bedroom Houses

Type D

Plot Nos. 38*, 40 & 41









Ground Floor

FF - FRIDGE/FREEZER B - BOILER DW - DISHWASHER WM -WASHING MACHINE



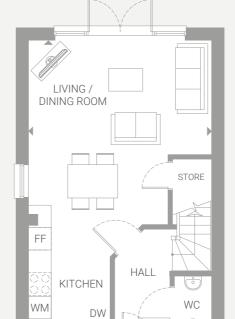
First Floor

[†] Plot 33 is detached with a single garage No side windows

Dimensions TOTAL AREA: 77.5 SQ M 834.6 SQ FT Length Width Length Width Living/Dining/Kitchen 8.00m x 4.85m 26' 3" x 15' 11" 3.28m x 3.03m 10' 9" x 9' 11" Bedroom 1 4.85m x 2.71m 15' 11" x 8' 11" Bedroom 2







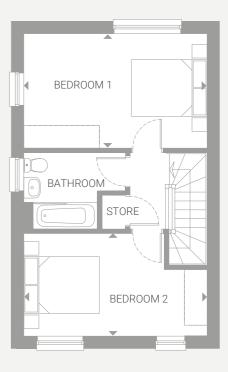
Ground Floor

Key FF - SPACE FOR FRIDGE/FREEZER B - BOILER DW - DISHWASHER WM -WASHING MACHINE

	Length	Width	Length	Width
Living/Dining/Kitchen	8.00m x	4.85m	26' 3" x	15' 11"
Bedroom 1	4.85m x	3.03m	15'11";	k 9' 11"
Bedroom 2	4.85m x	2.71m	15'11";	k 8′ 11″

Key





First Floor



* Plot 38 is handed to the plan drawn

Two Bedroom Houses

Туре К

Plot No. 23 & 39*



Front Elevation



Ground Floor

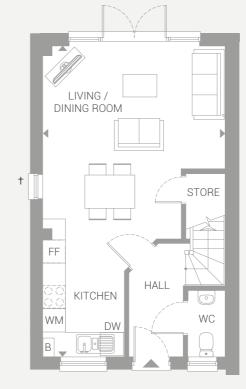


First Floor

Two Bedroom Houses Type G



Front Elevation



Ground Floor

4.82m x 2.71m 15' 10" x 8' 11"

Key FF - FRIDGE/FREEZER B - BOILER DW - DISHWASHER WM -WASHING MACHINE

|--|

	Length	Width	Length	Width
Living Room	5.43m >	(2.96m	17' 10"	x 9′ 9″
Kitchen/Dining Room	3.95m x	(3.00m	12' 11"	x 9′ 10″
Bedroom 1	3.86m >	(2.95m	12′ 8″ x	9' 8"
Bedroom 2	3.36m >	(3.00m	11′0″ x	9' 10"



* Plot 39 is detached and has a slightly different elevation to the example above



Bedroom 2

FF - FRIDGE/FREEZER B - BOILER DW - DISHWASHER WM -WASHING MACHINE

Dimensions	TOTA	AREA:	79.3 SQ N	M 853.7	' SQ FT
		Length	Width	Length	Width
Living/Dining/Kitc	hen	8.22m :	k 4.82m	27' 0" x	15' 10"
Bedroom 1		3.25m :	k 3.25m	10′ 8″ x	10' 8"

14

Plot Nos. 3[†], 5, 7, 9, 27[†], 29, 31 & 36^{*}



First Floor

* Plot 36 has a single garage ⁺ Windows to plots 3 & 27 only

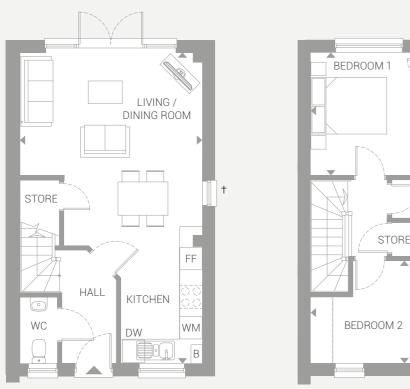


Two Bedroom Houses

Туре Н

Plot Nos. 4, 6, 8, 10, 28, 30, 32 & 37[†]

Front Elevation



Ground Floor

First Floor

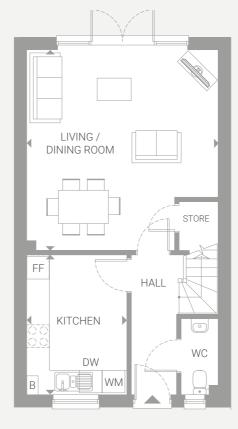
Three Bedroom Houses



Plot Nos. 24 & 44



Front Elevation



Ground Floor

Key

FF - FRIDGE/FREEZER B - BOILER DW - DISHWASHER WM -WASHING MACHINE

Dimensions TOTAL AREA: 81.5 SQ M 877 SQ FT Length Width Length Width Living/Dining/Kitchen 8.45m x 4.82m 27' 9" x 15' 10" 3.25m x 3.25m 10' 8" x 10' 8" Bedroom 1 4.82m x 2.94m 15' 10" x 9' 8" Bedroom 2



ENSUITE

BATHROOM

• †

⁺ Window to plot 37 only

Dimensions	TOTAL AREA:	92.5 SQ M	996.2	SQ FT
	Length	Width	Length	Width
I (D D	F 00		171 51	1015

Key

Living/Dining Room	5.30m x 5.01m	17' 5" x 16' 5"
Kitchen	3.70m x 2.65m	12' 2" x 8' 8"
Bedroom 1	3.50m x 3.36m	11' 6" x 11' 1"
Bedroom 2	3.91m x 2.65m	12' 10" x 8' 8"
Bedroom 3	2.83m x 2.30m	9' 3" x 7' 7"



First Floor

FF - FRIDGE/FREEZER B - BOILER DW - DISHWASHER WM - WASHING MACHINE







Three Bedroom Houses

Type C

Plot No. 11



Front Elevation



Ground Floor

First Floor

BATHROOM

BEDROOM 2 BEDROOM 3

BEDROOM 1

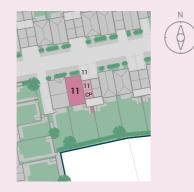
STORE

Key

FF - FRIDGE/FREEZER B - BOILER DW - DISHWASHER WM -WASHING MACHINE

Dimensions TOTAL AREA: 92 SQ M 992 SQ FT

	Length	Width	Length	Width
Living/Dining Room	5.30m >	< 5.05m	17' 5" x	16' 7"
Kitchen	3.70 x 2	2.65m	12′ 2″ x	8' 8"
Bedroom 1	5.05m >	(3.36m	16′ 7″ x	11'1"
Bedroom 2	3.91m >	(2.65m	12' 10"	x 8' 8"
Bedroom 3	2.83m >	(2.28m	9′ 3″ x 7	7' 6"

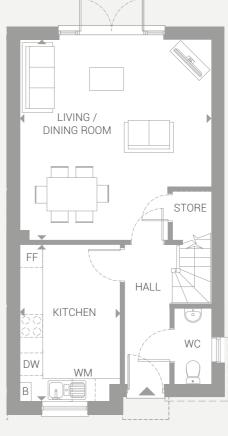


Three Bedroom Houses Type CV1





Front Elevation



Ground Floor

Key

FF - FRIDGE/FREEZER B - BOILER DW - DISHWASHER WM -WASHING MACHINE

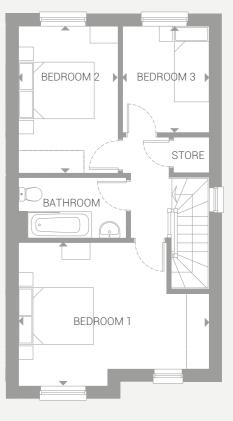
Dimensions TOTAL AREA: 94.7SQ M 1,019.2 SQ FT

	Length	Width	Length	Width
Living/Dining Room	5.30m >	k 5.07m	17' 5" x	16' 8"
Kitchen	4.15m x	x 2.65m	13′ 7″ x	8' 8"
Bedroom 1	5.07m >	k 3.81m	16′ 8″ x	12' 6"
Bedroom 2	3.91m x	k 2.65m	12' 10"	x 8′ 8″
Bedroom 3	2.83m >	k 2.30m	9′ 3″ x 7	" 7"



Plot No. 12





First Floor



Three Bedroom Houses

Type P

Plot Nos. 34, $35^* \& 43^{\dagger}$

Four Bedroom Houses Type N

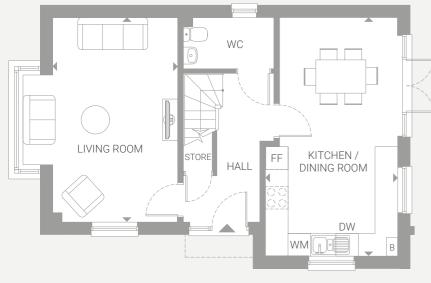
Plot Nos. 26, 46*, 49 & 51





Front Elevation





Ground Floor

6.31m x 3.50m 20' 8" x 11' 6" 3.67m x 3.13m 12' 0" x 10' 3"

3.35m x 3.33m 11' 0" x 10' 11"

3.50m x 2.52m 11' 6" x 8' 3"

Key

FF - FRIDGE/FREEZER B - BOILER DW - DISHWASHER WM -WASHING MACHINE

Dimensions	TOTAL AREA:	106.9 SC	QM 1,1	50.4 SQ FT
	Length	Width	Length	Width
Living Room	5.41m	x 3.30m	17'9">	< 10' 10"

	43 43
34 34	35 35
34	35

* Plot 35 is handed to the plan drawn ⁺ Plot 43 has a single garage

N

0

Key

Bedroom 3

Bedroom 4

FF - FRIDGE/FREEZER B - BOILER DW - DISHWASHER WM -WASHING MACHINE

Dimensions TOTAL	_ AREA: 11	4 SQ M	1,226.7	SQ FT
	Length \	Width	Length	Width
Living/Dining/Kitchen	9.80m x {	5.30m	32' 2" x	17' 5"
Utility	1.93m x ⁻	1.85m	6′ 4″ x 6	' 1"
Bedroom 1	3.37m x 3	3.23m	11′ 1″ x	10' 7"
Bedroom 2	2.88m x 2	2.82m	9′ 5″ x 9	' 3"

3.37m x 2.60m 11' 1" x 8' 7" 3.37m x 2.57m 11' 1" x 8' 5"

Kitchen/Dining Room

Bedroom 1

Bedroom 2

Bedroom 3

20

* Plot 46 is handed to the plan drawn



Four Bedroom Houses

Four Bedroom Houses Type M

Type Q

Plot Nos. 42 & 48



FF - FRIDGE/FREEZER B - BOILER DW - DISHWASHER WM -WASHING MACHINE TD - TUMBLE DRYER

BEDROOM 2

BEDROOM 1

First Floor

BEDROOM 4

STORE

Dimensions TOTAL AREA: 145 SQ M 1,561.3 SQ FT

	Length	Width	Length	Width
Kitchen/Breakfast Room	6.19m >	(3.18m	20' 4" x	10' 5"
Living Room	5.31m >	(3.95m	17' 5" x	12' 11"
Dining Room	3.95m >	(3.00m	12' 11"	x 9' 10"
Bedroom 1	3.95m >	(3.71m	12'11"	x 12' 2"
Bedroom 2	3.95m >	(2.75m	12' 11"	x 9' 0"
Bedroom 3	3.18m >	(3.07m	10′ 5″ x	10' 1"
Bedroom 4	3.18m >	(2.89m	10′ 5″ x	9' 5"

FF - FRIDGE/FREEZER B - BOILER DW - DISHWASHER WM -WASHING MACHINE

Dimensions TOTAL AREA: 124 SQ M 1,335.3 SQ FT

	Length Width	Length Width
Living Room	4.14m x 4.12m	13' 7" x 13' 6"
Kitchen / Dining Room	4.77m x 4.14m	15' 8" x 13' 7"
Study/Playroom	3.50m x 3.03m	11' 6" x 9' 11"
Bedroom 1	4.13m x 2.60m	13' 7" x 8' 5"
Bedroom 2	3.50m x 3.20m	11' 6" x 10' 6"
Bedroom 3	4.00m x 2.55m	13' 2" x 8' 4"
Bedroom 4	2.97m x 2.52m	9′ 9″ x 8′ 3″





Plot Nos. 25, 45*, 47, 50* & 52







Specification

Kitchen

- Contemporary shaker style kitchen with chrome handles, soft close and LED under unit lighting
- Laminate worktops with upstand
- Stainless steel $1^{1/2}$ bowl sink with chrome mixer tap
- Hoover gas hob with stainless steel splashback and cooker hood
- Hoover integrated single electric oven
- Hoover integrated fridge freezer
- Hoover integrated dishwasher
- Hoover integrated washing machine when in kitchen
- Hoover freestanding washing machine when in utility

Cloakroom

- Contemporary Roca white toilet with soft close seat and pedestal basin
- Roca mixer tap to basin
- Splashback tiling to basin
- Extractor fan

Bathroom & Ensuite


- Contemporary Roca sanitaryware including white toilet with soft close seat and pedestal basin
- Roca mixer tap to basin
- Thermostatic bath/shower mixer over bath
- Thermostatic shower valve to ensuite
- Bath screen
- White shower tray and shower enclosure with chrome frame
- Porcelanosa large format tiles, full height to bath and shower enclosure with splashback tiling to basin
- Extractor fan

Flooring

- Amtico wood effect flooring to ground floor, bathroom and ensuite
- Carpet to stairs, landing and bedrooms

Heating & Electrical

- Ideal Logic gas combination boiler
- Contemporary white radiators
- Chrome heated towel rail to bathroom and ensuite
- LED downlights to kitchen, bathroom, cloakroom and ensuite
- Pendant light fitting to all other areas



- Chrome sockets and switches to the kitchen
- White sockets and switches throughout except Kitchen
- Smoke, heat and carbon monoxide detectors
- TV point in living room
- Telephone point in living room
- Shaver socket to bathroom and ensuite
- Light to front and rear elevations
- Door bell

General


- UPVC double glazed grey windows with grey finish internally
- Internal walls and woodwork painted white
- White internal doors with satin chrome brassware
- 10 year Premier Building Warranty

External

- Parking space/s available to all houses*
- Garage to include power and lighting
- Turf to rear garden
- 1.8m timber fencing to garden
- Outside tap
- Paved patio area
- Shed to rear garden where plot does not have
- a garage

We take every care to ensure that the correct information is provided. The company employs a policy of continuous improvement and reserves the right to alter or amend the specification at any time and is subject to change. Details are correct at the time of going to print.

* Parking spaces may vary, please see site plan or speak to our sales team for further information.



Shared Ownership Explained

Your essential guide to all things Shared Ownership with Legal & General

Shared Ownership could be your step onto the property ladder. This home ownership scheme allows you to buy a share in your home and rent the remaining share. Over time, you can buy more shares in your home until you own the full 100%.

How does Shared Ownership work?

The Shared Ownership scheme is simple, you buy an initial share of between 40% and 75% (depending on the development) of the home's full value and pay a subsidised rent on the remainder. You may purchase further shares (up to 100%) as your circumstances change.

Your annual rent is charged at 2.75% of the residual value of your home, which is reviewed annually each April. This is capped at RPI (Retail Price Index) from September of the previous year + 0.5%.

Am I eligible for Shared Ownership?

If you earn or have a household income up to a maximum of £80,000 (or £90,000 in London) per annum, you could be eligible. You can also use Shared Ownership to buy alone or with another person as long as your joint incomes don't exceed the maximum earnings bracket.

Some developments have eligibility or prioritisation requirements around where you live and/or work. Please speak to our Sales Consultant for further information.

What other charges will be payable?

Your home will be subject to a management fee - this is a fee payable monthly to cover the administrative costs of Legal & General Affordable Homes and our Management Provider. You will also be charged for the Buildings Insurance required to cover your home. Finally, all homes pay an Estate Charge which contributes to the maintenance of the wider estate, play areas or unadopted roads etc.

Can I buy additional shares in the property?

Yes you can. This is known as 'staircasing'. You can staircase in annual 1% increments during the first 15 years of your lease, this is calculated based on the initial purchase price adjusted in line with HPI (House Price Index), or you can staircase in larger proportions (over 5%) with a RICS valuation. You can staircase to 100% ownership.

Is it cheaper than renting?

Shared Ownership can be cheaper than renting privately as the mortgage cost and low rent usually add up to less than the equivalent rental payments to a landlord.

What if I already have a home?

If you already own a property you would need to have confirmed the sale of your home when you apply to buy via Shared Ownership.

Your application would be assessed based on your housing need for you to be considered for Shared Ownership.


Will I need a deposit?

Yes you still need a deposit, but only on the percentage of the property you are buying. Mortgage deposits are typically 5% or 10% of the share value.

For more frequently answered questions go to **www.landgah.com/faq**

We're here to help

If you're interested in viewing or applying for a property, or if you simply have some more questions around Shared Ownership, visit www.landgah.com



Breakdown example of a new home at Carter Meadows



BUY A 40% - 75% SHARE OF THE PROPERTY

INITIAL DEPOSIT OF 5% 0R 10%

For a full breakdown of costs, please speak to one of our Sales Consultants.

Buying more shares

STAIRCASE YOUR WAY TO OWNING **100%**

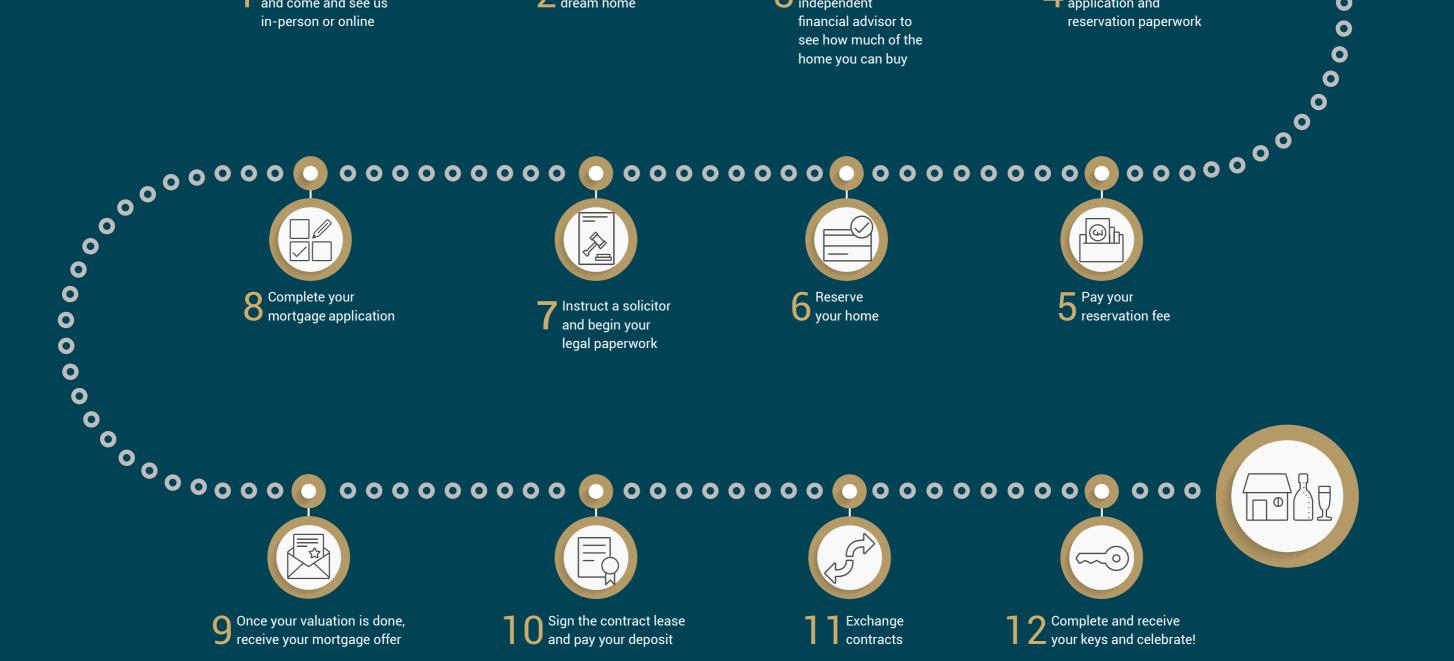


When you buy more shares in your home, your home is re-valued and you buy the shares at the current market value, at the time you are buying the shares. You can staircase up to **100% ownership**.

A step by step guide to owning your own home

Find a Legal & General Shared Ownership property you'd like to buy and follow our step by step guide to turn your home-buying dreams into reality.









People come first. It's been the Legal & General way for almost 200 years.

Legal & General began in a coffee house on London's Chancery Lane back in 1836. Almost 200 years later we are investing in new homes for all ages, social groups and housing tenures.

The shortage of housing in the UK, and high deposits required to buy a property outright, mean many people can't afford a new home. Our mission is to better people's lives by offering opportunities to those who need a helping hand. Whether it's a first-time buyer, young couple or growing family, it's important that everyone has a safe and secure space to call their own.

Our mission is to become the leading private affordable housing provider in the UK and to make a positive difference to the affordable housing sector. As a company, we have never stopped moving forward, but our position of being a byword for reliability, integrity and trust, is one we will never move from. That's why our key principles underpin everything we do:

Ţ

Quality We aim to bring you the best possible experience in every aspect of your new home. That's in location, design, finishes, environment and, above all, value.



Customer Service We're committed to providing first-class customer service, from the moment you arrive to when you open the door of your new home.



Sustainability We work to minimise the environmental impact of what we do. That means reducing carbon emissions, using renewable materials and following sustainable design and building processes.

Carter Meadows

BRIDGEMANS GREEN, LATCHINGDON, ESSEX CM3 6JR

Call to book an appointment

O1621 220 252

[ᇑ] landgah.com/carter-meadows



We take every care to ensure that the correct information is given. We hope you find it useful, however complete accuracy is not guaranteed and the information is expressly excluded from any contract. The floor plans provided are intended to only give a general indication of the proposed floor layout and are not drawn to scale. Measurements are given to the widest point, are approximate and are given as a guide only. All measures and areas may vary within a tolerance of 5%. Do not use these measurements for appliance spaces or items of furniture. Kitchen, utility layouts and bathroom may differ to build. Unless specifically incorporated in writing into the sales contract the specification is not intended to form part of any contract or warranty. We would like to point out that the computer-generated images, floor plans, sizes, specification and any other layouts are for guidance only.