

The Pastures

LOWER STONDON

A stylish collection of shared ownership homes for sale



uton

Chiltern Hills





The best of both in Lower Stondon

Enjoy a relaxed rural lifestyle, stay connected to town and city

The Pastures is a welcoming new community in Lower Stondon, next to the village's sweeping recreation ground and neighbouring fields. Set in the beautiful Bedfordshire countryside, these brandnew homes also have easy access to several towns and cities, including Hitchin, Letchworth, Luton, Milton Keynes, Cambridge and London.

We have 30 homes for sale at The Pastures, all thoughtfully designed to blend with their rural setting and available to buy on a more affordable shared ownership basis (see page 29 for details). With six 2-bedroom houses, 18 3-bedroom houses and six 4-bedroom houses, there's a home for you here whether you're buying as a couple or a small or growing family. And with spacious, flexible layouts and stylish, neutral finishes, they're ready for you to get settled and create your own look from day one.

Lower Stondon is on the edge of the glorious Chiltern Hills Area of Outstanding Natural Beauty. And having wide open countryside on the doorstep makes The Pastures a great place to slow down and enjoy life at a more relaxed pace. But easy transport links mean you don't have to leave town and city behind.

Arlesey train station is just five miles away and offers trains direct to London St Pancras taking just 39 minutes. Major road links such as the A1, A6 and M1 are also close by, so getting around for both work and play is straightforward from The Pastures.

Your welcoming country home



Settle down with shared ownership at The Postures

A more affordable way to buy your dream home

Everyone should have the opportunity to find a home they love, and shared ownership could be the answer for you. It's a great way to get on the property ladder and offers a real alternative to renting.

Homes at The Pastures are available to buy using the government's shared ownership scheme. It's another way to buy your home where you buy a percentage and pay rent on the rest. Homemade Homes own part of it - but you're living there, you decorate it, and you decide when to sell. Buying a percentage means you'll need a smaller deposit and a smaller mortgage. You can start by buying a share of between 25% to 75%. Once you've moved in, you can carry on buying more shares – if you choose to and can afford it – until you own your home 100%.

We offer an extensive range of shared ownership homes across the country, and have helped families, couples and people buying alone to find the right home for them. From apartments to detached houses, from Surrey to Yorkshire, we can help you find what you're looking for.

Visit homemadehomes.com/information/ or speak to our sales team to find out more about shared ownership.



Perfectly positioned in the **Bedfordshire Countryside**

The Pastures puts all you need within a walk, a cycle or a quick drive





Thoughtfully designed, energy-efficient homes with high-quality finishes



Asda, Sainsbury's and Waitrose supermarkets within a 15-minute drive



Lots of popular restaurants, bars and cafés in Hitchin and Letchworth

Travel times are approximate. Source, nationalrail.co.uk and google.com/maps

Live the dream in Lower Stondon

Retreat to the Bedfordshire countryside near historic Hitchin

These thoughtfully designed homes, are tucked away on the edge of Lower Stondon, a small Bedfordshire village close to the larger village of Henlow Camp. It's a peaceful setting that gives an opportunity to enjoy rural tranquillity and a close-knit community, and yet have several towns and cities a convenient drive away.

Stondon village hall sits at the heart of the community and hosts a wide range of sessions, including dance, pilates and fitness classes and meetings for Scouts, Rainbows and the Women's Institute. Within a mile, there are handy amenities such as a convenience store, doctor's surgery, pharmacy, post office, veterinary hospital and golf club.



Images from left to right: Cambridge Denham Lock Grand Union Canal at Denham in Colne Valley Regional Park, Knebworth House Woburn Safari Park







The ancient market town of Hitchin is just a 12-minute drive from The Pastures. A vibrant place to shop and meet up with friends, it hosts many events throughout the year – from ghost walks to jazz jam to an annual food festival.

You can also be in Letchworth, the world's first garden city, within a 20-minute drive. It has a thriving arts scene, an eclectic mix of great eateries and lots of green space to enjoy, including the Garden City Greenway, which circles around the town.

Other attractions in the area include Woburn Safari Park, Knebworth House and Standalone Farm. And if you feel like a change of scene, you can be in Cambridge in around 50 minutes, Colne Valley Regional Park in less than an hour and Southend-on-Sea in around an hour and a half.

All life's must-haves, close at hand



Sports

Hitchin Swimming Centre boasts a heated outdoor lido with a sun terrace as well as an indoor pool. Archers Gym, on the same site, hi-tech equipment and a wide range of classes, plus a sauna and steam room.

Hitchin Swimming Centre – 5.2 miles

Culture

HATS Drama Group in Henlow puts on amateur productions throughout the year and Benslow Music in Hitchin welcomes musicians of all ages and abilities to develop their creativity. Hitchin also has three much-loved theatres staging a wide variety of shows.

The Factory Playhouse – 6.1 miles





Eat & drink

In Hitchin, high street favourites including Pizza Express and Pitcher & Piano rub shoulders with independent eateries such as Turkish restaurant Mevan and BBQ bar Craft & Cleaver. Closer to The Pastures, is Chinese Restaurant Bamboo Tree and the bistro at Mount Pleasant Golf Club.

Bamboo Tree – 0.5 miles



Shopping

Hitchin is home to well-known names such as Next and Boots, as well as many local boutiques, delis and stores tucked down arcades, winding streets and around the marketplace. Hitchin's popular market runs along the River Hiz and features general and specialist markets such as street food evenings.



Stondon Local Store – 0.3 miles



Travel times are approximate. Source, nationalrail.co.uk and google.com/maps

Shared Ownership

Great outdoors

The Pastures sits next to Lower Stondon's large recreation ground. A short cycle away, Pegsdon Hills offer some of the best views of the county and are a great place to spot deer, skylarks, glow-worms, bats and more. While Hitchin Lavendar creates a stunning location for summer walks and picnics.

Pegsdon Hills and Hoot Bit Nature Reserve – 4.9 miles



Family

The Pastures is just at 4-minute walk from Stondon Lower School, which has a good Ofsted rating, and there are two nurseries in the village for pre-schoolers. For older offspring, there are several good secondary schools within a 10-minute drive.

Stondon Lower School - 0.2 miles



Great connections

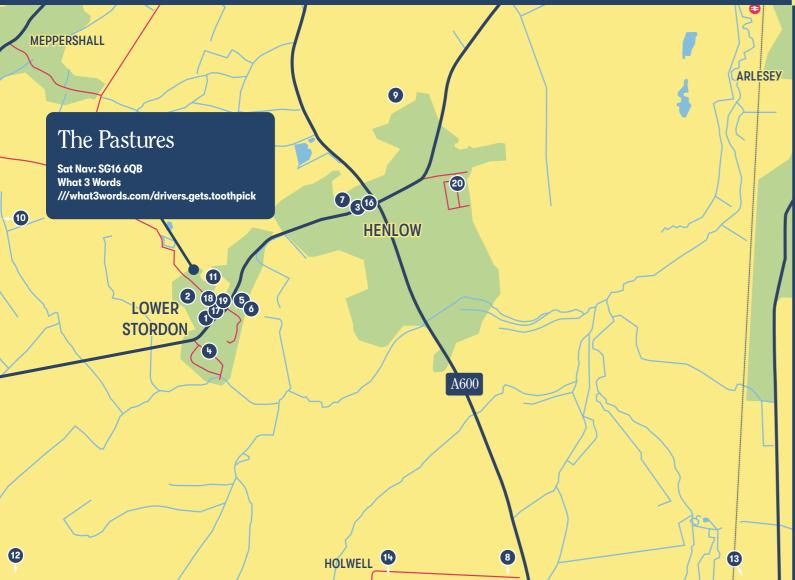
A village community with swift links to towns and cities

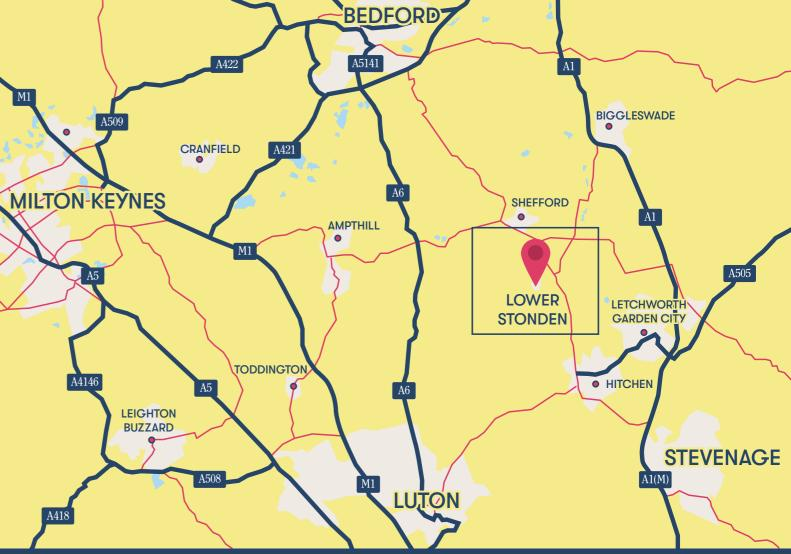
The Pastures is nestled in the countryside, surrounded by fields, woodland and meadows. But it's also just 5 miles from Arlesey train station, where trains leave for London St Pancras every hour and take just 39 minutes. Arlesey also offers direct trains to Peterborough for fast connections to the North and the Midlands.

The A6 and A1 are both just over 6 miles from The Pastures for fast journeys up north and down to London. And the M1 is around 12 miles away, opening up a speedy route to the Midlands. There's a bus stop a 6-minute walk from The Pastures with routes to Henlow Camp and other towns and villages. For foreign trips, you can be at Luton Airport in less than half an hour and Eurostar trains from St Pancras go to Paris, Amsterdam and more.

- 1. Stondon local store
- 2. Savin Nurseries Garden Centre
- 3. Henlow Pharmacy and Post Office
- 4. Bamboo Tree
- 5. Fairway Bar & Bistro
- 6. Mount Pleasant Golf Club
- 7. Stondon BMX track
- 8. Hitchin Swimming Centre
- 9. Henlow Golf Club
- 10. Wrest Park Manor House

- 11. Lower Stondon recreation ground
- 12. Pegsdon Hills and Hoot Bit Nature Reserve
- 13. Hitchin Lavendar
- 14. Oughtonhead Common Nature Reserve
- 15. Lower Stondon Surgery
- 16. Henlow Veterinary Hospital
- 17. Stondon Lower School
- 18. Stondon Stompers
- 19. Flying Start Children's Centre
- 20. Merry Poppets Nursery Henlow







By car from The Pastures

Hitchin	12 minutes
Letchworth Garden City	19 minutes
Bedford	27 minutes
Luton	27 minutes
Luton Airport	45 minutes
Milton Keynes	45 minutes
Watford	45 minutes
Cambridge	48 minutes
Northampton	58 minutes
Peterborough	1hr
London	1hr 30 mins
Southend-on-sea	1hr 31 mins

[Sources: *google.com/maps. Times shown are approximate and subject to traffic. **thetrainline.com. Times shown are for one of the fastest travel times – average journeys may be longer.]



By train from Arlesey

Hitchin	5 minutes
Stevenage	12 minutes
Finsbury Park	32 minutes
Peterborough	39 minutes
London St Pancras International	39 minutes
City Thameslink	46 minutes
London Blackfriars	48 minutes
London Bridge	54 minutes

The Pastures Development Layout







/// what3words.com/backup.contexts.widely

Monarch

2 bedroom houses

Plots 9, 10*

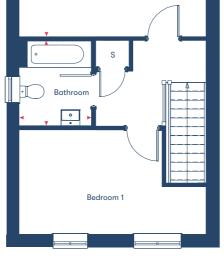


Swallowtail

3 bedroom houses Plots 4, 5*



Ground Floor



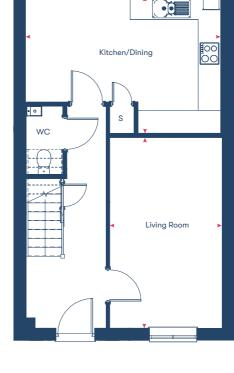
Bedroom 2

First Floor

	79 m ²	79m ²		
Bathroom	2.29m x	1.96m		
Bedroom 2	2.80m x	4.99m		
Bedroom 1	2.80m x	4.99m		
Living Room	3.23m x	4.99m		
Kitchen/Dining	4.70m x	2.77m		

*Plots marked with an asterisk are mirrored versions of the floor plan shown.

Disclaimer: Room dimensions if shown are subject to change and are for guidance only. Whilst we endeavour to make our property details accurate and reliable these particulars are set out as a general outline only for the guidance of intended purchasers or lessees and do not constitute as a full or part offer or contract. Other details are given without responsibility and intending purchasers or tenants should not rely on them as statements or representations of fact but must satisfy themselves by inspection or otherwise as to the correctness of them. The purchaser is advised to obtain verification from their Solicitor or Surveyor to their own satisfaction.



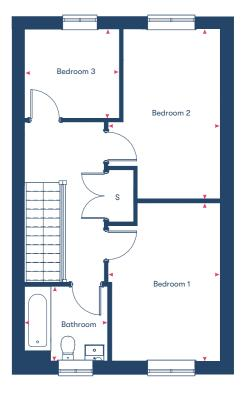
Ground Floor

	93	93m ²		
Bathroom	2.02m	x	2.25m	
Bedroom 3	2.40m	x	2.55m	
Bedroom 2	4.54m	x	2.59m	
Bedroom 1	4.22m	x	2.89m	
Living Room	5.07m	x	2.99m	
Kitchen/Dining	3.68m	x	5.22m	

*Plots marked with an asterisk are mirrored versions of the floor plan shown.

Disclaimer: Room dimensions if shown are subject to change and are for guidance only. Whilst we endeavour to make our property details accurate and reliable these particulars are set out as a general outline only for the guidance of intended purchasers or lessees and do not constitute as a full or part offer or contract. Other details are given without responsibility and intending purchasers or tenants should not rely on them as statements or representations of fact but must satisfy themselves by inspection or otherwise as to the correctness of them. The purchaser is advised to obtain verification from their Solicitor or Surveyor to their own satisfaction.





First Floor

Admiral

2 bedroom houses

Living Room

Plots 2, 3*, 29, 30*

• 0 WC



Bedroom 2 • Ensuite Bedroom 1

Ground Floor

Kitchen/Dining

First	Floor

Living Room 3.02m x 4.5 Bedroom 1 2.79m x 4.5 En-suite 1.47m x 2.6 Bedroom 2 3.85m x 2.6	81m ²	
Living Room 3.02m x 4.9 Bedroom 1 2.79m x 4.9 En-suite 1.47m x 2.6	2m x 2.23m	Bathroom
Living Room 3.02m x 4.9 Bedroom 1 2.79m x 4.9	3.85m x 2.68m	Bedroom 2
Living Room 3.02m x 4.9	1.47m x 2.68m	En-suite
	2.79m x 4.99m	Bedroom 1
Kitchen/Dining 5.17m x 2.2	3.02m x 4.99m	Living Room
	5.17m x 2.77m	Kitchen/Dining

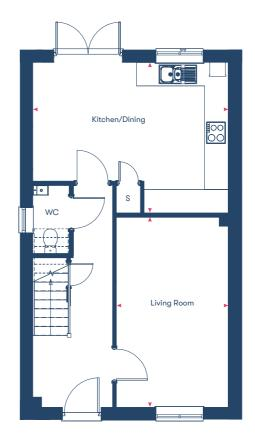
*Plots marked with an asterisk are mirrored versions of the floor plan shown.

Disclaimer: Room dimensions if shown are subject to change and are for guidance only. Whilst we endeavour to make our property details accurate and reliable these particulars are set out as a general outline only for the guidance of intended purchasers or lessees and do not constitute as a full or part offer or contract. Other details are given without responsibility and intending purchasers or tenants should not rely on them as statements or representations of fact but must satisfy themselves by inspection or otherwise as to the correctness of them. The purchaser is advised to obtain verification from their Solicitor or Surveyor to their own satisfaction.

Peacock

3 bedroom houses

Plots 12, 13*, 19, 20*, 31, 32*, 37, 38*



Ground Floor

	94.	94.6m ²		
Bathroom	1.95m	x	2.30m	
Bedroom 3	2.73m	x	2.50m	
Bedroom 2	4.01m	x	2.64m	
En-suite	2m	x	2.15m	
Bedroom 1	3.06m	x	3.14m	
Living Room	5.06m	x	2.99m	
Kitchen/Dining	3.18m	x	5.22m	

*Plots marked with an asterisk are mirrored versions of the floor plan shown.

mer: Room dimensions if shown are subject to change and are for guidance only. Whilst we endeavour to make our property details accurate and reliable these particulars are set out as a general outline only for the guidance of intended purchasers or lessees and do not constitute as a full or part offer or contract. Other details are given without responsibility and intending purchasers or tenants should not rely on them as statements or representations of fact but must satisfy themselves by inspection or otherwise as to the correctness of them. The purchaser is advised to obtain verification from their Solicitor or Surveyor to their own satisfaction.

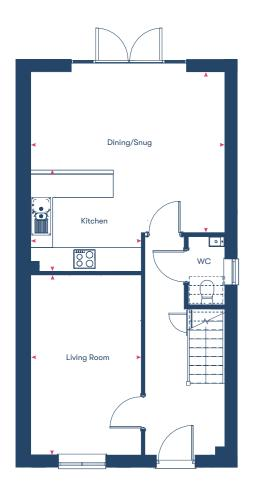




First Floor

Grayling

3 bedroom houses Plots 17*, 28, 33, 34, 35, 39





-

Ground Floor

First Floor

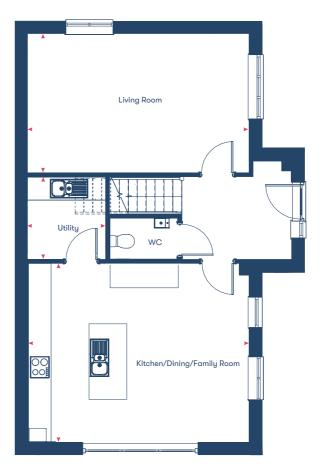
Bedroom 2 4.67m Bedroom 3 3.52m	105m ²			
Kitchen2.61mLiving Room4.78mBedroom 13.55mEn-suite2mBedroom 24.67m	x	2.34m		
Kitchen2.61mLiving Room4.78mBedroom 13.55mEn-suite2m	x	2.49m		
Kitchen2.61mLiving Room4.78mBedroom 13.55m	x	2.65m		
Kitchen 2.61m Living Room 4.78m	x	2.34m		
Kitchen 2.61m	x	2.96m		
	x	2.99m		
Dining/Snug 4.38m	х	2.99m		
	x	5.22m		

*Plots marked with an asterisk are mirrored versions of the floor plan shown.

Disclaimer: Room dimensions if shown are subject to change and are for guidance only. Whilst we endeavour to make our property details accurate and reliable these particulars are set out as a general outline only for the guidance of intended purchasers or lessees and do not constitute as a full or part offer or contract. Other details are given without responsibility and intending purchasers or tenants should not rely on them as statements or representations of fact but must satisfy themselves by inspection or otherwise as to the correctness of them. The purchaser is advised to obtain verification from their Solicitor or Surveyor to their own satisfaction.

Skipper

4 bedroom houses Plots 1, 36*, 40

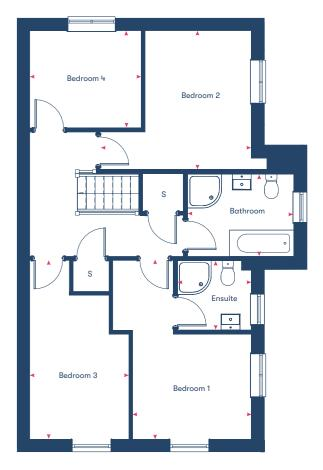


Ground Floor

	130.1m ²		
2.23m	x	2.96m	
2.62m	х	2 . 97m	
4.77 m	x	2.66m	
3.72m	х	2.83m	
1.64m	х	2m	
2.81m	x	3.17m	
2.21m	x	2.10m	
3.72m	х	5.91m	
5.91m	x	4.77m	
	3.72m 2.21m 2.81m 1.64m 3.72m 4.77m 2.62m 2.23m	5.91m x 3.72m x 2.21m x 2.81m x 1.64m x 3.72m x 4.77m x 2.62m x 2.23m x	

Disclaimer: Room dimensions if shown are subject to change and are for guidance only. Whilst we endeavour to make our property details accurate and reliable these particulars are set out as a general outline only for the guidance of intended purchasers or lessees and do not constitute as a full or part offer or contract. Other details are given without responsibility and intending purchasers or tenants should not rely on them as statements or representations of fact but must satisfy themselves by inspection or otherwise as to the correctness of them. The purchaser is advised to obtain verification from their Solicitor or Surveyor to their own satisfaction.





First Floor

Heath

4 bedroom house

Plot 16



Ground Floor

Study	Ber	droo	m 1	s First Floor
				115011001
ng/Family Room	4.98m	x	4.56m	
	4.97 m	x	3.35m	
	4.09m	x	2.26m	
	2.04m	х	2.26m	
	3.60m	х	3.35m	
	1.61m	x	2.27m	
	3.99m	x	3.65m	

Ensuite

 Kitchen/Dining/Family Room
 4.98m
 x
 4.56m

 Living Room
 4.97m
 x
 3.35m

 Study
 4.09m
 x
 2.26m

 Utility
 2.04m
 x
 2.26m

 Bedroom 1
 3.60m
 x
 3.35m

 En-suite
 1.61m
 x
 2.27m

 Bedroom 2
 3.99m
 x
 3.65m

 Bedroom 3
 4.18m
 x
 2.77m

 Bedroom 4
 2.90m
 x
 2.82m

 Bathroom
 2.90m
 x
 2.30m

137m²

Disclaimer: Room dimensions if shown are subject to change and are for guidance only. Whilst we endeavour to make our property details accurate and reliable these particulars are set out as a general outline only for the guidance of intended purchasers or lessees and do not constitute as a full or part offer or contract. Other details are given without responsibility and intending purchasers or tenants should not rely on them as statements or representations of fact but must satisfy themselves by inspection or otherwise as to the correctness of them. The purchaser is advised to obtain verification from their Solicitor or Surveyor to their own satisfaction.

Emperor

4 bedroom houses

Plots 14, 15*



Ground Floor

2.84m 2.31m	x x	
2.84m	x	4.06m
	~	
2.10m	~	2.1011
0.10	v	2.45m
3.15m	x	3.03m
5.40m	x	4.61m
2.20m	x	2.18m
2.95m	x	3.89m
5.23m	x	4.46m
5.04m	x	4.67m
	5.23m 2.95m	5.04m x 5.23m x 2.95m x 2.20m x

*PLEASE NOTE: ATTACHED GARAGE TO PLOT 15 ONLY

Disclaimer: Room dimensions if shown are subject to change and are for guidance only. Whilst we endeavour to make our property details accurate and reliable these particulars are set out as a general outline only for the guidance of intended purchasers or lessees and do not constitute as a full or part offer or contract. Other details are given without responsibility and intending purchasers or tenants should not rely on them as statements or representations of fact but must satisfy themselves by inspection or otherwise as to the correctness of them. The purchaser is advised to obtain verification from their Solicitor or Surveyor to their own satisfaction.

Bedroom 3

Bedroom 2

•



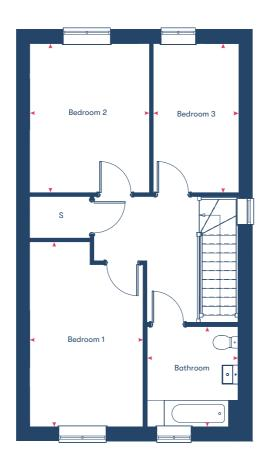
First Floor

Argus

3 bedroom houses Plots 18, 27*



Ground Floor



First Floor

	118	118.8m ²		
Bedroom 3	3.98m	x	2.27m	
Bedroom 2	3.98m	x	3.20m	
Bedroom 1	6.12m	x	3.03m	
Living/Dining	3.98m	x	5.56m	
Kitchen	3.15m	x	2.98m	

 \pounds Designed to M4(3) standard which is wheelchair adaptable

*Plots marked with an asterisk are mirrored versions of the floor plan shown.

Disclaimer: Room dimensions if shown are subject to change and are for guidance only. Whilst we endeavour to make our property details accurate and reliable these particulars are set out as a general outline only for the guidance of intended purchasers or lessees and do not constitute as a full or part offer or contract. Other details are given without responsibility and intending purchasers or tenants should not rely on them as statements or representations of fact but must satisfy themselves by inspection or otherwise as to the correctness of them. The purchaser is advised to obtain verification from their Solicitor or Surveyor to their own satisfaction.



Shared Ownership Specialists

Dedicated to finding you your next home or helping you take the first step onto the property ladder.

Welcome to Homemade Homes by Accent, the experienced property sales team within Accent Housing.

Accent Housing Limited provides over 20,000 homes in the North, South and East of the UK. We want to be with you for your journey. Whether that's helping you to take the first step onto the housing ladder or helping you search for a new home, we'll be right there with you.

We have Shared Ownership homes across the country, from Surrey to Yorkshire and have helped hundreds of people to fulfil their home ownership ambitions. We offer new and resale shared ownership homes, and also help our current customers to buy more of their home or sell it when they want to move on.

Visit our website dedicated to all things Shared Ownership www.homemadehomes.com

A selection of developments from **homemade**





Brooklands, **Milton Keynes** Great Denham, Bedfordshire



Willow Grove, Wixams

homemade

homes by accent

All information supplied is correct when published (April 2024) and is not intended to form part of any contract or warranty. Computer-generated images are an artist's impression and features such as landscaping, windows, brick, and other materials may vary, as may heating and electrical layouts. Any furniture and landscaping are shown for illustrative purposes only. Floor plans are intended to give a general indication of the proposed floor layout. You should not use dimensions for carpet sizes, appliance spaces, or furniture items. Information regarding schools, transport, and amenities should be considered general guidance only; we make every effort to ensure this information is current; however, you should not rely solely on the information presented. Journey times are representative of journeys made by car unless stated otherwise and may vary according to travel conditions and time of day. Any site plan is drawn to show the relative position of individual properties, not to scale. This two-dimensional drawing will not show land contours, gradients, boundary treatments, landscaping, or local authority street lighting. Footpaths are subject to change. For a shared ownership home, you need to pay rent to us for the share you do not own. The monthly rent payment will be listed in each advert on our website. We will review your rent at times set out in your lease. Your rent is reviewed, usually once a year. Your rent will go up when it is reviewed. It will not go down. The monthly payment for service charges will be listed in each advert on our website and reviewed annually. We support the development of mixed-tenure communities and are proud to provide homes for Shared Ownership and affordable rent. The tenure of these homes may change subject to demand.

YOUR HOME MAY BE REPOSSESSED IF YOU DO NOT KEEP UP REPAYMENTS ON YOUR MORTGAGE OR RENT.

Homemade Homes by Accent is a brand used by Accent Housing Ltd, a Charitable Registered Society under the Co-operative and Community Benefit Societies Act 2014, registered no: 19229R. Authorised and regulated by the Financial Conduct Authority. Registered Office: 3rd Floor, Scorex House, 1 Bolton Road, Bradford, BD1 4AS

T 0345 678 0552 W homemadehomes.com E info@homemadehomes.com