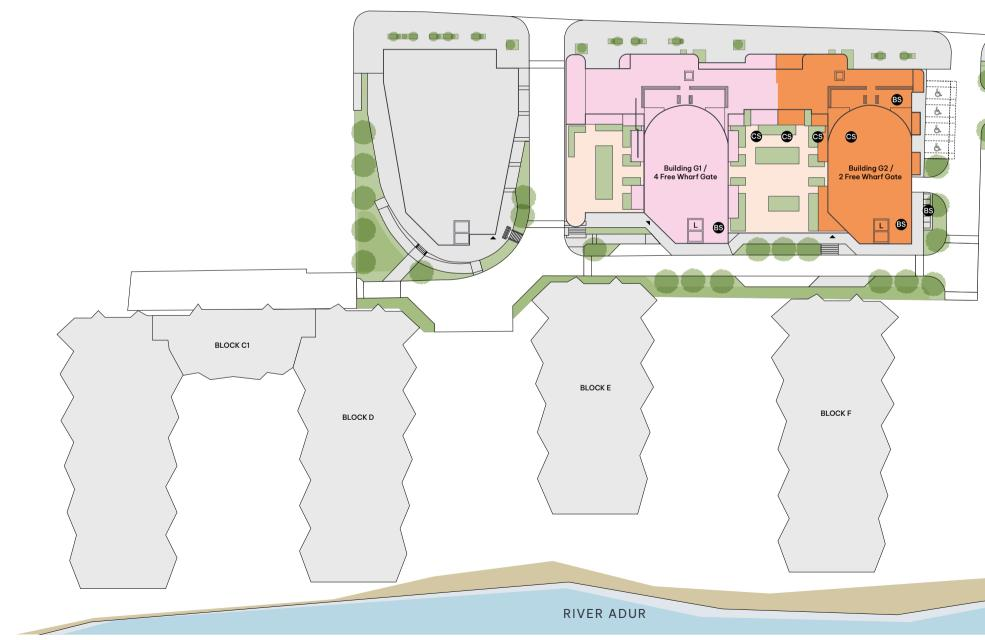




# **PHASE 2 FLOORPLANS**

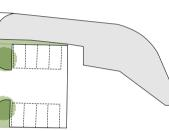




**BRIGHTON ROAD** 

Depending on the plot location, some views may face onto another building. Please speak to a member of the Sales Team for more information.





SHOREHAM-BY-SEA

KEY:

BUILDING G1 / 4 FREE WHARF GATE 1 & 2 BEDROOM APARTMENTS FLATS 1-53





BUILDING G2 / 2 FREE WHARF GATE 1 & 2 BEDROOM APARTMENTS FLATS 1-44




ENTRANCE



GROUND LEVEL BIN STORE GROUND LEVEL CYCLE STORE

L LIFTS



# **IT'S ALL IN THE** DETAIL

Experience modern living at Wharf Twenty One. Crafted with a contemporary touch, these apartments offer style and private outdoor space.

BATHROOM



# KITCHEN

ONE

TWENTY

WHARF

- Zanussi black built-in oven and induction hob
- Lamona integrated fridge/freezer
- Lamona integrated dishwasher
- Alvo brushed steel mixer tap
- 22mm Storm Grey 650mm deep worktops
- Clerkenwell Marine Blue handleless kitchen furniture
- Undercabinet lighting
- Clear glass splashback

# FLOORING

- Quickstep laminate, soft oak light brown, to all living areas
- Origen (Nu Stone) Anthracite flooring to bathroom and en suite

- Hansgrohe bath and shower mixer
- Glass shower screen • Tubadzin Aulla Grey
- wall tiles
- Part-tiled walls
- Pisa towel rail
- Mirrored vanity unit
- Aullia Grey bath panel
- Tubądzin Etno flooring
- Chrome shaver socket

# EN SUITE

- Walk-in shower with slidina door. Roca rainwater shower and hand shower apparatus
- Tubadzin Aulla Grey wall tiles
- Part-tiled walls
- Pisa towel rail
- Mirrored vanity unit
- Silestone Blanco Zeuse vanity top
- Tubgdzin Etno flooring

# GENERAL

- Beko washer/dryer to store cupboard
- Wired for telephone and broadband
- Sky Q diaital TV connection
- Zoned underfloor heating
- MVHR ventilation system with heat recovery
- Tiled balconies with outdoor lighting
- Video entry system
- 10-year Build-NHBC
- Fitted wardrobe to master bedroom

\*To 12 plots only, 6th and 7th floor

# STANDARD SPECIFICATION

# **KITCHEN**

- Zanussi black built-in oven and induction hob
- Lamona integrated fridge/freezer
- Lamona integrated dishwasher
- Alvo brushed steel mixer tap
- 22mm Storm Grey 650mm deep worktops
- Clerkenwell two tone charcoal grey and light grey Howdens soft close integrated, handleless kitchen furniture
- Undercabinet lighting
- Clear glass splashback

## FLOORING

- Quickstep laminate, soft oak light brown, to all living areas
- JHS Elford Twist, Cashew, to all bedrooms
- Origen (Nu Stone) Anthracite flooring to bathroom and en suite

- Glass shower screen
- Tubadzin Grigia Grey wall
- Part-tiled walls
- Pisa towel rail
- Mirrored vanity unit

# EN SUITE


- Walk-in shower with sliding door, Roca rainwater shower and hand shower apparatus
- Tubadzin Grigia Grey wall
- Part-tiled walls
- Pisa towel rail
- Mirrored vanity unit
- Silestone Blanco Zeuse vanity top



# GENERAL

- Beko washer/drver to store cupboard
- Wired for telephone and broadband
- Sky Q digital TV connection
- Zoned underfloor heating
- MVHR ventilation system with heat recovery
- Tiled balconies with outdoor lighting
- Video entry system
- 10-year Build-NHBC
- Fitted wardrobe to master bedroom

# BEDROOM **APARTMENTS**



N



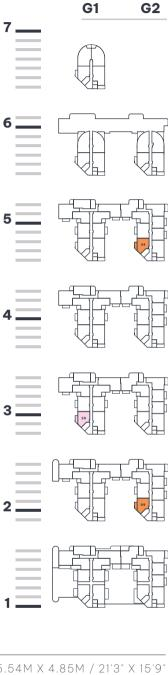
KITCHEN/LIVING/DINING AREA	6.54M X 4.85M / 21'3" X 15'9"
BEDROOM	5.77M X 2.68M / 18'9" X 8'7'
BALCONY	5.20M X 1.45M / 17'0" X 4'7'
GROSS INTERNAL AREA	54 SQ. M. / 583 SQ. FT.

KEY: ST- STORE | W- WARDROBE | FF - FRIDGE FREEZER | DW - DISHWASHER | WD - WASHER DRYER

Ceiling height may vary within selected homes, please speak to the Sales Team for more information. All private outdoor space dimensions and areas are approximate and may vary. The information contained within this document does not constitute part of any offer, contract or warranty. Whilst the plans have been prepared with all due care for the convenience of the intending purchasers, the information contained herein is a preliminary guide only.

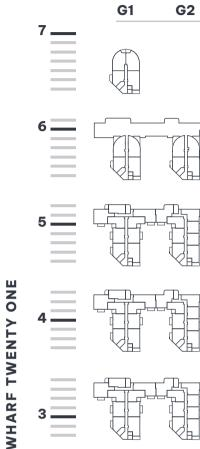


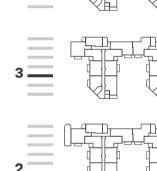
G1 PLOTS: G1-03-09 G2 PLOTS: G2-02-08, G2-05-08

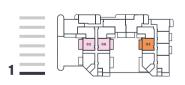




G1 PLOTS: G1-01-02, G1-01-08\* G2 PLOTS: G2-01-07



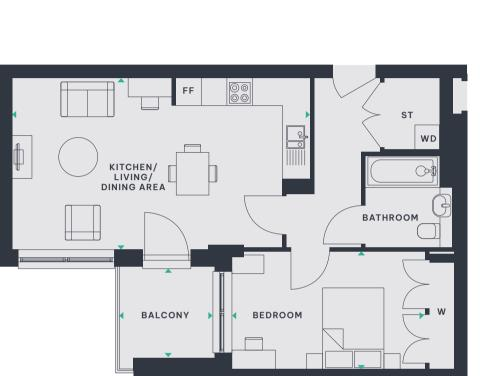






N





KITCHEN/LIVING/DINING AREA	6.79M X 4.20M / 22'2" X 13'7"
BEDROOM	4.15M X 2.78M / 13'6" X 9'12"
TERRACE	4.83M X 1.50M / 15'8" X 4'9"
GROSS INTERNAL AREA	50 M² / 542 SQ FT

KEY: ST- STORE | W- WARDROBE | FF - FRIDGE FREEZER | DW - DISHWASHER | WD - WASHER DRYER

\*Plot is handed. <sup>+</sup>Extended terrace and gate to plot G2-01-07 only. Ceiling height may vary within selected homes, please speak to the Sales Team for more information. All private outdoor space dimensions and areas are approximate and may vary. The information contained within this document does not constitute part of any offer, contract or warranty. Whilst the plans have been prepared with all due care for the convenience of the intending purchasers, the information contained herein is a preliminary guide only.

**KITCHEN/LIVING/DINING AREA** 

BEDROOM

BALCONY

**GROSS INTERNAL AREA** 

## KEY:

**ST**- STORE | **W**- WARDROBE | **FF** - FRIDGE FREEZER | **WD** - WASHER DRYER

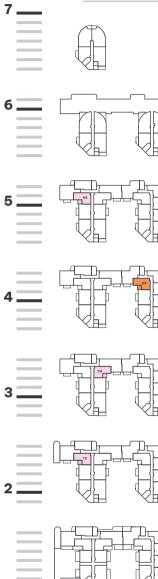
\*Plot is handed. Ceiling height may vary within selected homes, please speak to the Sales Team for more information. All private outdoor space dimensions and areas are approximate and may vary. The information contained within this document does not constitute part of any offer, contract or warranty. Whilst the plans have been prepared with all due care for the convenience of the intending purchasers, the information contained herein is a preliminary guide only.

G1 PLOTS: G1-03-03\*, G1-05-07, G1-02-07 **G2 PLOTS:** G2-04-06



**G2** 

**G1** 



S
Т
0
R
ш
Т
⋗
Σ
T
Π
-
- E -
S
Ш
⋗

7.01M X 4.03M ,	/ 22'9" X 13'2"
4.58M X 2.77M	/ 15'0" X 9'0"
2.25M X 2.14N	4 / 7'3" X 7'0"
56 SQ. M. ,	/ 604 SQ. FT.



6 —

5

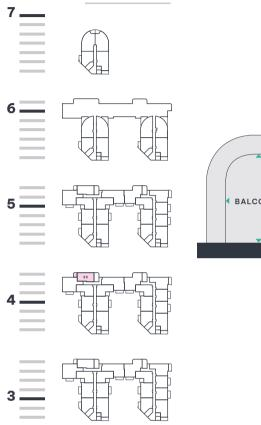
3

**G1** 

**G1 PLOTS:** G1-01-05, G1-04-05

G2

N N







KITCHEN/LIVING/DINING AREA	5.54M X 4.97M / 18'1" X 16'3"
BEDROOM	4.16M X 3.12M / 13'6" X 10'2"
BALCONY	2.40M X 1.61M / 7'8" X 5'2"
GROSS INTERNAL AREA	53 SQ. M. / 575 SQ. FT.

KEY: ST- STORE | W- WARDROBE | FF - FRIDGE FREEZER | WD - WASHER DRYER

Ceiling height may vary within selected homes, please speak to the Sales Team for more information. All private outdoor space dimensions and areas are approximate and may vary. The information contained within this document does not constitute part of any offer, contract or warranty. Whilst the plans have been prepared with all due care for the convenience of the intending purchasers, the information contained herein is a preliminary guide only.

# **KITCHEN/LIVING/DINING AREA**

BEDROOM

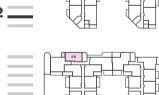
BALCONY

# **GROSS INTERNAL AREA**

## KEY:

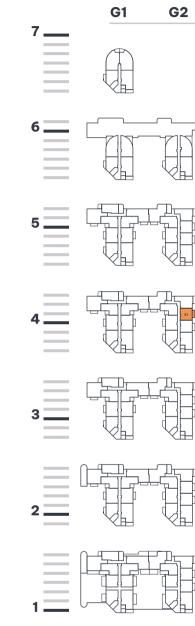
**ST**- STORE | **W**- WARDROBE | **FF** - FRIDGE FREEZER | **WD** - WASHER DRYER

Ceiling height may vary within selected homes, please speak to the Sales Team for more information. All private outdoor space dimensions and areas are approximate and may vary. The information contained within this document does not constitute part of any offer, contract or warranty. Whilst the plans have been prepared with all due care for the convenience of the intending purchasers, the information contained herein is a preliminary guide only.



## **G2 PLOTS:** G2-04-03



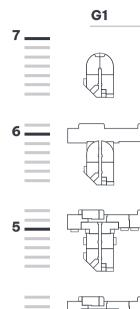


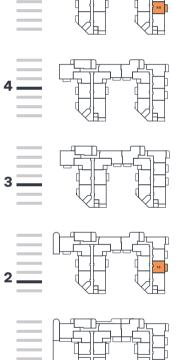
7.15M X 4.17M / 23'4" X 13'6"
4.10M X 2.82M / 13'4" X 9'2"
4.52M X 1.45M / 14'8" X 4'7"
50 SQ. M. / 539 SQ. FT.

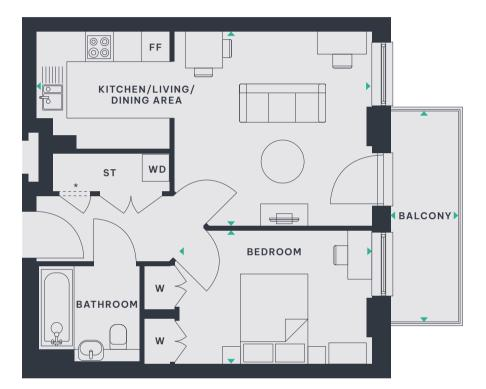
TYPE 

**G2 PLOTS:** G2-02-02, G2-05-02

G2







N

KITCHEN/LIVING/DINING AREA	7.15M X 4.15M / 23'4" X 13'6"
BEDROOM	4.20M X 2.85M / 13'7" X 9'3"
BALCONY	4.49M X 1.45M / 14'7" X 4'7"
GROSS INTERNAL AREA	50 SQ. M. / 542 SQ. FT.

KEY: ST- STORE | W- WARDROBE | FF - FRIDGE FREEZER | WD - WASHER DRYER


\*Only two cupboard doors to plot G2-02-02. Ceiling height may vary within selected homes, please speak to the Sales Team for more information. All private outdoor space dimensions and areas are approximate and may vary. The information contained within this document does not constitute part of any offer, contract or warranty. Whilst the plans have been prepared with all due care for the convenience of the intending purchasers, the information contained herein is a preliminary guide only.

14

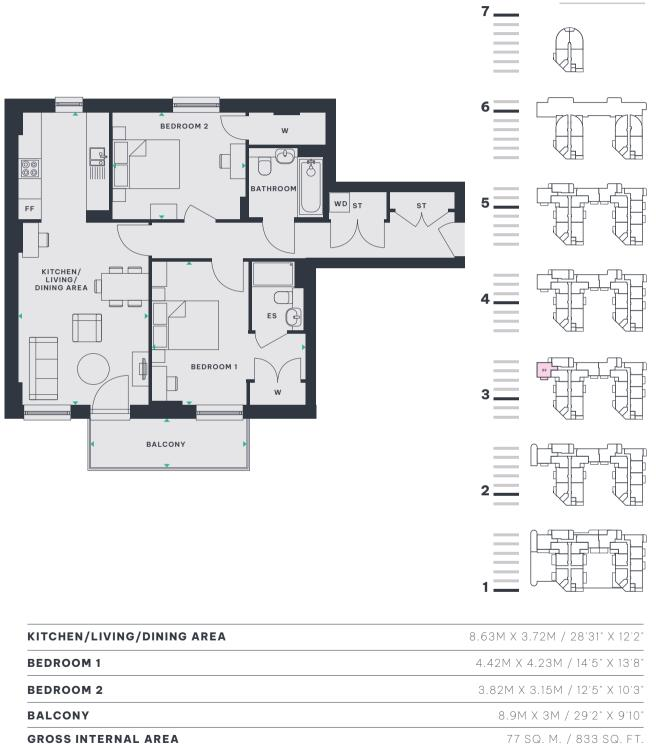


# 

# BEDROOM **APARTMENTS**



N



**GROSS INTERNAL AREA** 

KEY:

ES- EN SUITE | ST- STORE | W- WARDROBE | FF - FRIDGE FREEZER | WD - WASHER DRYER

Ceiling height may vary within selected homes, please speak to the Sales Team for more information. All private outdoor space dimensions and areas are approximate and may vary. The information contained within this document does not constitute part of any offer, contract or warranty. Whilst the plans have been prepared with all due care for the convenience of the intending purchasers, the information contained herein is a preliminary guide only.



**G2** 

G1



G1

**G1 PLOTS:** G1-02-04, G1-05-04





C

ES

BATHROOM

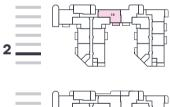
ST

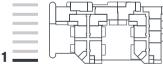
 $\odot$ 

WD

FF

₽O





KITCHEN	2.84M X 2.70M / 9'3" X 8'8"
LIVING/DINING AREA	4.48M X 4.24M / 14'6" X 13'9"
BEDROOM 1	3.87M X 3.15M / 12'6" X 10'3"
BEDROOM 2	3.36M X 3.15M / 11'0" X 10'3"
BALCONY	4.49M X 1.45M / 14'7" X 4'7"
GROSS INTERNAL AREA	81.2 SQ. M. / 861 SQ. FT.

KEY: ES- EN SUITE | ST- STORE | W- WARDROBE | FF - FRIDGE FREEZER | WD - WASHER DRYER

Ceiling height may vary within selected homes, please speak to the Sales Team for more information. All private outdoor space dimensions and areas are approximate and may vary. The information contained within this document does not constitute part of any offer, contract or warranty. Whilst the plans have been prepared with all due care for the convenience of the intending purchasers, the information contained herein is a preliminary guide only.

**KITCHEN** LIVING/DINING AREA **BEDROOM 1 BEDROOM 2** BALCONY **GROSS INTERNAL AREA** 

KEY: ES- EN SUITE | ST- STORE | W- WARDROBE | FF - FRIDGE FREEZER | WD - WASHER DRYER

Ceiling height may vary within selected homes, please speak to the Sales Team for more information. All private outdoor space dimensions and areas are approximate and may vary. The information contained within this document does not constitute part of any offer, contract or warranty. Whilst the plans have been prepared with all due care for the convenience of the intending purchasers, the information contained herein is a preliminary guide only.

# 18



# G1 PLOTS: G1-02-01, G1-05-01

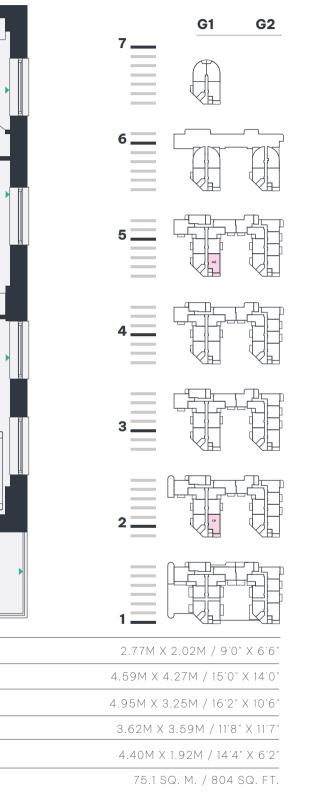
**BEDROOM 1** 

**BEDROOM 2** 

BALCONY

**S**1

KITCHEN/ LIVING/ DINING AREA w





**G2 PLOTS:** G2-02-05, G2-05-05





KITCHEN	3.00M X 2.70M / 9'8" X 8'8"
LIVING/DINING AREA	4.48M X 4.24M / 14'6" X 13'9"
BEDROOM 1	4.87M X 3.43M / 15'9" X 11'2"
BEDROOM 2	4.74M X 3.15M / 15'5" X 10'3"
BALCONY	4.49M X 1.45M / 14'7" X 4'7"
GROSS INTERNAL AREA	82.9 SQ. M. / 884 SQ. FT.

KEY: ES- EN SUITE | ST- STORE | W- WARDROBE | FF - FRIDGE FREEZER | WD - WASHER DRYER

Ceiling height may vary within selected homes, please speak to the Sales Team for more information. All private outdoor space dimensions and areas are approximate and may vary. The information contained within this document does not constitute part of any offer, contract or warranty. Whilst the plans have been prepared with all due care for the convenience of the intending purchasers, the information contained herein is a preliminary guide only.

**GROSS INTERNAL AREA** 

### KEY:

N

N

**ST-** STORE | **W-** WARDROBE | **FF -** FRIDGE FREEZER | **WD -** WASHER DRYER

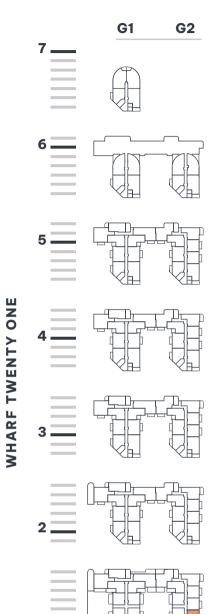
Ceiling height may vary within selected homes, please speak to the Sales Team for more information. All private outdoor space dimensions and areas are approximate and may vary. The information contained within this document does not constitute part of any offer, contract or warranty. Whilst the plans have been prepared with all due care for the convenience of the intending purchasers, the information contained herein is a preliminary guide only.



**G2 PLOTS:** G2-01-04, G2-03-04



G2 PLOTS: G2-01-01






N

KITCHEN/LIVING/DINING AREA	7.15M X 4.27M / 23'4" X 14'0"
BEDROOM 1	4.15M X 2.93M / 13'6" X 9'6"
BEDROOM 2	3.96M X 2.60M / 12'9" X 8'5"
BALCONY	4.40M X 1.92M / 14'4" X 6'2"
GROSS INTERNAL AREA	66.2 SQ. M. / 804 SQ. FT.

KEY: ST- STORE | W- WARDROBE | FF - FRIDGE FREEZER | WD - WASHER DRYER

Ceiling height may vary within selected homes, please speak to the Sales Team for more information. All private outdoor space dimensions and areas are approximate and may vary. The information contained within this document does not constitute part of any offer, contract or warranty. Whilst the plans have been prepared with all due care for the convenience of the intending purchasers, the information contained herein is a preliminary guide only.

22



KITCHEN	
LIVING/DINING	
BEDROOM 1	
BEDROOM 2	
BALCONY	
GROSS INTERNAL AREA	

**KEY**: **ST**- STORE | **W**- WARDROBE | **FF** - FRIDGE FREEZER | **WD** - WASHER DRYER

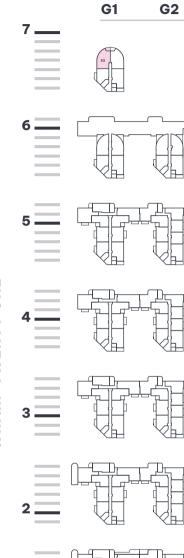
\*Wall recess to plot G2-03-07 only. †Wall return to plots G1-04-02 & G1-04-08 only. Ceiling height may vary within selected homes, please speak to the Sales Team for more information. All private outdoor space dimensions and areas are approximate and may vary. The information contained within this document does not constitute part of any offer, contract or warranty. Whilst the plans have been prepared with all due care for the convenience of the intending purchasers, the information contained herein is a preliminary guide only.

# G1 PLOTS: G1-04-02, G1-04-08, G2 PLOTS: G2-03-07



TYPE 15 G1 PLOTS: G1-07-03

G1





KITCHEN	3.29M X 2.10M / 10'7" X 7'8"
LIVING/DINING AREA	6.32M X 3.56M / 20'7" X 11'6"
BEDROOM 1	4.53M X 2.82M / 14'8" X 9'2"
BEDROOM 2	4.53M X 2.76M / 14'8" X 9'0"
TERRACE	2.51M X 1.80M / 8'2" X 5'9"
GROSS INTERNAL AREA	80 SQ. M. / 872 SQ. FT.

KEY: ES- EN SUITE | ST- STORE | W- WARDROBE | FF - FRIDGE FREEZER | WD - WASHER DRYER | P - PILLAR

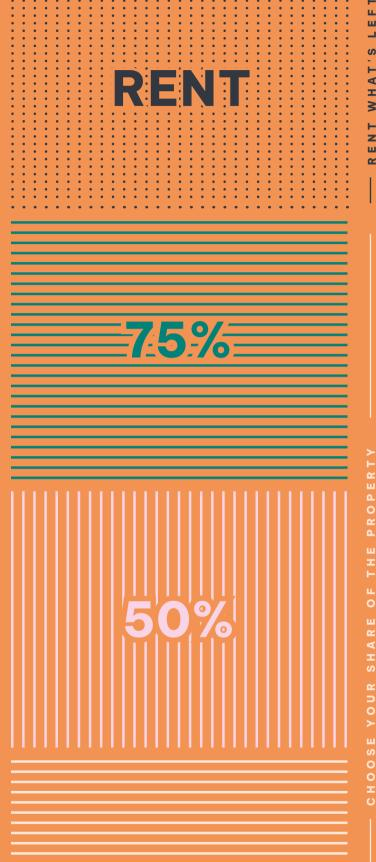
\*Plot is handed. Ceiling height may vary within selected homes, please speak to the Sales Team for more information. All private outdoor space dimensions and areas are approximate and may vary. The information contained within this document does not constitute part of any offer, contract or warranty. Whilst the plans have been prepared with all due care for the convenience of the intending purchasers, the information contained herein is a preliminary guide only.



# WITH SHARED **OWNERSHIP**

Shared Ownership is a Government-backed scheme to help you get on the property ladder with a smaller deposit.

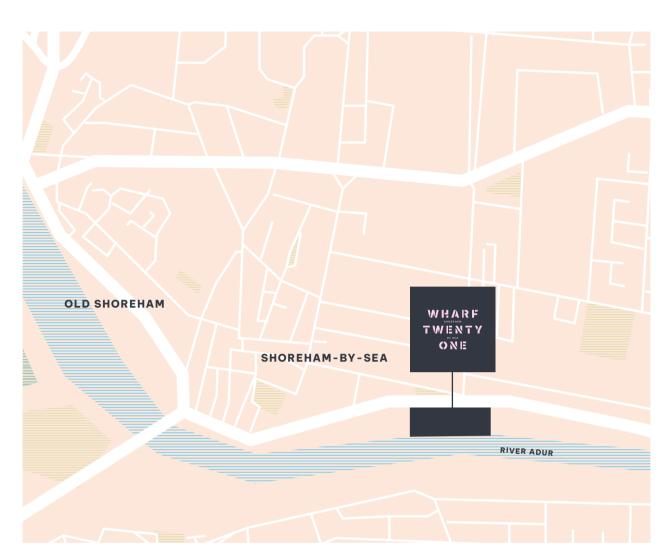
26



# **HOW DOES IT WORK?**

# **AMIELIGIBLE?**

# WILL I NEED TO **PAY A DEPOSIT?**



# **HOW TO FIND US**

FREE WHARF GATE // SHOREHAM-BY-SEA // BN43 6RE

# **BY CAR**

# VIA A27 FROM PATCHAM INTERCHANGE:

- At Patcham Interchange, take the 2nd exit onto the A27 slip road to Worthing
- Merge onto A27
- Continue on the A27, before taking the A293 exit towards Shoreham / A270
- At Hangleton Interchange, take the 1st exit onto A293
- At the roundabout, take the 2nd exit and stay on A293
- Turn right onto Old Shoreham Road / A270
- Continue on Southwick Street to Albion Street / A259
- Continue on to Spring Gardens / B2167
- Turn right onto Albion Street / A259
- Continue to follow A259 / Brighton Road
- Wharf Twenty One will be on your right

## Southern Housing terms and conditions apply. Images are for illustrative purposes only. Maps not to scale. Times, distances and directions are taken from nationalrail.co.uk and google.co.uk/maps and are approximate only. All content within this document is indicative only. Southern Housing reserves the right to make any changes at any time. Please speak to a member of the Sales Team for up-to-date information when reserving your new home. Information is correct at time of going to print. May 2024.



- Walk west on Station Approach towards Buckingham Road
- Turn left onto Brunswick Road
- Turn left onto Ham Road
- Turn right onto Surry Street
- Turn left onto New Road
- Slight left onto Brighton Road / A259

SCAN FOR DIRECTIONS















# **HIGH-QUALITY, DESIRABLE** HOMES AVAILABLE WITH **SHARED OWNERSHIP**

Southern Housing plans, develops and builds high-quality, desirable homes that bring together people and places to create diverse communities that thrive. At Southern Housing, we're proud to reinvest for the benefit of communities across London and the South East.

We're recognised as a leader in providing homes that shape the way people want to live. So we don't just build better buildings - we build better living.

Southern Housing terms and conditions apply. Images are for illustrative purposes only. All content within this document is indicative only. Southern Housing reserves the right to make any changes at any time. Please speak to a member of the Sales Team for up-to-date information when reserving your new home. Information is correct at time of going to print. May 2024.

# SOUTHERN HOUSING new homes



# 0300 555 2171

SHNEWHOMES.CO.UK/WHARF21

