

SAFFRON FIELDS

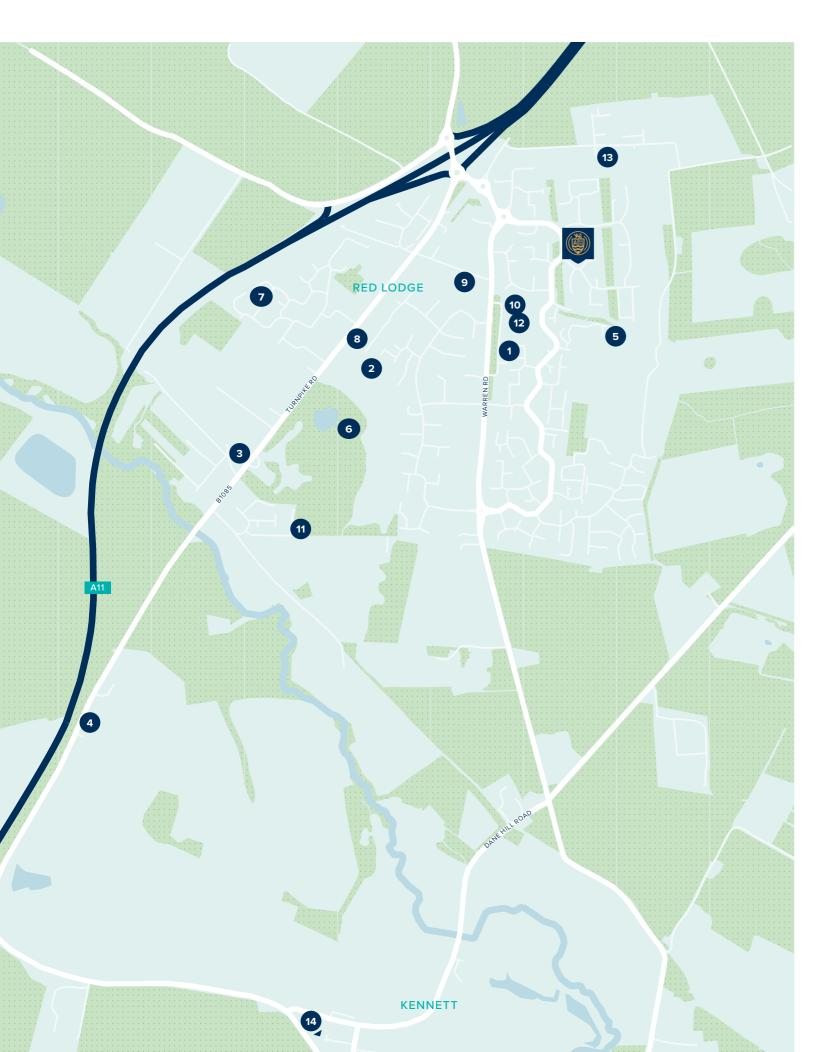
RED LODGE • SUFFOLK

An attractive collection of 2, 3 and 4 bedroom homes surrounded by the Suffolk countryside. Positioned near the village centre, your new home at Saffron Fields is well situated to take advantage of all that the town and country life has to offer.

2, 3 & 4 BEDROOM HOMES



SAFFRON FIELDS AROUND THE AREA



WELCOME TO VILLAGE LIFE IN KINGS WARREN

With so much to enjoy close by, there's lots to get involved with at your new home in Saffron Fields.

On your doorstep

Explore the great outdoors while having the convenience of a nearby thriving village centre, where you can take advantage of a host of facilities and opportunities to socialise, relax and try new things in and around Saffron Fields.

- 1 Village Centre
- 2 Red Lodge Millennium Centre
- 3 The Red Lodge Steakhouse and Bar
- 4 Red Lodge Karting
- Red Lodge Sports Pavilion
- Red Lodge Heath
- 7 Football Fun Factory
- 8 Reynard Surgery
- 9 Red Lodge Dental Surgery

Education

Your new home at Saffron Fields is well positioned for your child to get the best start in education and well connected to take it further, with a range of options locally, in Bury St Edmunds or Newmarket, and Cambridge only half an hour away.

- Colourbox Montessori Pre-School
- 11 Greenhays Nursery School
- St Christopher's CEVC Primary School
- 13 The Pines Primary School
- Kennett Primary School

Travel

With convenient access to the A11, A14 and M11, and nearby Kennett train station running direct services to Cambridge and Ipswich, you can enjoy village life while still being well connected to important centres of work, education and recreation in Cambridge and Bury St Edmunds.



Kennett Train Station – 5 minutes



Newmarket – 10 minutes



Bury St Edmunds – 18 minutes



Cambridge – 32 minutes



Ipswich – 47 minutes



Stansted Airport – 42 minutes drive









SAFFRON FIELDS AT KINGS WARREN

Thistle Way, Red Lodge, Bury St Edmunds, Suffolk, IP28 8GP

For all enquires please call

01638 445 108 crestnicholson.com/saffronfields

COUNTRYSIDE LIVING WITH WELL-CONNECTED CONVENIENCE

Saffron Fields is an exceptional collection of 2, 3 & 4 bedroom homes set in the heart of the desirable Kings Warren community in Red Lodge.

Bringing together the best of life in the countryside and modern village living, the community here is constantly growing. The village centre is the heart of the area, ensuring you have all your everyday needs met; for anything else, Bury St Edmunds and Newmarket are just a short drive away.

Famous for horse racing, Newmarket is the nearest town, offering a range of independent shops, cafés and restaurants along its high street. A picturesque medieval market town, it also offers a twice weekly market and regular farmers' markets, so you can enjoy fresh local produce.

Home to Suffolk's only cathedral, the last remaining Regency theatre in the country and tranquil green gardens, Bury St Edmunds is another historic market town where you'll find a selection of boutique shops and restaurants.

Just a 30 minute drive away, Cambridge boasts a number of attractions including The River Cam, a selection of traditional pubs and award winning restaurants, as well as one of the world's oldest and most successful universities.

Saffron Fields itself is surrounded by some of the best countryside in Suffolk, so you can relax and enjoy a break from the hustle and bustle. If you like to exercise, you'll find football grounds,

cricket pitches and multipurpose sports areas close by and Red Lodge Millennium Centre hosts a range of exercise classes. Or if you are more inclined towards growing your own, there are allotment plots nearby.

The latest addition to the Red Lodge community, Saffron Fields is well connected with the A11, A14 and M11, taking you to Cambridge, London, Norwich and Ipswich. Wherever you are in Kings Warren, bus stops are close by, and Kennett Station is just a short journey away, for regular services to nearby towns and cities. If you're heading further afield, Stansted Airport is approximately 40 minutes away.









SAFFRON FIELDS

DEVELOPMENT PLAN

An attractive collection of 2, 3 and 4 bedroom homes taking their place in the sought-after Kings Warren community in Red Lodge, Suffolk.

2, 3 & 4 BEDROOM HOMES



SAFFRON FIELDS







An exceptionally spacious two-bedroom property, The Cromer is designed for comfort and convenience. The ground floor includes a spacious living area with French doors providing direct access to the garden, a downstairs WC and storage cupboard. The Cromer also has the benefit of both a main bathroom and an en suite.

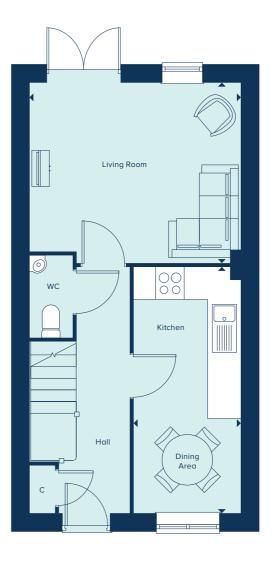


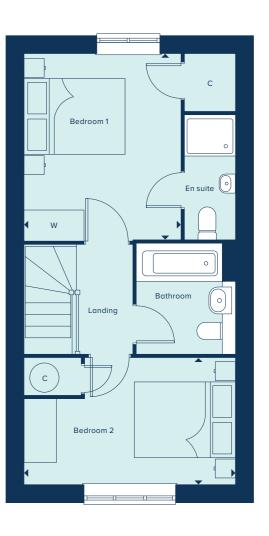


THE CROMER

2 Bedroom Home

crestnicholson.com





GROUND FLOOR

KITCHEN / DINING AREA

4.85m x 2.11m 15'11" x 6'11" LIVING ROOM 4.17m x 3.56m 13'8" x 11'8" FIRST FLOOR

BEDROOM 1

3.68m x 3.08m

12'1" x 10'1"

BEDROOM 2

4.17m x 2.49m

13'8" x 8'2"

C Cupboard W Wardrobe





THE CHESHAM

The Chesham is a generously sized three-bedroom property. Inspired by tradition, it has a double-fronted layout and features an attractive bay window which, together with French doors, make this a beautifully bright property. A welcoming hallway leads to two spacious reception rooms: a kitchen-dining area and living room. The three bedrooms include a large main bedroom with an en suite. There is ample storage and quality fixtures and fittings throughout.





THE CHESHAM

3 Bedroom Home

crestnicholson.com

GROUND FLOOR

KITCHEN / DINING AREA

5.58m x 2.94m 18'4" x 9'8"

LIVING ROOM

5.58m x 2.88m 18'4" x 9'5"



FIRST FLOOR

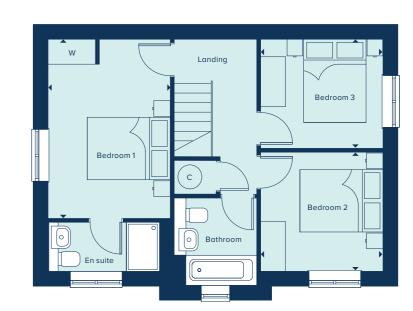
BEDROOM 1	В	El	D	R	O	O	M	1
-----------	---	----	---	---	---	---	---	---

4.31m x 2.94m 14'1" x 9'8"

BEDROOM 2 2.94m x 2.87m 9'8" x 9'5"

BEDROOM 3

2.94m x 2.62m 9'8" x 8'7"



C Cupboard W Wardrobe







THE EVESHAM

3 Bedroom Home

crestnicholson.com

THE EVESHAM

The Evesham is a three-bedroom home which includes a versatile open-plan kitchen-dining area which is ideal for entertaining, in addition to a separate light and airy living room. The main bedroom benefits from an en suite. The house is perfectly suited to modern living, featuring a high quality kitchen, sanitaryware and fixtures and fittings throughout.







GROUND FLOOR

KITCHEN / DINING AREA

4.82m x 2.89m	15'10" x 9'6'
LIVING ROOM	
5.09m x 3.59m	16'8" x 11'9'

BEDROOM 1	
3.28m x 2.85m	10'9"
BEDROOM 2	
3.39m x 2.85m	11'1"
BEDROOM 3	
3.66m x 2.15m	12'0"

C Cupboard W Wardrobe







THE REDGRAVE

3 Bedroom Home

crestnicholson.com

THE REDGRAVE

The Redgrave is a thoughtfully designed two-storey, three-bedroom home which features a spacious kitchen-dining area in addition to a living room, ample built-in storage and both an en suite and family bathroom. Carefully selected products and materials throughout give this home a distinct mark of quality.



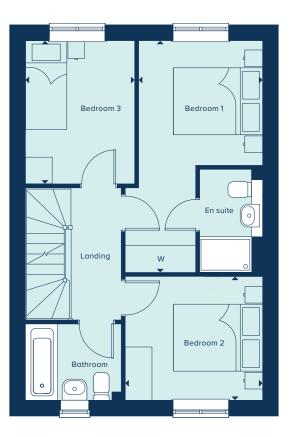


GROUND FLOOR

KITCHEN / DINING AREA 4.75m x 3.11m 15'7" x 10'2"

LIVING ROOM

5.31m x 3.15m 17'5" x 10'4"



FIRST FLOOR

BEDROOM 1

5.19m x 2.77m 17'0" x 9'1" BEDROOM 2

3.07m x 2.77m BEDROOM 3

3.21m x 2.45m 10'6" x 8'0"

C Cupboard W Wardrobe

Please note, the digital illustrations are for illustration purposes only and any may not accurately depict elevation materials, gradients, landscaping or street furniture and may be subject to change. Whilst every effort has been made to ensure that the measurements and dimensions referred to in this brochure are an accurate reflection of the dimensions and measurements of the plots when built, the dimensions may vary from the measurements shown in the brochure save that any such variation shall be no greater than +/- 50mm of the measurements referred to in the brochure. You are strongly advised, therefore, not to order any carpets, appliances or any other goods which depend on precise dimensions before carrying out an actual measurement within your reserved plot. Whilst every reasonable effort has been made to ensure that the information contained in this brochure is correct, it is designed specifically as a guide only and does not constitute or form any part of a contract of sale transfer or lease unless any point that you specifically want to rely on is confirmed in writing by Crest Nicholson and is referred to in the contract. Please ask a sales executive for further details. Crest Nicholson is a registered developer with the New Homes Quality Code. Please speak to a sales executive if you need further help with any marketing material including provision in another format. 1011365/December 2023.



10'1" x 9'1"



THE ROCHFORD

With flexible open-plan living space and generously sized bedrooms, The Rochford is an attractive family home. The downstairs benefits from a substantial, bright and airy living room. A versatile kitchen-dining area with ample space for relaxation or play is ideally suited to family life. Upstairs are three bedrooms with an ensuite to the main bedroom and an additional family bathroom. All fixtures and fittings, kitchen and sanitaryware are of excellent quality.

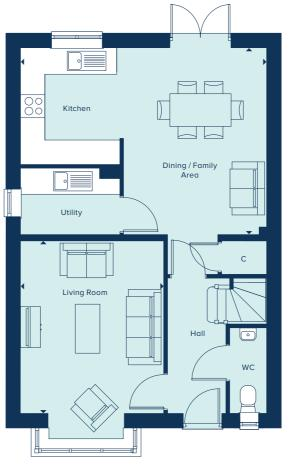


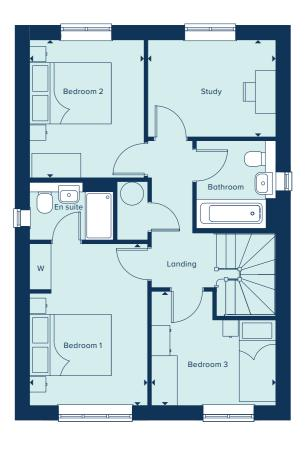


THE ROCHFORD

3 Bedroom Home

crestnicholson.com





GROUND FLOOR

KITCHEN / DINING /	FAMILY AREA
6.03m x 4.58m	19'9" x 15'0"
LIVING ROOM	
4.22m x 3.51m	13'10" x 11'6"

FIRST FLOOR	
BEDROOM 1	
3.96m x 2.89m	13'0 x 9'6"
BEDROOM 2	
3.38m x 2.80m	11'1" x 9'2"
BEDROOM 3	
3.04m x 2.80m	10'0" x 9'2"
STUDY	
3.13m x 2.38m	10'3" x 7'9"

C Cupboard W Wardrobe • Specification







THE DORKING

4 Bedroom Home

crestnicholson.com

THE DORKING

The Dorking is a spacious and flexible four-bedroom family home of high quality throughout. Spread over two-storeys, it offers ample living and entertaining spaces including a generous kitchen-dining area and a separate living room, both of which benefit from an abundance of natural light. A study allows for the option of providing a home-working space, or alternatively can be used as a snug or playroom. Upstairs, both the large main bedroom and guest bedroom feature an en suite and two further bedrooms share a family bathroom.

4 BEDROOM HOME

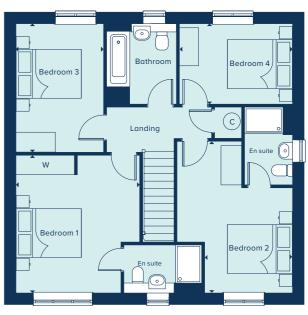
GROUND FLOOR

KITCHEN / DINING /	FAMILY AREA
8.50m x 3.20m	27'11" x 10'6"
LIVING ROOM	
4.93m x 3.55m	16'2" x 11'8"
STUDY	
3.25m x 2.60m	10'8" x 8'6"



FIRST FLOOR

BEDROOM 1	
4.23m x 3.75m	13'11" x 12'4"
BEDROOM 2	
4.65m x 2.70m	15'3" x 8'10"
BEDROOM 3	
3.95m x 2.69m	13'0" x 8'10"
BEDROOM 4	
3.48m x 2.47m	11'5" x 8'1"



C Cupboard W Wardrobe • Specification







THE FILEY

4 Bedroom Home

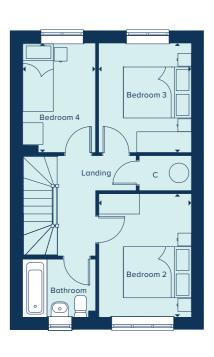
crestnicholson.com

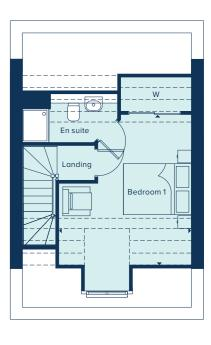
THE FILEY

Generously sized bedrooms make The Filey a popular choice with families. The downstairs features a flexible open-plan kitchen-dining area, in addition to a seperate living room. On the first floor, each of the three bedrooms are well proportioned and share a family bathroom. While the entire second floor hosts the main bedroom suite. The house also benefits from a downstairs cloakroom, ample storage and generous quantities of natural light.









GROUND FLOOR

LIVING ROOM	
4.96m x 3.19m	16'3" x 10'5'
KITCHEN / DINING AF	REA
4.78m x 2.79m	15'8" x 9'2'

FIRST FLOOR	
BEDROOM 2	
3.63 x 2.72m	11'11" x 8'11"
BEDROOM 3	
3.21 x 2.73m	10'6" x 8'11"
BEDROOM 4	
3.21m x 2.14m	10'6" x 7'0"

SECOND FLOOR

BEDROOM 1 4.87m x 3.85m 15'11" x 12'7"

C Cupboard W Wardrobe ---- Reduced ceiling Height • Specification





THE KESWICK

Set over two-storeys, The Keswick is a spacious and intelligently laid-out family home. Its open-plan kitchen-dining area forms the heart of the house and a generous living room looks out over the private garden through patio doors. The ground floor study with its bay window also benefits from considerable natural light, providing a private space for homeworking. Upstairs, the large main bedroom has the benefit of an en suite and three further bedrooms share a family bathroom.





THE KESWICK

4 Bedroom Home

crestnicholson.com

GROUND FLOOR

KITCHEN / DINING AREA

6.70m x 3.03m 21'11" x 9'11" LIVING ROOM 4.81m x 3.35m 15'9" x 11'0" STUDY 3.41m x 2.47m 11'2" x 8'1"



FIRST FLOOR	
BEDROOM 1	
4.35m x 3.48m	14'3" x 11'5"
BEDROOM 2	
3.13m x 3.01m	10'3" x 9'10"
BEDROOM 3	
2.94m x 2.91m	9'8" x 9'6"
BEDROOM 4	
3.67m x 2.49m	12'1" x 8'2"



C Cupboard W Wardrobe • Specification







THE LANCING

4 Bedroom Home

crestnicholson.com

THE LANCING

As you enter The Lancing, you are guaranteed a warm welcome. The entrance hall provides a sense of space that prevails throughout the house. With access from the hall and the dining/family area the spacious lounge provides a separate area to relax. The patio doors further add to this sense of openness and provide direct access into the garden. Each of the four bedrooms is generously proportioned and the main bedroom has an en suite. With four bedrooms, there's the opportunity to utilise a bedroom as a home office. Space, light and flexibility are the hallmarks of this house.

4 BEDROOM HOME

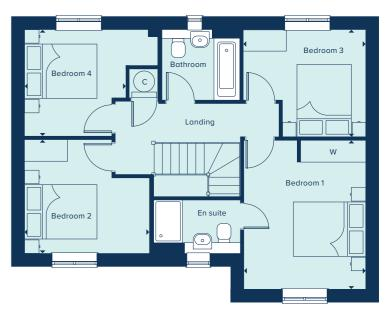
GROUND FLOOR

KITCHEN / DINING /	FAMILY AREA
9.40m x 2.95m	30'10" x 9'8"
LIVING ROOM	
4.05m x 3.36m	13'3" x 11'0"
STUDY	
3.06m x 2.04m	10'0" x 6'8"



FIRST FLOOR

BEDROOM 1	
4.10m x 3.36m	13'5" x 11'0"
BEDROOM 2	
3.45m x 3.14m	11'4" x 10'3"
BEDROOM 3	
3.38m x 2.96m	11'1" x 9'8"
BEDROOM 4	
2.94m x 2.81m	9'8" x 9'3"



C Cupboard W Wardrobe • Specification





THE MARLBOROUGH

The Marlborough is ideally suited to modern family living, featuring ample flexible spaces. The elegant hallway provides access to the central living areas: an open-plan kitchen-dining area with utility room and a spacious, light-filled living room. Upstairs are four large bedrooms, with the main bedroom benefiting from an en suite.





THE MARLBOROUGH

4 Bedroom Home

crestnicholson.com

GROUND FLOOR

KITCHEN / DINING / FAMILY AREA
6.82m x 3.33m 22'4" x 10'11"

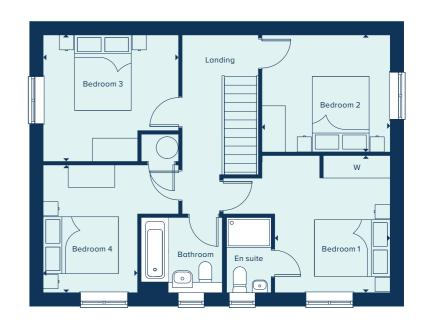
LIVING ROOM
6.82m x 3.49m 22'4" x 11'5"



FIRST FLOOR BEDROOM 1 3.63m x 3.05m 11'1" x 10'0" BEDROOM 2 3.39m x 3.09m 11'2" x 10'2" BEDROOM 3 3.58m x 3.35m 11'9" x 11'0" BEDROOM 4

11'1" x 8'2"

3.38m x 2.50m



C Cupboard W Wardrobe • Specification





THE ROMSEY

With flexible open-plan living space and generously sized bedrooms, The Romsey is an attractive family home. The downstairs benefits from a substantial, bright and airy living room. A versatile kitchen-dining area with ample space for relaxation or play is ideally suited to family life. Upstairs are four bedrooms with an ensuite to the main bedroom and an additional family bathroom. All fixtures and fittings, kitchen and sanitaryware are of excellent quality.

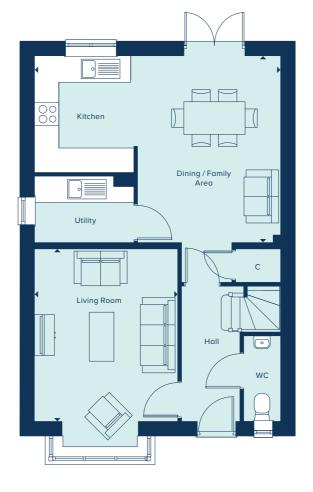


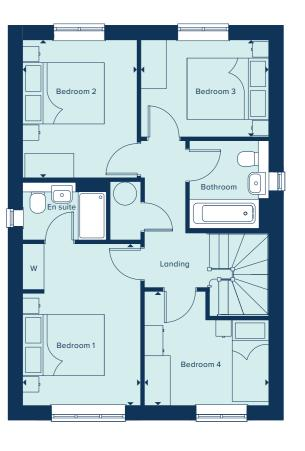


THE ROMSEY

4 Bedroom Home

crestnicholson.com





GROUND FLOOR

KITCHEN / DINING / FAMILY AREA 6.03m x 4.58m 19'9" x 15'0" LIVING ROOM

4.22m x 3.51m 13'10" x 11'6"

FIRST FLOOR	
BEDROOM 1	
3.96m x 2.89m	13'0 x 9'6"
BEDROOM 2	
3.38m x 2.80m	11'1" x 9'2"
BEDROOM 3	
3.13m x 2.38m	10'3" x 7'9"
BEDROOM 4	
3.04m x 2.80m	10'0" x 9'2"

C Cupboard W Wardrobe • Specification







THE WINKFIELD

4 Bedroom Home

crestnicholson.com

THE WINKFIELD

Arranged over two-storeys, The Winkfield is an enviable family home. Its ample space perfectly accommodates entertaining, family life and homeworking. The downstairs features a flexible open-plan kitchen-dining area, in addition to a generously-sized living room and a separate home office. Upstairs, each of the four bedrooms are well proportioned with the large main bedroom featuring an en suite.

4 BEDROOM HOME

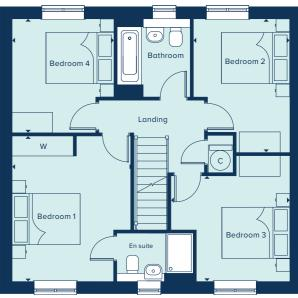
GROUND FLOOR

KITCHEN / DINING / FAMILY AREA			
8.16m x 2.75m	26'9" x 9'0"		
LIVING ROOM			
4.82m x 3.50m	15'10" x 11'6"		
STUDY			
2.96m x 2.46m	9'8" x 8'1"		



FIRST FLOOR

BEDROOM 1	
4.27m x 3.48m	14'0" x 11'5"
BEDROOM 2	
3.93m x 2.84m	12'11" x 9'4"
BEDROOM 3	
3.50m x 3.10m	11'6" x 10'2"
BEDROOM 4	
3.35m x 2.99m	11'0" x 9'10"



C Cupboard W Wardrobe • Specification







SPECIFICATION

Your brand new Crest Nicholson home benefits from attractive styling and modern integrated appliances.	2 & 3 Bedroom Home	4 Bedroom Home *	4 Bedroom Home
KITCHEN			
Choice of soft close fitted kitchen complete with laminate worksurface and upstand (subject to stage of construction)	•	•	•
Electric single built-in oven in stainless steel	•		
Electric built-under 1½ oven in stainless steel		•	
Electric built-in double oven in stainless steel			•
4 ring electric ceramic hob	•	•	
4 zone electric induction hob			•
Stainless steel splashback behind hob	•	•	•
Stainless steel chimney extractor hood	•	•	•
Energy efficient integrated fridge/freezer	•	•	•
Energy efficient integrated dishwasher		•**	•
Energy efficient integrated washing machine ***	•	•***	
Single bowl sink and drainer in stainless steel	•	•	
1.5 bowl sink and drainer in stainless steel			•
Single lever chrome mixer tap	•	•	•
BATHROOM, EN SUITE AND CLOAKROOM			
Contemporary white sanitaryware	•	•	•
Chrome thermostatic bath shower mixer with shower kit and screen	•	•	•
Soft close toilet seats	•	•	•
Full height tiling to bath with shower and folding bath screen	•	•	•
Full height tiling to enclosed shower area where applicable	•	•	•
Half height tiling to walls where other sanitaryware is fitted in bathroom and en suite	•	•	•
Heated white towel rail to bathrooms and en suites	•	•	•
Tiled splashback to basin in cloakroom	•	•	•
Energy efficient downlights in cloakroom	•	•	•





	2 & 3 Bedroom Home	4 Bedroom Home	4 Bedroom Home
UTILITY ROOM		•	•
Sink to utility rooms *****	•	•	•
External door to utility rooms ******	•	•	•
ELECTRICAL			
Low energy LED downlighters in white to kitchen	•	•	•
Low energy LED downlighters in white to bathroom, cloakroom and en suite	•	•	•
Low energy lighting in all other areas	•	•	•
TV and data point to living room & TV point to main bedroom	•	•	•
Telecommunications to the home including fibre for broadband capabilities	•	•	•
DECORATION			
White emulsion to all rooms and ceilings	•	•	•
White gloss to window boards, internal doors, skirting and architraves	•	•	•
JOINERY AND DOORS			
Front door with multipoint locking system and chrome ironmongery	•	•	•
White PVCu windows and patio doors with white ironmongery	•	•	•
White internal doors with chrome ironmongery	•	•	•
Fitted wardrobes to main bedroom with soft close sliding mirror fronted doors	•	•	•
HEATING			
Air source heat pump	•	•	•
Waste water heat recovery	•	•	•
Smart thermostat	•	•	•
EXTERNAL FINISHES			
Front gardens to be landscaped	•	•	•
Rear gardens topsoiled and rotovated	•	•	•
External low energy security light fitted by front door	•	•	•
External tap	•	•	•
SECURITY AND PEACE OF MIND			
Smoke, heat and carbon monoxide detectors	•	•	•
Two years warranty and aftercare	•	•	•
Complete ten year warranty	•	•	•

^{*}Please note The Rochford is included in the 4 bedroom spec ***** Where a sink is shown on the floor plans ****** Where a utility room is fitted

Crest Nicholson follows warranty provider guidelines on number of plug sockets to install in homes, which require a minimum of: eight sockets in any kitchen (including appliances spurs); four double sockets in any living room; three double sockets in any study, two double sockets in any dining room, one double socket in any hallway and one double socket on any landing; three double sockets in any double bedroom; two double sockets in any single bedroom; one double socket in any dressing room and two double sockets in any other rooms.

Whilst every effort has been made to ensure that the contents and specification in this brochure is correct and accurate at the time of creation, it may be subject to change and Crest Nicholson reserves the right to amend the contents and specification at any time prior to completion. This contents and specification does not in any way constitute or form any part of a contract of sale transfer or lease. Please ask a sales executive for further details. Crest Nicholson is a registered developer with the New Homes Quality Code. Please speak to a sales executive if you need further help with any marketing material including provision in another format. 1011784/May 2024



^{*}Please note The Rochford is included in the 4 bedroom spec **Integrated dishwasher included if there is a utility room and in The Lancing ***Integrated washing machine included if there is no utility room. ****with a space available for a washing machine in The Lancing (washing machine not included however)



SAFFRON FIELDS AT KINGS WARREN

Off Thistle Way, Red Lodge, Bury St Edmunds, Suffolk, IP28 8GP

For all enquiries please call

01638 445 108 crestnicholson.com/saffronfields



House Type Illustration

Please note, the digital illustrations are for illustration purposes only and any may not accurately depict elevation materials, gradients, landscaping or street furniture and may be subject to change. Whilst every effort has been made to ensure that the measurements and dimensions referred to in this brochure are an accurate reflection of the dimensions and measurements of the plots when built, the dimensions may vary from the measurements shown in the brochure save that any such variation shall be no greater than +/- 50mm of the measurements referred to in the brochure. You are strongly advised, therefore, not to order any carpets, appliances or any other goods which depend on precise dimensions before carrying out an actual measurement within your reserved plot. Whilst every reasonable effort has been made to ensure that the information contained in this brochure is correct, it is designed specifically as a guide only and does not constitute or form any part of a contract of sale transfer or lease unless any point that you specifically want to rely on is confirmed in writing by Crest Nicholson and is referred to in the contract. Please ask a sales executive for further details. Crest Nicholson is a registered developer with the New Homes Quality Code. Please speak to a sales executive if you need further help with any marketing material including provision in another format.

Development Map/Site Plan

Please note, the digital illustrations are for illustration purposes only and any may not accurately depict elevation materials, gradients, landscaping or street furniture. Whilst every effort has been made to ensure that the information in this site map is correct and accurate at the time of creation, it may be subject to change and Crest Nicholson reserves the right to amend the layout of the development. The location of affordable homes is indicative only. The remaining homes on the development are available for open market sale (including multi-unit sales) to purchasers, who could be private individuals or another type of purchaser (for example local authorities, housing associations or other commercial landlords), and, therefore, the mix of tenures on a development may change. This site map does not in any way constitute or form any part of a contract of sale transfer or lease. Please ask a sales executive for further details. 1011784/May 2024.

