
ROSE GREEN



THIS EXCITING NEW DEVELOPMENT IS WITHIN WALKING DISTANCE OF SCENIC PAGHAM BEACH ON THE WEST SUSSEX COAST AND CLOSE TO BOGNOR REGIS AND THE HISTORIC, CATHEDRAL CITY OF CHICHESTER.



The village is home to shops, pubs, sports clubs, schools and Pagham's shingle beach is popular for swimming yachting, walking and windsurfing. The RSPB's peaceful 1400-acre Pagham Harbour Nature Reserve is a haven for wildlife.

The lively resort of Bognor Regis is approximately 3 miles away and charming Chichester with its Roman ruins and 900-year-old cathedral, is less than 6 miles. The rolling South Downs National Park is only a half hour drive.

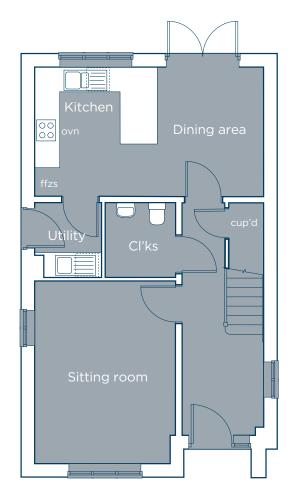
The B2166 links Pagham to Bognor Regis and to Chichester. From there you can join the A27, the coastal trunk that connects Eastbourne with Southampton. It also gives access to the A3(M) and M275 and M27 at Portsmouth. From Chichester trains run regularly to Brighton, London Victoria, Gatwick Airport, Portsmouth and Southampton.

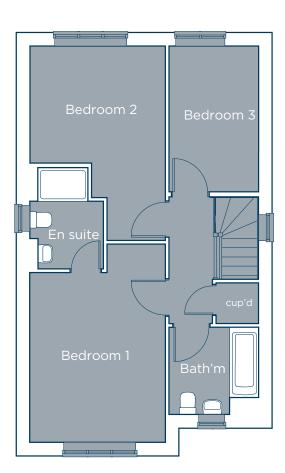
Our range of 3 & 4 bedroom homes embrace contemporary design, while retaining classic architecture and traditional build quality. They include popular features such as open-plan living areas, stylish fitted kitchens, bi-fold doors and spacious master bedrooms with en suites.

So, if you're looking for a quality new home close to the West Sussex coast your search ends here!



PLOTS 56 & 57





GROUND FLOOR

Kitchen / dining area 5.52 x 3.12 18' 1" x 10' 2"Sitting room4.42 x 3.40 14' 6" x 11' 2"



FIRST FLOOR	
Bedroom 1	4.12 x 3.28 13' 6" x 10' 9"
Bedroom 2	3.28 × 2.83 10' 9" × 9' 3"
Bedroom 3	3.53 x 2.18 11' 7" x 7' 2"



AVAILABLE TO RESERVE OFF PLAN NOW WITH ANTICIPATED COMPLETION SEPTEMBER 2024

PLOT 20

GROUND FLOOR

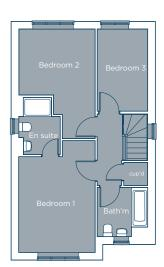
Kitchen / dining area 5.52 x 3.12 18' 1" x 10' 2"Sitting room4.42 x 3.40 14' 6" x 11' 2"



FIRST FLOOR

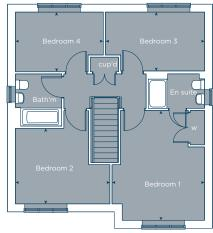
Bedroom 1	4.12 × 3.28 13' 6" × 10' 9"
Bedroom 2	3.28 × 2.83 10' 9" × 9' 3"
Bedroom 3	3.53 x 2.18 11' 7" x 7' 2"





PLOTS 21 & 53





GROUND FLOOR

Kitchen / dining area	7.77 x 3.38 25' 6" x 11' 1"
Sitting room	5.04 x 3.39 16' 6" x 11' 1"
Study	2.04 x 2.03 6' 8" x 6' 8"

- Q

Bedroom 1 Bedroom 2 Bedroom 3 Bedroom 4

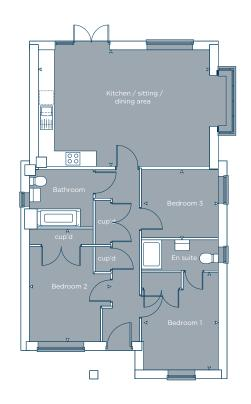
FIRST FLOOR

4.53 × 3.83 14' 10" × 12' 7" 3.87 × 3.12 12' 8" × 10' 3" 4.08 × 2.43 13' 5" × 8' 0" 3.62 × 2.47 11' 11" × 8' 1"

AVAILABLE TO RESERVE OFF PLAN NOW WITH ANTICIPATED HANDOVER DECEMBER 2024

PLOT 60 & 84 GROUND Kitchen 3.16 x 2.69 10' 4" x 8' 9" Dining area 3.14 x 2.37 10' 3" x 7' 9" Sitting room 5.53 x 3.32 18' 1" x 10' 10" FIRST Bedroom 1 5.53 x 3.35 18' 2" x 11' 0" Bedroom 2 3.60 x 3.27 11' 10" x 10' 9" Bedroom 3 3.65 x 2.19 12' 0" x 7' 2"

PLOTS 64 & 84



GROUND FLOOR

Kitchen / dining area	6.76 x 4.57 22' 2" x 14' 11"
Bedroom 1	3.86 x 2.94 12' 8" x 9' 11"
Bedroom 2	4.44 × 3.19 14' 7" × 10' 6"
Bedroom 3	3.04 × 2.69 10' 0" × 8' 10"

LAUNCHING FOR RESERVATION AUTUMN 2024 WITH ANTICIPATED HANDOVER FEBRUARY 2025

PLOTS 22, 42 & 45

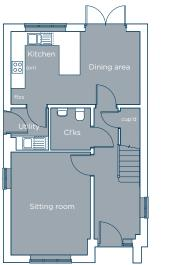
GROUND FLOOR

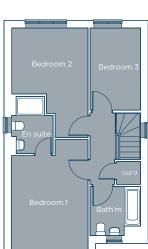
Kitchen / dining area 5.52 x 3.12 18' 1" x 10' 2"Sitting room4.42 x 3.40 14' 6" x 11' 2"



FIRST FLOOR

Bedroom 1	4.12 x 3.28 13' 6" x 10' 9"
Bedroom 2	3.28 × 2.83 10' 9" × 9' 3"
Bedroom 3	3.53 x 2.18 11' 7" x 7' 2"





PLOT 24

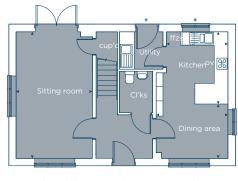
GROUND

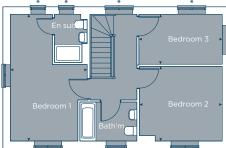
Kitchen	3.16 x 2.69 10' 4" x 8' 9"
Dining area	3.14 x 2.37 10' 3" x 7' 9"
Sitting room	5.53 x 3.32 18' 1" x 10' 10"



FIRST

Bedroom 1	5.53 x 3.35 18' 2" x 11' 0"
Bedroom 2	3.60 x 3.27 11' 10" x 10' 9"
Bedroom 3	3.65 x 2.19 12' 0" x 7' 2"





SPECIFICATION



KITCHENS

- Symphony kitchen
- Stainless steel sink and drainer (single and a half bowl) with chrome mixer tap
- Hob with built-in oven, with stainless steel splashback
- Integrated 50/50 fridge freezer
- Space for integrated dishwasher with plumbing and electrics (including removable base unit)
- Washing machine with plumbing and electrics

PLUMBING AND HEATING

- Gas central heating with wall mounted combi-boiler, programme selector and room thermostat(s)
- Thermostatic valves to all radiators (with the exception of rooms with separate thermostat control)

ELECTRICAL

- Combined usb / double sockets in kitchen
 and master bedroom
- Multi-media point in living room
- TV point to master bedroom and family room (where applicable)
- Mains wired smoke detectors with battery back-up
- Battery powered Carbon Monoxide detector (wall mounted) to be provided for each floor

BATHROOMS, EN-SUITES AND CLOAKROOMS (WHERE APPLICABLE)

- Contemporary white Studio Echo sanitaryware suite
- Close coupled WC to cloakroom
- Low profile shower tray with glass enclosure
- Handheld hair wash attachment
- Porcelanosa wall tiling (splashback, halfheight over bath, and full-height to shower cubicle)
- Shaver socket / toothbrush charger to main en-suite

INTERNAL FINISHES

- Flooring to kitchen and bathrooms
- Carpet in all other rooms
- White painted walls and smooth white ceilings

DOORS AND WINDOWS


- Front door with multi-point security locking system and security chain
- Chrome front door numbers
- PVCu double glazing to windows
- Double glazed PVCu French doors

EXTERNAL

- External light fitted to front porch and wiring for external light to rear door
- Mains operated doorbell (push), satin chrome finish
- Enclosed fenced rear garden, and garden gate (where applicable)
- Landscaped front gardens
- Turfed rear garden
- Fitted external tap









HOOK LANE, ROSE GREEN, BOGNOR REGIS, PO21 3PE



Shared Ownership Department 01403 602 681 shared.ownership@cubittandwest.co.uk

These particulars are provided as a general guide and do not constitute any part of an offer or contract. Whilst every endeavour has been made to provide accurate measurements and a fair description of the properties, this information is not guaranteed. This brochure is intended to provide an indication of the general style of our development. We reserve the right to alter or vary the plans, design and specification at any time for any reason without prior notice. External finishes and elevational treatments to the houses, garages and parking shown may vary or change including positions of doors and windows. Sanitary-ware and kitchen finishes may differ from those shown in images. Please note dimensions are approximate +/- 50mm and are not intended to be used for carpet sizes, appliance spaces or furniture items. Please ask your sales consultant for current information when reserving your new home. Information is correct at the time of going to print.