PREDICTED ENERGY ASSESSMENT



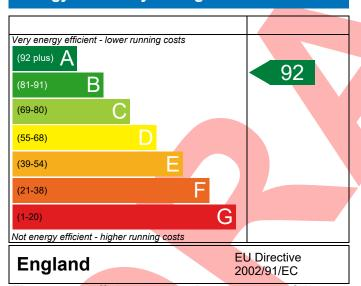
Plot 52, Millfield Nurseries, Spalding Common, Dwelling type: House, Semi-Detached

Spalding, Date of assessment: 19/05/2022 Lincs, Produced by: Jake Eaton PE11 3AU Total floor area: 87.08 m²

This document is a Predicted Energy Assessment for properties marketed when they are incomplete. It includes a predicted energy rating which might not represent the final energy rating of the property on completion. Once the property is completed, this rating will be updated and an official Energy Performance Certificate will be created for the property. This will include more detailed information about the energy performance of the completed property.

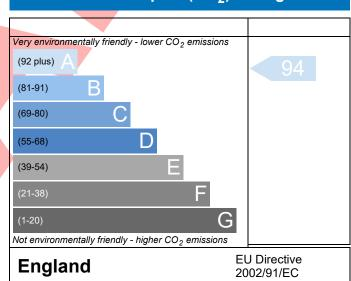
The energy performance has been assessed using the Government approved SAP2012 methodology and is rated in terms of the energy use per square meter of floor area; the energy efficiency is based on fuel costs and the environmental impact is based on carbon dioxide (CO₂) emissions.

Energy Efficiency Rating



The energy efficiency rating is a measure of the overall efficiency of a home. The higher the rating the more energy efficient the home is and the lower the fuel bills are likely to be.

Environmental Impact (CO₂) Rating



The environmental impact rating is a measure of a home's impact on the environment in terms of carbon dioxide (CO₂) emissions. The higher the rating the less impact it has on the environment.

This report has not been submitted through the Elmhurst Energy members' portal, therefore results are subject to change when the dwelling is completed.



BUILDING REGULATION COMPLIANCE Calculation Type: New Build (As Designed)



	PE11 3AU Plot 52				Issued on Date	19/05/202
Assessment Reference	001			Prop Type Ref	Type G Semi	
	Plot 52, Millfield Nurse	eries, Spalding Co	ommon, Spalding	g, Lincs, PE11 3.	AU	
SAP Rating		92 A	DER	7.84	TER	17.11
Environmental		94 A	% DER <ter< td=""><td></td><td>54.17</td><td></td></ter<>		54.17	
CO₂ Emissions (t/year)		0.46	DFEE	40.69	TFEE	47.84
General Requirements (Compliance	Pass	% DFEE <tfee< td=""><td></td><td>14.95</td><td></td></tfee<>		14.95	
Assessor Details Mr.	Jake Eaton, Jake Eator	n, Tel: 014002834	471, jake@aerat	ech.co.uk	Assessor ID	P711-0001
Client						
SUMARY FOR INPUT DAT	TA FOR New Build (As	Designed)				
riterion 1 – Achieving t	ne TER and TFEE rate					
a TER and DER						
Fuel for main heating		Mains g	as			
Fuel factor		1.00 (ma	ains gas)			
Target Carbon Dioxid	17.11			kgCO ₂ /m ²		
Dwelling Carbon Diox	7.84			kgCO₂/m²	Pass	
		-9.27 (-5	54.2%)		kgCO₂/m²	
b TFEE and DFEE						
Target Fabric Energy	47.84			kWh/m²/yr		
Dwelling Fabric Energ	40.69			kWh/m²/yr		
		-7.1 (-14	.9%)		kWh/m²/yr	Pass
riterion 2 – Limits on de	esign flexibility					
Limiting Fabric Stand	ards					
2 Fabric U-values						
Element	A	verage		Highest		
External wall	0.	23 (max. 0.30)		0.23 (max. 0.7	0)	Pass
Party wall	0.	00 (max. 0.20)		-		Pass
Floor	0.	12 (max. 0.25)		0.12 (max. 0.7	0)	Pass
Roof	0.	0.13 (max. 0.20)		0.13 (max. 0.35)		Pass
Openings	1.38 (max. 2.00)			1.40 (max. 3.30	0)	Pass
2a Thermal bridging						
Thermal bridging	calculated from linear	thermal transmit	tances for each j	junction		
3 Air permeability		7				
Air permeability a	t 50 pascals	5.01 (de	sign value)		m³/(h.m²) @ 50 Pa	3
Maximum		10.0			m ³ /(h.m ²) @ 50 Pa	
	iencies				., , , ,	_

This report has not been submitted through the Elmhurst Energy members' portal, therefore results are subject to change when the dwelling is completed.



4 Heating efficiency

BUILDING REGULATION COMPLIANCE Calculation Type: New Build (As Designed)



Main heating system	Boiler system with radiators or underfloor - Mains gas Data from database	Pass
	Ideal LOGIC COMBI ESP1 24	
	Combi boiler	
	Efficiency: 89.6% SEDBUK2009 Minimum: 88.0%	
Secondary heating system	None]
5 Cylinder insulation	None	
Hot water storage	No cylinder	1
_	No cylinder	
<u>6 Controls</u>		1
Space heating controls	Programmer, room thermostat and TRVs	Pass
Hot water controls	No cylinder	
Boiler interlock	Yes	Pass
7 Low energy lights		
Percentage of fixed lights with low-energy fittings	100 %	
Minimum	75 %	Pass
8 Mechanical ventilation		
Continuous extract system (decentralised)		
Specific fan power	0.1100 0.1400]
Maximum	0.7	Pass
Criterion 3 – Limiting the effects of heat gains in sum	mer	
9 Summertime temperature		
Overheating risk (East Pennines)	Not significant	Pass
Based on:		_
Overshading	Average]
Windows facing North	4.19 m², No overhang	
Windows facing East	1.20 m², No overhang	
Windows facing South	11.11 m², No overhang]
Air change rate	4.00 ach]
Blinds/curtains	Light-coloured curtain or roller blind, closed 50% of daylight hours	
Criterion 4 – Building performance consistent with D	ER and DFEE rate	_
Party Walls		
Туре	U-value	
Filled Cavity with Edge Sealing	0.00 W/m²K	Pass
Air permeability and pressure testing		
3 Air permeability		
Air permeability at 50 pascals	5.01 (design value) m ³ /(h.m ²) @ 50 Pa	
Air permeability at 50 pascals Maximum	5.01 (design value) m³/(h.m²) @ 50 Pa 10.0 m³/(h.m²) @ 50 Pa	Pass
	5.01 (design value) m³/(h.m²) @ 50 Pa 10.0 m³/(h.m²) @ 50 Pa	Pass

This report has not been submitted through the Elmhurst Energy members' portal, therefore results are subject to change when the dwelling is completed.



Regs Region: England Elmhurst Energy Systems SAP2012 Calculator (Design System) version 4.14r19

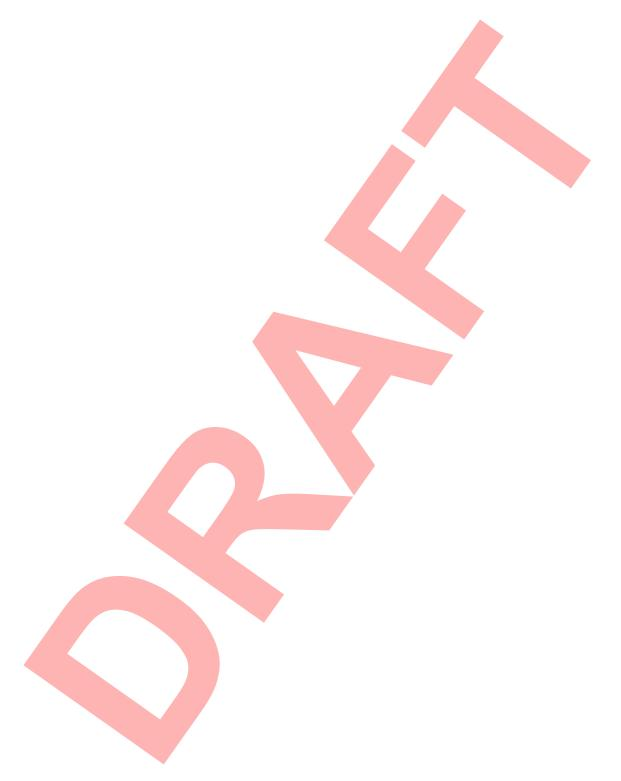
BUILDING REGULATION COMPLIANCE Calculation Type: New Build (As Designed)



10 Key features

Party wall U-value Floor U-value Photovoltaic array

0.00	W/m²K
0.12	W/m²K
1.50	kW



This report has not been submitted through the Elmhurst Energy members' portal, therefore results are subject to change when the dwelling is completed.

