



# Experts in Shared Ownership

SO Resi is delighted to offer the opportunity to buy these beautifully designed Shared Ownership homes by Pinnacle **Spaces in association with Zen Housing.** 

SO Resi is dedicated to helping more people buy their own home with Shared Ownership – building strong communities of homeowners living in places they love.

We have been leading the way in Shared Ownership for years, so we know exactly how to make buying your new home simple and straightforward. If you'd like to enjoy life at Wembley Way, we are on hand to help. Our team will explain the costs clearly and work out what's affordable for you. If you decide to go ahead, we'll be there to answer all your questions on your journey to owning one of these apartments.

### **How does Shared Ownership work?**

It's easy. You start by buying just a share of your home, with a lower deposit and a smaller mortgage – plus a monthly payment on the rest. You can buy more in the future as your income grows, and sell your share whenever it's time to move on.

Email: sales@soresi.co.uk

# Enjoy the high life

Welcome to SO Resi Wembley Way, an elegant collection of light-filled studio, one, two and three-bedroom homes in a sophisticated new building, with eyecatching views and private outdoor space for all apartments.

These stylish, energy-efficient homes are the quintessence of desirable contemporary living at the epicentre of north-west London's most talked-about new cultural destination, Wembley Park. Enjoy world-class entertainment, sports, dining, shopping and cultural moments from home. Unwind in Union Park or visit the local shops and restaurants.

Central London is just a short tube ride from nearby Wembley Park Station for the perfect fusion of big city life with a welcoming and vibrant local neighbourhood.





# Destination living

Discover life in London's new cultural and leisure sweetspot, where unmissable entertainment and sporting events meet superior shopping choices, international fine dining and a vibrant nightlife – all set among reenergising tree-lined green spaces and gardens.


Wembley Stadium, the OVO Arena and Boxpark Wembley are just part of what's giving Wembley Park its world-class vibe. There's innovative theatre at the Troubadour, while Wembley Park Retail Centre and the London Designer Outlet make offline fashion fun. Food shopping is a pleasure too, with local shops including Bread Ahead, Tian Tian, Sainsbury's and Amazon Fresh. For your home, there is the local antiques market.

There's a growing network of green transport and cycling routes for laidback local exploring. Walk or cycle to acres of tranquil green space and blue water in Wembley Park, Union Park and the natural havens of nearby Fryent Country Park and the Welsh Harp Reservoir.

Families of all ages love the many leisure-time options, with outdoor activities like windsurfing at the Welsh Harp topping the list. Schools in the area have strong Ofsted ratings.

For that big city buzz, Central London commuting is simple, with speedy links from Wembley Park underground station to Baker Street and Bond Street, where you can hop straight on the Elizabeth Line.





## Wembley Stadium

8 minutes

Never miss another moment of high-profile modern culture or sport. With this world-renowned venue practically around the corner, you can be part of the action and energy, whatever the event.



8 minutes

An idyll for fashion icons, this retail destination is one of London's most popular retail destinations. Those 'where did you get it' finds can be yours as soon as they land so you can styleset way ahead of the rest.



5 minutes

Buzzy vibes from over 20 world food stalls, craft beer and cocktails with soundtracks from local DJs, plus breakout fun in the PLAY area makes London's largest Boxpark a regular stop for locals.



Among 260 green acres, you'll discover a surviving area of traditional Middlesex countryside and much more. Look for the Saxon track, spot rare plants or just breathe and relax by the hilltop fishpond.



Brent Cross Shopping Centre

Enjoy destination shopping at North London's classic retail centre. Featuring favourites including Apple, Zara, M&S, Waitrose, Boots, a John Lewis and Fenwicks – and with free parking all day long, there's almost no reason to shop anywhere else. Welsh Harp Reservoir

Sail, windsurf and canoe at the 170-acre green-blue space filled with wetlands and wildlife. Wander waterside trails through woodlands and along a country lane that's part of London's Cycle Network.

Travel times are taken from Google and can vary depending on the time of day.

**35 minutes** 

a 15 minutes Things to do BOXPARK WEMBLEY EAT DRINK, PLAY

# Development overview

The development is an integral element of the transformation enhancing this vibrant, historic north-west London neighbourhood and creating high-quality living space for the future.

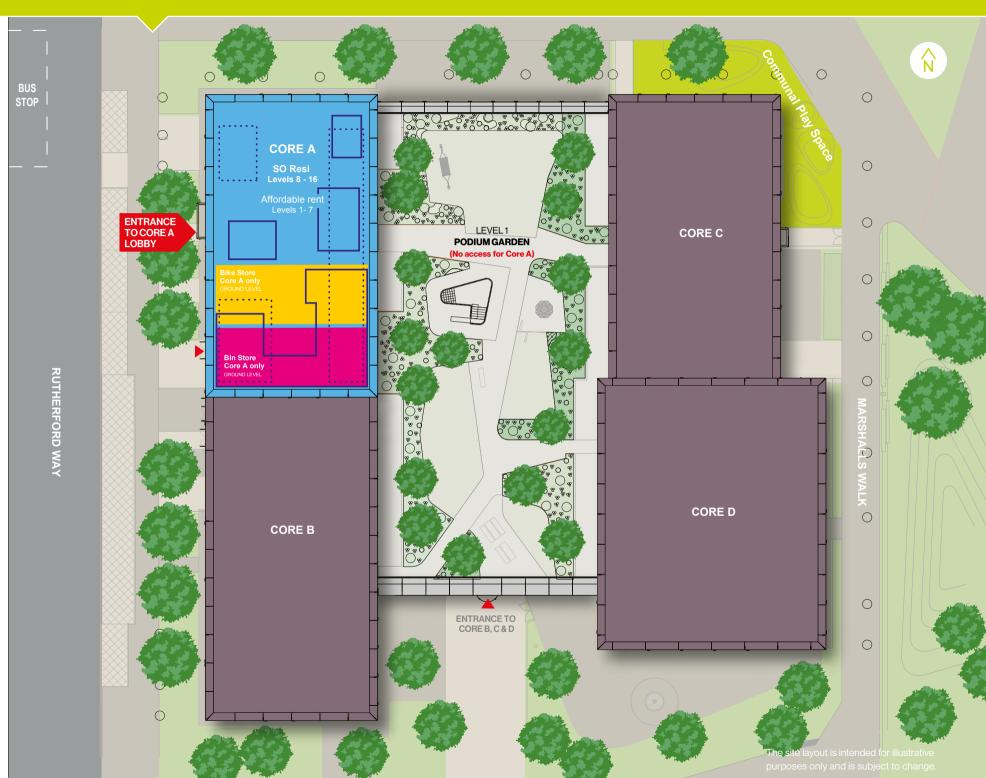
An iconic new building with a contemporary collection of 63 high-quality studio, 1, 2 and 3 bedroom apartments is set among beautiful landscaping that connects it seamlessly to the public space and world-class attractions and experiences of Wembley Park.

The elegant lines of the architecture are complemented by simple and spacious light-filled interiors. Energy-efficiency has been considered as a priority, as has security and privacy. Apartments also enjoy access to private outdoor space and sweeping views.

All residents benefit from secure cycle parking at the centre of the wide-ranging local cycling network, while landscaped pedestrian spaces create a safe and harmonious environment.



- SO Resi Shared Ownership Private and affordable rent
- Bike store Bin store
- Roof terrace (Level 17) Roof terrace (Level 10)
- Play space




# Roof terraces

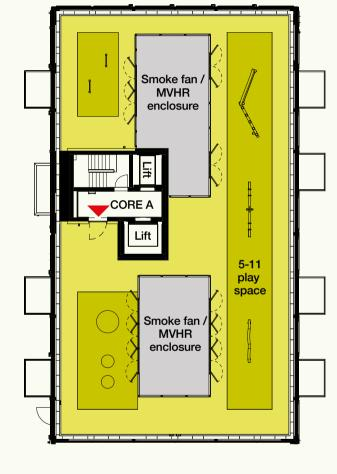
#### FLOOR 10

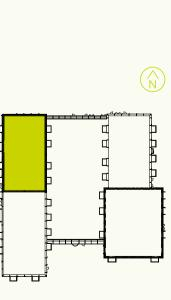
SO Resi Wembley Way residents will enjoy access to the communal roof terrace with a play area on the 10th and 17th floor.

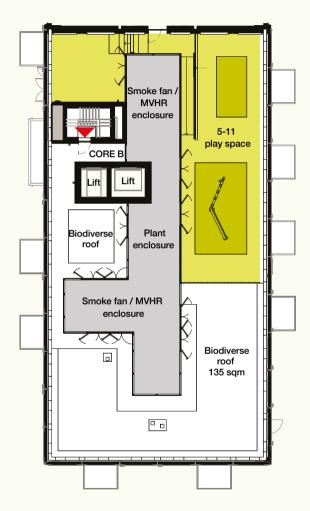


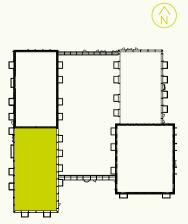
FLOOR 17













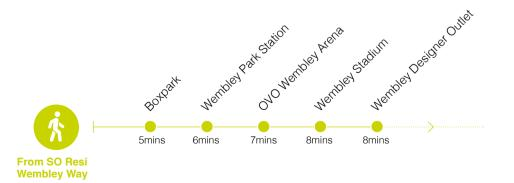
# Connectivity

6 mins walk









BOXPARK Brent Civic Centre OVO Arena Wembley London Designer Outlet **Wembley Stadium** Wembley Stadium Wembley Triangle







# Specification

#### General

- Private balconies to all homes
- SunVue white roller blind to living rooms and Origin black out roller blinds to bedrooms
- Egger Fjord Green wardrobe doors and architraves
- Manx Tomkinson Romeo Desert carpet
- Built in wardrobes to master bedroom
- Full height windows to selected apartments

#### Kitchens, Living and Dining

- Amtico Spacia Coastal Pine Barnwood flooring.
- Under wall cabinet LED lighting
- Brushed stainless steel door handles
- Dulux off white walls and ceilings
- Echo natural Kendal Oak cabinet doors White Sparkle Grain laminate worktop
- Stainless steel sink
- Kohler polished chrome mixer tap
- Brushed aluminium Samsung extractor fan
- Samsung 4 burner induction hob
- Samsung integrated 70l oven
- Samsung platinum silver freestanding fridge/freezer
- · Samsung full-size/slimline integrated dishwasher
- White Samsung washer/dryer

#### **Bathrooms and Ensuites**

- Marazzi 300x600mm floor tile in Grafite
- Villeroy & Boch 150x150mm wall tile in white
- FAP Ceramiche Roma 600x600mm vanity tiled frontal panel in Travertino matte
- Marmoarredo Extreme Night vanity top in Cloudy Black
- Kohler white basin
- Kohler chrome basin mixer
- Kohler chrome slow close mirror cabinet
- Kaldewei 1700x700mm white bath
- Mira chrome bath taps and shower
- Roman Haven 6 Power bath screen
- Kohler white wall hung toilet and seat
- Irsap chrome towel rail with thermostat

#### Security

- Audio-visual entry intercom system
- Communal cycle storage
- Fob-activated door entry system to building
- 180-degree viewer to front door of all units



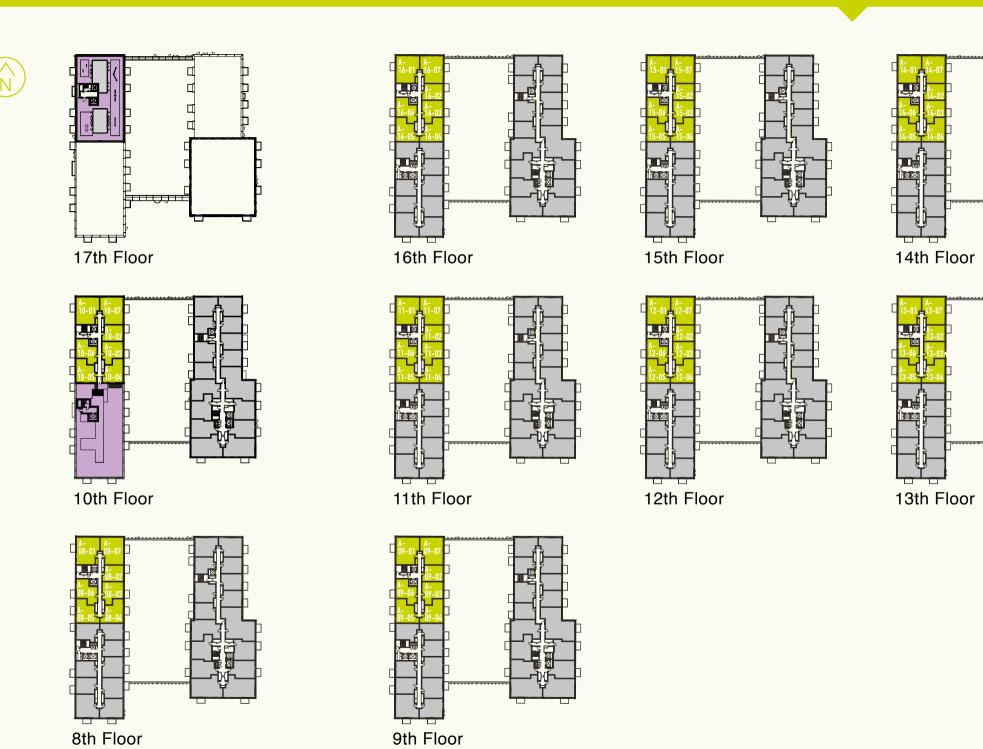
Every property at SO Resi Wembley Way is made to the highest standard.

Specifications stated in this brochure are for guidance only.

These particulars do not constitute any part of an offer or contract and are subject to change.

# Plot locator

- SO Resi
- Private and affordable rent
- Communal roof terrace



Type SB > Studio apartment

Type E > 1 bedroom apartment

Type I > 1 bedroom apartment

Type IB > 1 bedroom apartment

Type B > 2 bedroom apartment

Type AA > 1 bedroom apartment

Type AB > 2 bedroom apartment

Type CB > 1 bedroom apartment

Type F > 1 bedroom apartment

Type B > 3 bedroom apartment

Type WCAA > 2 bedroom apartment)

Type FB > 1 bedroom apartment

Plot	Flo
A-08-02	8
A-09-02	9
A-10-02	10
A-11-02	11
A-12-02	12
A-13-02	13
A-14-02	14
A-15-02	15
A-16-02	16

### Studio apartment





Room	
Living/Kitchen/Bedroom	
GIΔ	

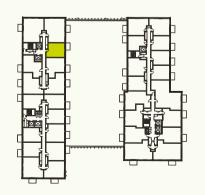
Metric

41 sq m

Imperial 5.65m x 6.72m 18' 6" x 22' 1"

441 sq ft

D Dishwasher F Fridge/Freezer W Washer/Dryer HIU Heating Interface Unit



All floor plans in this brochure are for general guidance only. All room dimensions are subject to a plus/minus 5% tolerance. Measures are from plans and "as built" represent the largest cross section of each room and may vary Size of balconies vary between apartments of the same type. Any dimensions shown are not intended to be used for carpet sizes, appliances, spaces or items of furniture. These particulars do not constitute any part of an offer or contract with regard to the specifications.

#### **CORE A**

Plot	Floo
A-08-03	8
A-09-03	9
A-10-03	10
A-11-03	11
A-12-03	12
A-13-03	13
A-14-03	14
A-15-03	15
A-16-03	16

### 1 bedroom apartment





				<b>}</b>	
Room	Metric	Imperial	D Dishwasher		
Living/Kithchen/Dining	5.85m x 7.47m	19' 2" x 24' 6"	F Fridge/Freezer		
Bedroom	2.75m x 4.47m	9' 0" x 14' 8"	W Washer/Dryer	4-11-12	
GIA	51 sq m	549 sq ft	HIU Heating Interface Unit	1-11-	

Plot	Floo
A-11-04	11
A-12-04	12
A-13-04	13
A-14-04	14
A-15-04	15
A-16-04	16

### 1 bedroom apartment



$\overline{\wedge}$
N



GIA

Metric 3.67m x 8.36m 12' 0" x 27' 5" 2.78m x 5.28m 53 sq m

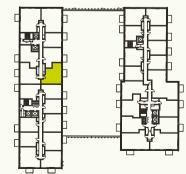
Imperial 9' 1" x 17' 3"

570 sq ft

D Dishwasher

F Fridge/Freezer W Washer/Dryer

Heating Interface Unit



All floor plans in this brochure are for general guidance only. All room dimensions are subject to a plus/minus 5% tolerance. Measures are from plans and "as built" represent the largest cross section of each room and may vary Size of balconies vary between apartments of the same type. Any dimensions shown are not intended to be used for carpet sizes, appliances, spaces or items of furniture. These particulars do not constitute any part of an offer or contract with regard to the specifications.

#### **CORE A**

Plot	Floor
A-11-05	11
A-12-05	12
A-13-05	13
A-14-05	14
A-15-05	15
A-16-05	16

### 1 bedroom apartment





## Room

Living/Kitchen/Dining Bedroom GIA

Metric 3.57m x 8.63m 11' 9" x 27' 5" 2.78m x 5.26m 9' 1" x 17' 3"

53 sq m 570 sq ft

Imperial

D Dishwasher F Fridge/Freezer

W Washer/Dryer

HIU Heating Interface Unit

**Plot Floor** A-10-07 10 11 A-11-07 11 A-11-01\* 12 A-12-07 12 A-12-01\* A-13-07 13 A-13-01\* 13 A-14-07 14 A-14-01\* 14 15 A-15-07 15 A-15-01\* A-16-07 16 16

A-16-01\*

### 2 bedroom apartment



#### Room Living/Kitchen/Dining Bedroom 1

Bedroom 2

GIA

Metric Imperial 3.09m x 6.72m 10' 2" x 22' 1" 2..85m x 5.25m 9' 4" x 17' 2" 2.38m x 3.95m 7' 10" x 13' 0"

76 sq m

818 sq ft

D Dishwasher F Fridge/Freezer

W Washer/Dryer Heating Interface Unit

#### **CORE A**

**Plot** Floor A-10-05 10

1 bedroom apartment



Room

Living/Kitchen/Dining Bedroom GIA

52 sq m

Metric

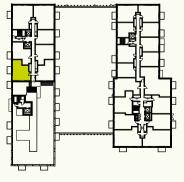
Imperial 4.34m x 5.55m 14' 3" x 18' 3" 2.77m x 5.89m 9' 1" x 19' 4"

560 sq ft

D Dishwasher F Fridge/Freezer

W Washer/Dryer

HIU Heating Interface Unit



All floor plans in this brochure are for general guidance only. All room dimensions are subject to a plus/minus 5% tolerance. Measures are from plans and "as built" represent the largest cross section of each room and may vary Size of balconies vary between apartments of the same type. Any dimensions shown are not intended to be used for carpet sizes, appliances, spaces or items of furniture. These particulars do not constitute any part of an offer or contract with regard to the specifications.

**Plot Floor** A-10-04 10





#### Room Living/Kitchen/Dining Bedroom

GIA

Metric Imperial 4.34m x 5.55m 14' 3" x 18' 3" 2.77m x 5.89m 9' 1" x 19' 4"

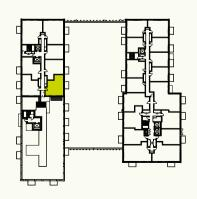
51 sq m

549 sq ft

D Dishwasher F Fridge/Freezer

W Washer/Dryer

Heating Interface Unit



All floor plans in this brochure are for general guidance only. All room dimensions are subject to a plus/minus 5% tolerance. Measures are from plans and "as built" represent the largest cross section of each room and may vary Size of balconies vary between apartments of the same type. Any dimensions shown are not intended to be used for carpet sizes, appliances, spaces or items of furniture. These particulars do not constitute any part of an offer or contract with regard to the specifications.

#### **CORE A**

Plot A-08-06	Floo 8
A-09-06	9
A-10-06	10
A-11-06	11
A-12-06	12
A-13-06	13
A-14-06	14
A-15-06	15
A-16-06	16



Room

Living/Kitchen/Dining Bedroom GIA

Metric 3.29m x 7.47m 10' 10" x 24' 6"

50 sq m

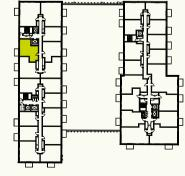
3.41m x 4.31m 11' 2" x 14' 2" 538 sq ft

Imperial

D Dishwasher F Fridge/Freezer

W Washer/Dryer

HIU Heating Interface Unit



A-09-04

Plot **Floor** A-08-04





Room	
ivina/l	

Living/Kitchen/Dining Bedroom GIA

Metric

55 sq m

Imperial 4.34m x 5.70m 14' 3" x 18' 9" 2.81m x 5.93m 9' 3" x 19' 5" 592 sq ft

D Dishwasher F Fridge/Freezer

W Washer/Dryer

HIU Heating Interface Unit

All floor plans in this brochure are for general guidance only. All room dimensions are subject to a plus/minus 5% tolerance. Measures are from plans and "as built" represent the largest cross section of each room and may vary Size of balconies vary between apartments of the same type. Any dimensions shown are not intended to be used for carpet sizes, appliances, spaces or items of furniture. These particulars do not constitute any part of an offer or contract with regard to the specifications.

#### **CORE A**

**Plot** Floor A-08-07 8 A-08-01\* 8 A-09-07 9 A-09-01\* 9

Room

Bedroom 1

Bedroom 2

Bedroom 3

GIA



**Plot Floor** A-10-01 10

Room

GIA

Bedroom 1

Bedroom 2



All floor plans in this brochure are for general guidance only. All room dimensions are subject to a plus/minus 5% tolerance. Measures are from plans and "as built" represent the largest cross section of each room and may vary Size of balconies vary between apartments of the same type. Any dimensions shown are not intended to be used for carpet sizes, appliances, spaces or items of furniture. These particulars do not constitute any part of an offer or contract with regard to the specifications.

#### **CORE A**

**Plot** Floor A-08-05 A-09-05 9

### 1 bedroom apartment



Room

Living/Kitchen/Dining Bedroom 1 GIA

4.34m x 5.70m 14' 3" x 18' 9" 2.81m x 5.93m 9' 3" x 19' 5" 55sq m

Metric

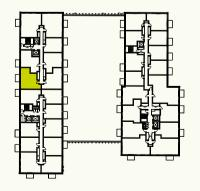
592 sq ft

Imperial

D Dishwasher F Fridge/Freezer

W Washer/Dryer

HIU Heating Interface Unit





SO Resi is the Shared Ownership brand of for Pinnacle Spaces in association with

#### Shared Ownership made simple

Interested in living at Wembley Way?



