# Development Layout

Salhouse Road, Rackheath, Norwich, Norfolk NR13 6PG



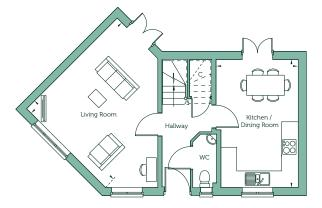
Development layout is not shown to scale and is given as a guide only. Orbit Homes has a policy of continuous improvement and reserves the right to make changes at any time. Please ask the Sales Consultant for current information when reserving your new home. Information correct at time of going to print October 2024 OH/OHAPP/SP/1024.



Salhouse Road, Rackheath, Norwich, Norfolk NR13 6PG



### Redcar - Three Bedroom House



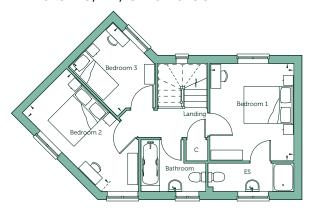
#### **Ground Floor**

Living Room 15'7"max x 13'7"max 4.75m x 4.13m Kitchen / 15'7" x 10'0"max 4.75m x 3.06m **Dining Room** 

#### Key

C Cupboard ES En Suite

Plots 26, 27, 32 and 33



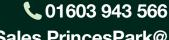
### First Floor

Bedroom 1	11'10" x 10'2"		3.61m x 3.10m
Bedroom 2	7'7"x 13'7"max		2.30m x 4.13m
Bedroom 3	7'8" x 8'6"		2.33m x 2.58m
Gross Internal Area		969 sq ft	90 sq m

#### Handed Plots 26 and 32

Floorplans are not drawn to scale. Measurements are taken from areas marked . They are maximum approximate dimensions and given as a guide only. These should not be used as a basis for purchasing flooring or furniture. Orbit Homes reserves the right to alter plans, specification, position of doors and windows and change tenure subject to demand without prior notice. External elevations vary from plot to plot. Please ask your Sales Consultant for current information when reserving your new home. Computer generated image. Information correct at time of going to print October 2024 OH/OHAPP/FP/1024.







orbithomes.org.uk

Salhouse Road, Rackheath, Norwich, Norfolk NR13 6PG



# Leicester - Four Bedroom House

Plots 11, 12, 13 and 14



#### Ground Floor

Living Room 10'2" x 16'8" 3.11m x 5.07m Kitchen / 15'3" x 9'7" 4.66m x 2.92m Dining Room

#### First Floor

 Bedroom 2
 13'5" x 9'7"
 4.09m x 2.93m

 Bedroom 3
 12'1" x 9'7"
 3.68m x 2.93m

 Bedroom 4
 10'2" x 6'8"
 3.11m x 2.04m

#### Second Floor

Bedroom 1 21'9" x 13'3" 6.64m x 4.04m

Gross Internal Area 1187 sq ft 110 sq m

Handed Plots 12 and 14


#### Key

C Cupboard ES En Suite

Floorplans are not drawn to scale. Measurements are taken from areas marked . They are maximum approximate dimensions and given as a guide only. These should not be used as a basis for purchasing flooring or furniture. Orbit Homes reserves the right to alter plans, specification, position of doors and windows and change tenure subject to demand without prior notice. External elevations vary from plot to plot. Please ask your Sales Consultant for current information when reserving your new home. Computer generated image. Information correct at time of going to print October 2024 OH/OHAPP/FP/1024.



Salhouse Road, Rackheath, Norwich, Norfolk NR13 6PG



### Kitchen

- Fully-fitted kitchen with a range of soft close wall and base units
- Laminate worktops with matching upstands
- Stainless steel sink with mixer tap
- Stainless steel electric oven, gas hob and stainless steel cooker hood
- · Space for fridge/freezer
- Plumbing for washing machine

## Bathroom, cloakroom and en suite

- Contemporary white sanitaryware with chrome-finished fittings
- Thermostatically controlled shower to en suite
- Extractor fan to bathroom and en suite
- Splashbacks to basin in WC
- Half height tiling to sanitaryware walls

## Plumbing

- · Gas-fired combination boiler
- Radiators in all main rooms
- Thermostatically controlled radiators to main rooms

#### Electrical

- Media plate TV and telecommunications point to living room
- TV point to bedroom one
- Downlighters to kitchen, WC, bathroom and ensuite
- Pendant or batten lights with low-energy bulbs to remainder of rooms
- Mains-wired smoke detector and alarm
- Double electrical sockets to all main rooms
- External light to front of property
- Doorbell

#### Windows and doors

- PVCu double-glazed E-glass lockable windows (excluding escape windows)
- GRP-skinned external doors with three-point locking
- French doors to garden with three-point locking

#### Internal

• Walls and ceilings in matt white emulsion

Specification

- Woodwork in white
- White internal doors
- Staircase handrails in white
- Amtico flooring to kitchen, utility, bathroom, en suite, cloakroom, hall and living room
- Carpets to stairs, landing and all bedrooms

#### General

- All homes rated EPC B
- Two parking spaces to three bedroom homes
- Single garage and two parking spaces to four bedroom homes
- 1.8m fence to rear gardens with gate
- Landscaping to front garden
- Turf to rear garden
- · Patio to rear garden
- External tap
- 10-year NHBC Buildmark Choice warranty



Orbit Homes reserves the right to alter specification without prior notice. Please ask your Sales Consultant for current information when reserving your new home. Images shown are from similar show homes. Information correct at time of going to print October 2024 OH/OHAPP/SS/1024.

