# WEST HAM VILLAGE E16

### **Cherry Point**

Studio, 1 & 2-bedroom apartments available through Shared Ownership






Quick Links	



# THE EAST END has a new manor

Welcome to West Ham Village. A remarkable collection of Shared Ownership apartments situated in Zone 2.

Just moments from West Ham station in Berkeley's TwelveTrees Park, discover this exciting new neighbourhood. With 12 acres of parkland, shops and restaurants, this well-connected area of east London blends urban life with tranquillity. Isn't it time you came home to your peaceful oasis in the city?



# EAST LONDON'S best kept secret

With its rich heritage, diverse creative scene and proximity to stunning green and blue spaces, West Ham combines urban convenience with a welcoming atmosphere. Discover the hidden gems and thriving energy that make West Ham an exceptional place to live, work and play.






2 River Lea

ROOTS & REVIVAL

3 Industrious Communities

On a map of London you'll find West Ham Village right in the middle of the 'golden triangle', perfectly situated between its top shopping, trading and travel landmarks: Stratford, Canary Wharf and City Airport.

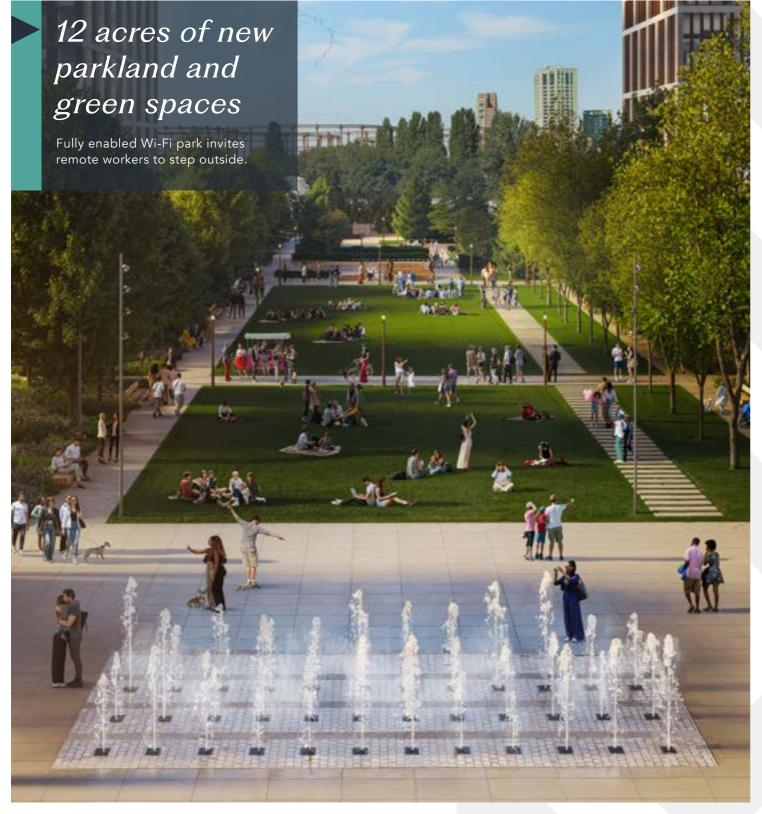
Newham is experiencing a surge of investment in creative, residential, commercial and leisure spaces. For both newcomers and long-time residents, West Ham is set to become one of east London's most dynamic locations. With excellent transport links, vibrant culture and picturesque waterside walks, there's so much to explore and enjoy.







# DESIGNED WITH wellbeing in mind



# A meticulously designed new neighbourhood destination arriving over 4 phases, for the community to enjoy.

New school

The new 1,000 pupil Science School will be a facility of inspiration for everyone, promising to host after-hours events and classes for both adults and children.

Computer generated image is indicative only



"The vision was to create a well-connected city quarter with nature at its core — parkland living, with London at your doorstep."

Andrew Taylor & Pankaj Patel, Founding Directors, Patel Taylor Architects

The Cordova Building serves as a focal point for the neighbourhood. The perfect setting for al fresco evenings, it is alive with restaurants and cafés spilling out into the linear park. Central Square is a space where you will find seasonal markets, coffee stalls and street food vendors.

The transformation of this part of the city into 12 acres of green open space, gardens and ecological habitats is one of the most exciting aspects of the development.

1 TwelveTrees Park

2 The Cordova Building

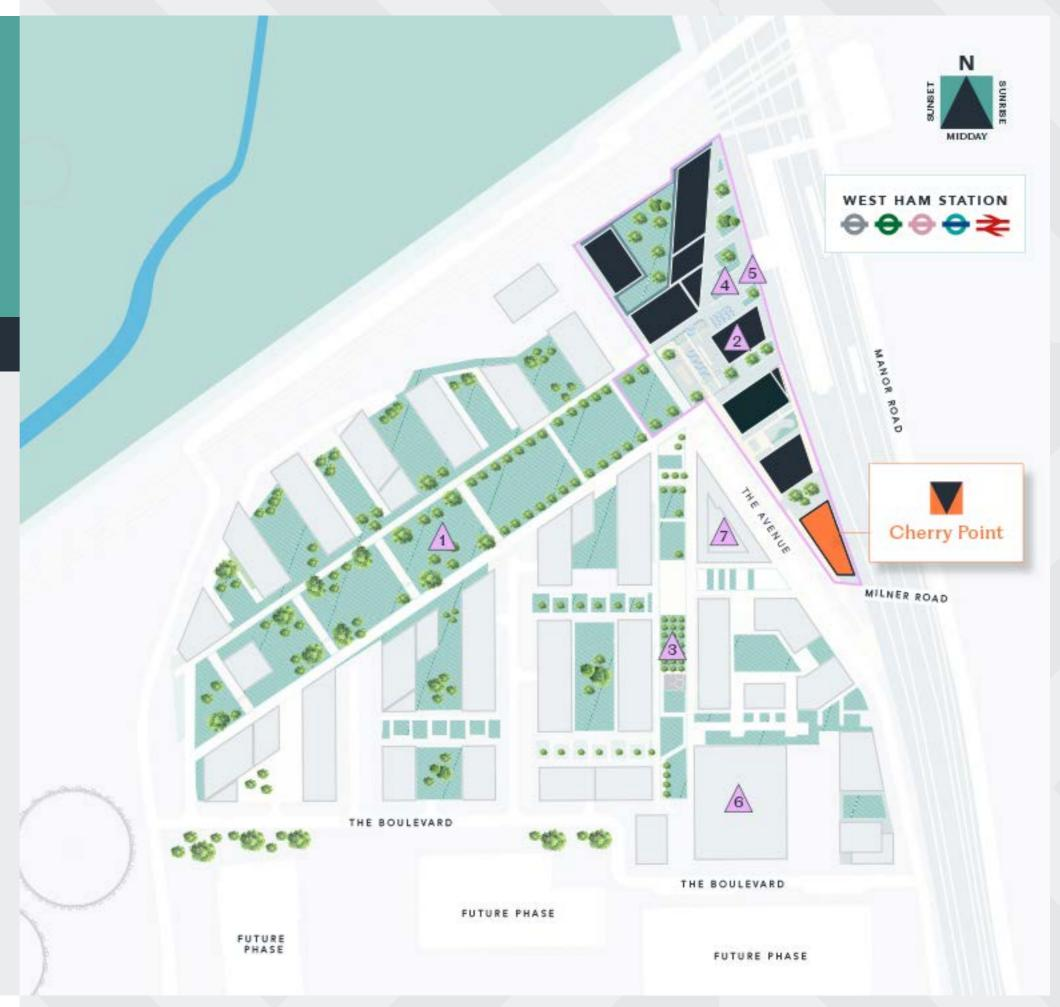
3 Science Garden

4 Public square leading to West Ham Station


5 New station entrance


6 East London Science School

7 Office Hub



## EAT & DRINK like a local





#### 1 Star Lane Pizza Bar

12 Cody Road, E16 4SR Walking: 9mins Cycling: 2mins

#### 2 Studio Baristas

8 Cody Road, E16 4SR Walking: 10mins Cycling: 2mins

#### 3 yapix

15 Minnie Baldock Street, E16 1YE Walking: 22mins Cycling: 7mins

Walking, cycling and travel times sourced from maps.google.co.uk and tfl.gov.uk.

#### FOOD GLORIOUS FOOD

West Ham Village is evolving with new cafés, restaurants and bars, but even now, it offers a variety of local dining options.

Start your day at Studio Baristas, a charming walk-up coffee spot known for its fast, friendly service and tasty snacks. For weekends, yapix is perfect for lazy brunches, live music and wine tastings, offering fine coffee, sustainably sourced wine and cocktails.

Zzetta in Rathbone Market is a must for midweek dinners or special occasions, featuring Italian cuisine and excellent service. Starlane Pizza Bar is more than just a pizza place—it's also a music venue with a creative atmosphere, surrounded by recording studios.







# ART IS PART OF our identity




1 Rosetta Arts

1 Hamilton Road, E15 3AE Walking: 16mins Cycling: 5mins

2 Cody Dock

11c South Crec. Cody Road, E16 4TL Walking: 14mins Cycling: 3mins

Walking, cycling and travel times sourced from maps.google.co.uk and tfl.gov.uk.



### CREATIVE TO ITS CORE

West Ham has a rich history of experimental venues and projects that have helped to create a vibrant, inclusive culture.

Combining creativity and ecology along the Lower Lea River, Cody Dock takes (re)creation to the next level. The spirit of this inspiring creative industries quarter is underpinned by conservation and permaculture activities that anyone can get involved in. Delight in summer art exhibitions, food festivals and workshops. Meet friends at the café and bar for a riverside rendezvous.

Rosetta Arts, a charity providing inspiration to the local community for 30 years, is a welcoming creative facility where you can brush up on your rusty art school techniques, explore a new hobby, or catch an exhibition of emerging east London artists at The Humble Gallery.



#### VIBES ALL ROUND

Studios, production and performance spaces are part of E16's culture. Whatever you are into, ask around and you're sure to find your day or night-time tribe and vibe, be that an intimate evening gig, or an all-day DJ set.

Easy-going Arch1 is an authentic, cosy events venue showcasing live music, comedy nights, open mic and an indie film club.

Even the local night clubs do dance with extra artistry. Originally a scrap metal yard, LDN East is a creatively converted venue formed of shipping containers where you can party beneath the stars.

FOLD is a new institution for the arts, home to music and creative studios and a 600 capacity performance space with adventurous programming.



#### 1 Arch1

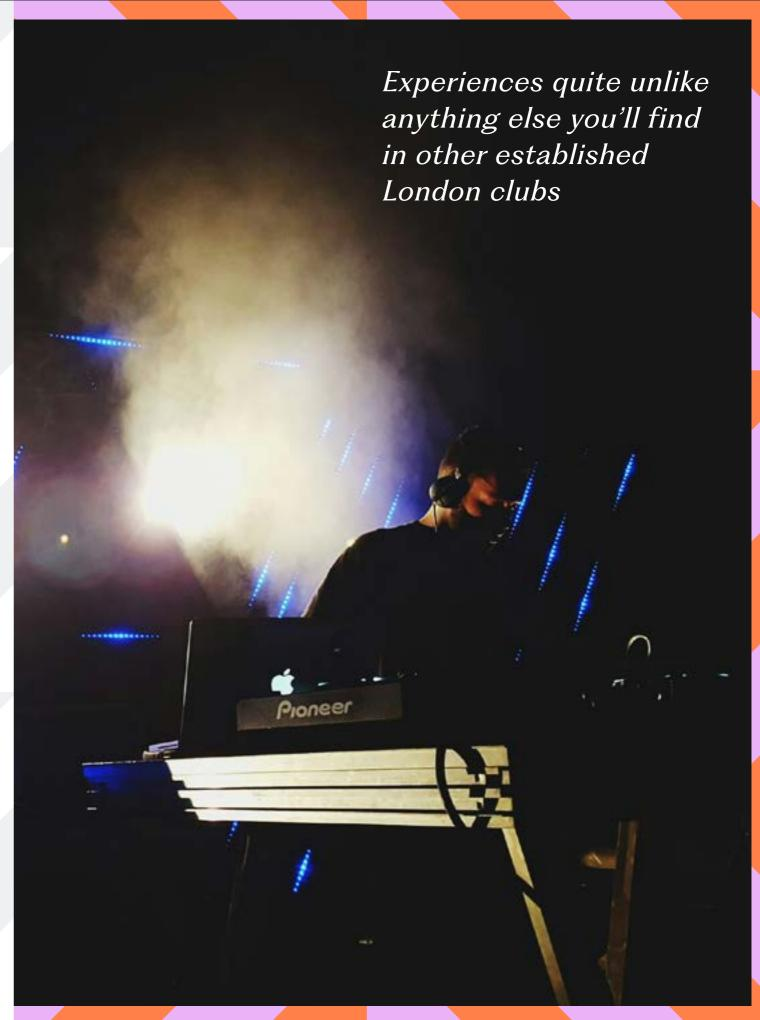
Cranberry Lane, E16 4BJ Walking: 11mins Cycling: 4mins

#### 2 LDN East

30 Bidder Street, E16 4SH Walking: 14mins Cycling: 3mins

Walking, cycling and travel times sourced from maps.google.co.uk and tfl.qov.uk.





# WHERE NATURE & community blooms



#### **BRINGING** PEOPLE TOGETHER

Nearby gyms, parks and a climbing wall mean no excuses not to keep active. East London Rugby Football Club based at West Ham's Memorial Recreation Ground welcomes players regardless of background and equally encourages supporters at their home games!

Switch-off after work with a stroll down to the Rolling Bridge at Cody Dock and along Bow Creek. You may even spot a seal if you head toward nearby City Island! The Greenway, a 7km cycle pathway provides elevated views of Stratford's Olympic skyline, enticing you towards the London Aquatics Centre and beyond.

Relax and unwind at New Docklands Steam Baths, one of the last remaining bath houses in London and the UK.

Enjoy a classic sauna, Hammam style steam rooms and indoor plunge pool. A spa loved by locals for its simplicity and strong feeling of community.







East London RFC 71 Holland Road, E15 3BP Walking: 9mins Cycling: 3mins

#### New Docklands Steam Baths

30a Stephenson St, London E16 4SA. Walking: 13mins Cycling: 4mins

Walking, cycling and travel times sourced from maps.google.co.uk and tfl.gov.uk.



Perfectly positioned between 'the golden triangle' of Canary Wharf, Stratford and City Airport

West Ham's ultra-convenient location has excellent connectivity to every corner of London and beyond. With access to cycle paths, buses, tube and train, you can get around quickly, easily and sustainably.

#### **ARTS & CULTURE**



- 2 Theatre Royal, Stratford East
- 3 ABBA Arena
- 4 Rosetta Arts
- 5 FOLD
- 6 LDN East
- 7 English National Ballet
- 8 O2 Arena
- 9 ExCel

#### **FOOD & DRINK**

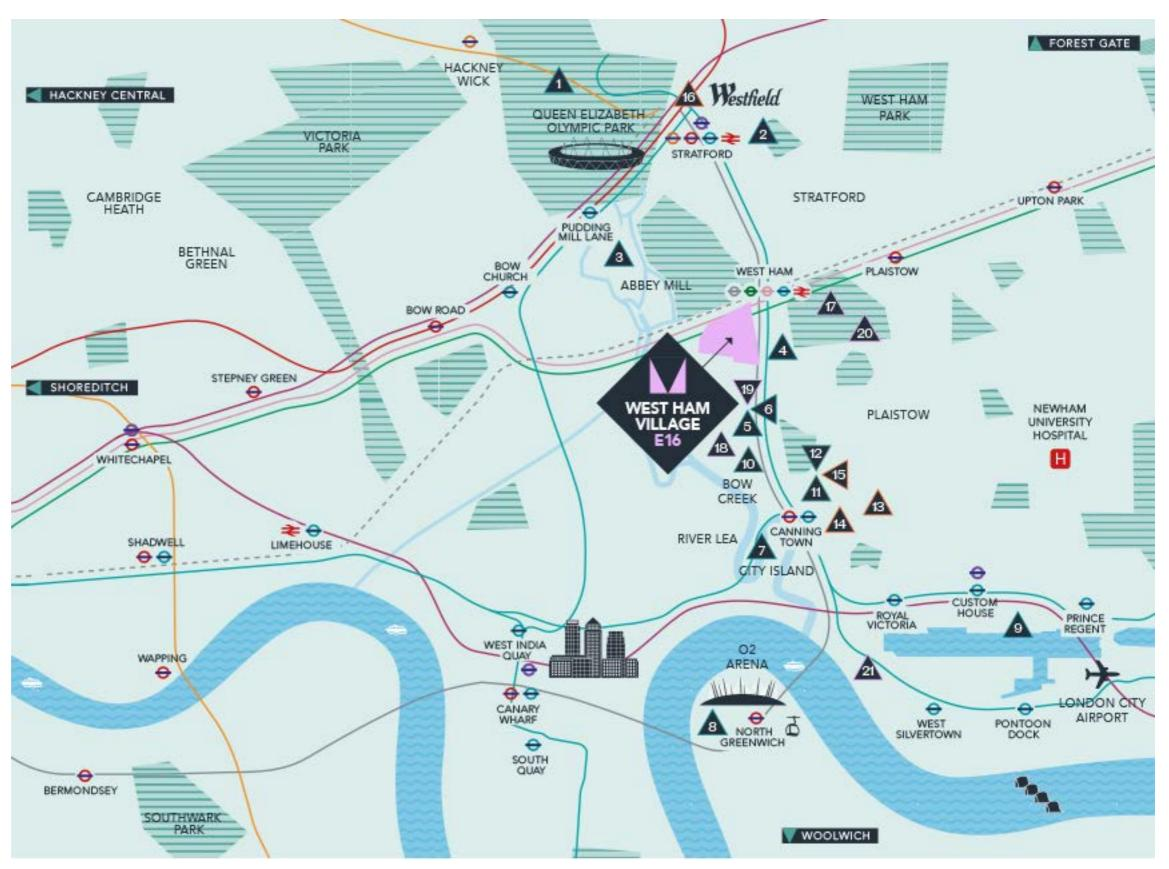
- 10 Starlane Pizza Bar and Studios
- 11 yapix
- 12 Zzetta

#### **RETAIL**

- 13 Hermit Road Shops
- 14 Morrisons, Canning Town
- 15 Tian Tian
- > 16 Westfield Stratford

#### **LEISURE**

- 17 East London RFC
- 18 Cody Dock
- 19 New Docklands Steam Baths
- **20** Memorial Park
- 21 Royal Docks



## **PLACES TO GO** people to see

#### Unparalleled connectivity, with 5 train lines for all major zone 1 destinations in under 30 minutes

Getting around couldn't be easier, with a whopping five key lines serving West Ham station: Jubilee, District, Hammersmith & City, Docklands Light Railway (DLR) and C2C rail.








## **WELCOME TO** *your new home*




## **Cherry Point**

#### Life can be sweet at Cherry Point.

Welcome to your new sanctuary on a picturesque, landscaped avenue. Enjoy the convenience of a Sainsbury's Local and a coffee shop right on the ground floor, perfect for daily essentials and your morning coffee fix. Many apartments offer stunning views over The City, blending urban sophistication with serene surroundings. Experience a lifestyle that offers both comfort and convenience in one exceptional location.





The Shared Ownership studio, 1 and 2-bedroom apartments are located on floors two to fourteen of this impressive building. The apartments, along with the gardens and park, reflect a commitment to social and environmental responsibility, helping you save on bills while benefiting the planet.


Each spacious apartment is designed for comfort and convenience, featuring practical details like full-height glass splashbacks, ample storage and built-in wardrobes. With elegant flooring, Juliet balconies and integrated appliances for your gorgeous modern kitchen, all that's left for you to do is move in.

#### 1 bedroom apartment



2 bedroom apartment





#### **EAST END GRIT**

#### meet high-end spec

#### **KITCHEN**

Light Grey Matt Euro Cucina handleless kitchen

Dark Grey 22mm laminate worktops

Full height white glass splashback

Stainless steel sink

Stainless steel single level kitchen tap

Bosch integrated single oven

Bosch cooker hood

Bosch touch control Ceramic electric hob

Bosch fully integrated dishwasher

Zanussi integrated fridge/freezer

Washer Dryer (within utility cupboard)

#### **BATHROOM**

Hansgrohe chrome combined bath/shower mixer taps

Hansgrohe chrome wall mounted shower

Floor and wall mounted WC

Semi-recessed hand basin with Hansgrohe chrome mixer tap

Chrome electric heated towel rail with thermastatic element

#### **BEDROOM**

Built-in wardrobe to main bedroom

Grey carpet to bedrooms

#### **INTERIOR FINISHES**

Light Brown oak laminate flooring to hallways and kitchen/living/dining areas

Light Grey roller blinds to all windows

White paint finish to wall, ceilings and woodwork Mid-Grey

Mid-Grey wall and flooring tiling

#### **ELECTRICAL**

Recessed low energy LED downlighters throughout unit\*

TV connection points to living room and bedrooms

Pre-wired for Sky Q\*\*

Hyperoptic internet connection

#### SECURITY AND PEACE OF MIND

Fire rated and secure front entrance doors

Access to apartments via audio visual door entry system

Mains operated smoke detectors

12-year Premier warranty cover


2-year defect warranty from practical completion date

225-year lease

#### **COMMUNAL**

Mid-Grey tiled entrance lobby

Wi-Fi to entrance lobby







**WEST HAM VILLAGE** 



#### Plot 205



Total Internal Ar	ea 51.40m²	554 ft²
Kitchen	2.9 x 1.9	9' 4" x 6' 2"
Living/Dining	2.7 x 4.3	8′ 11″ x 14′ 0″
Bedroom	4.1 x 2.7	13′ 4″ x 8′ 10″

-	PODIUM GARDEN	
		FLOOR 02

Total Terrace Area 18.5m <sup>2</sup>	198 ft²
---------------------------------------	---------

ST Storage
W Built-in wardrobe
U Utility
WD Washer Dryer

DW Dishwasher
FF Fridge Freezer
TU Tall Unit

rtment Location	Floor	
	2	



Plots 201, 301, 401, 501, 601, 701, 801, 901, 1001, 1101, 1201, 1301 and 1401

#### **WEST HAM VILLAGE**







Total Internal Ar	ea 58.40m²	629 ft <sup>2</sup>
Kitchen	3.7 x 1.9	12′ 1″ x 6′ 0″
Living/Dining	8.7 x 3.6	28′ 5″ x 11′ 8″
Bedroom	4.3 x 2.9	13′ 11″ x 9′ 6″

FF

TU

Dishwasher

Tall Unit

Fridge Freezer

PODIUM GARDEN	FLOOR 02 – 14

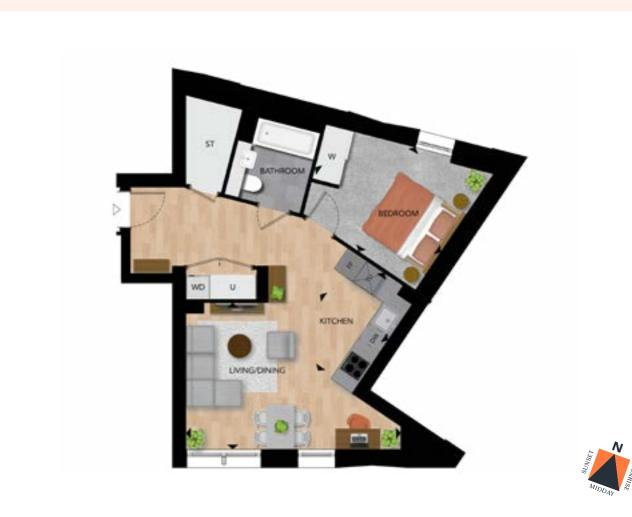
**Apartment Location** 

	Floor	Plot
	2	201
	2 3 4 5 6 7 8	301
	4	401
	5	501
	6	601
	7	701
	8	801
_	9	901
	10	1001
	11	1101
	12	1201
	13	1301
	14	1401

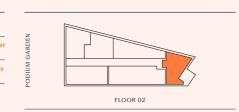


**WEST HAM VILLAGE** 

Plot 202



Total Internal Ar	ea 59.10m²	637 ft²
Kitchen	2.2 x 3.2	7′ 2″ × 10′ 5″
Living/Dining	5.8 x 4.0	19′ 0″ x 12′11″
Bedroom	4.1 x 3.2	13′ 5″ x 10′ 5 ″



**Apartment Location** 

Apartment layouts provide approximate measurements only. Dimensions, which are taken from the indicated points of measurement, are for guidance only and are not intended to be used

for carpet sizes, appliance space or items of furniture. Measurements are rounded down and we work towards 5% tolerance. Apartment areas are provided as gross internal areas and may vary. Bathroom and kitchen layouts are indicative only and are subject to change. Wardrobe size and position may vary. Ceiling height may vary within select apartments. All balcony/terrace dimensions and areas are approximate and may vary. The information contained within this document does not constitute part of any offer, contract or warranty. Whilst the plans have been prepared with all due care for the convenience of the intending purchaser, the information contained herein is a preliminary guide only. Please speak to the sales team for more information.

Dishwasher Storage Built-in wardrobe FF Fridge Freezer Utility TU Tall Unit WD Washer Dryer

Storage

Utility

Built-in wardrobe

Washer Dryer

202



Plots 305, 405, 505, 605, 705, 805, 905, 1005, 1105, 1205, 1305 and 1405









Total Internal Are	ea 60.70m²	653 ft <sup>2</sup>
Kitchen	$3.7 \times 2.9$	12′ 0″ x 9′ 7″
Living/Dining	2.9 x 6.8	9′ 4″ × 22′ 4″
Bedroom	3.3 x 3.7	10' 8" × 12' 0"

FF

TU

Dishwasher

Tall Unit

Fridge Freezer

PODIUM GARDEN	
Podi	
	FLOOR 03 - 14

Apartment Location	Floor	Plot
	3	305
	4	405
PODIUM GARDEN	5	505
l dan	6	605
	7	705
	<u>8</u>	805
FLOOR 03 - 14	9	905
	10	1005
	11	1105
	12	1205
	40	4005

# 1405



Plots 203, 303, 403, 503, 603, 703, 803, 903, 1003, 1103, 1203, 1303 and 1403

#### **WEST HAM VILLAGE**







Total Internal Ar	ea 77.40m²	833 ft²
Kitchen	4.4 x 1.9	14′ 6″ x 6′ 2″
Living/Dining	6.3 x 3.6	20′ 8″ x 11′ 9″
Bedroom 1	2.8 x 4.5	9′ 1″ x 14′ 8″
Bedroom 2	3.7 x 3.3	12′ 1″ x 10′ 8″

ST	Storage	
W	Built-in wardro	
U	Utility	
WD	Washer Dryer	

Dishwasher FF Fridge Freezer TU Tall Unit

Apar	tment Location
PODIUM GARDEN	FLOOR 02 – 03

Floor	Plot
2	203
2 3 4 5 6 7 8 9	303
4	403
5	503
6	603
7	703
8	803
9	903
10	1003
11 12	1103
12	1203
13	1303
14	1403



Storage

Utility

Built-in wardrobe

Washer Dryer



**Plot 204** 







Total Internal Are	a 68.4m²	736 ft²
Kitchen/Dining	4.6 x 1.9	15′ 0″ x 6′ 1″
Living	3.3 x 3.6	10′ 9″ × 11′ 11″
Bedroom 1	3.9 x 3.3	12′ 10″ x 10′ 8″
Bedroom 2	2.9 x 3.0	9′ 4″ x 9′ 10″

DW

FF

TU

92 ft<sup>2</sup>

Dishwasher

Tall Unit

Fridge Freezer

**Total Terrace Area 8.5m<sup>2</sup>** 

Built-in wardrobe

Washer Dryer

Storage

Utility

PODIUM GARDEN	
	FLOOR 02

**Apartment Location** 

PODIUM GARDEN	
	FLOOR 02

Floor	Plot
2	204

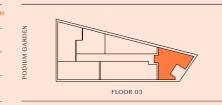
## TWO BEDROOM CHERRY POINT

**WEST HAM VILLAGE** 

**Plot 302** 



Total Internal Are	ea 72.00m²	775 ft²
Kitchen/Dining	2.2x 4.0	7′ 3″ × 12′ 11
Living	3.1 x 4.4	10 ′ 2" × 14′ 6"
Bedroom 1	4.0 x 4.0	13' 2" x 13' 0"
Bedroom 2	3.5 x 2.3	11′ 5″ x 7′ 7″



**Apartment Location** 

Apartment layouts provide approximate measurements only. Dimensions, which are taken from the indicated points of measurement, are for guidance only and are not intended to be used

for carpet sizes, appliance space or items of furniture. Measurements are rounded down and we work towards 5% tolerance. Apartment areas are provided as gross internal areas and may vary. Bathroom and kitchen layouts are indicative only and are subject to change. Wardrobe size and position may vary. Ceiling height may vary within select apartments. All balcony/terrace dimensions and areas are approximate and may vary. The information contained within this document does not constitute part of any offer, contract or warranty. Whilst the plans have been prepared with all due care for the convenience of the intending purchaser, the information contained herein is a preliminary guide only. Please speak to the sales team for more information.

ST	Storage	DW	Dishwasher
W	Built-in wardrobe	FF	Fridge Freezer
U	Utility	TU	Tall Unit
MAID	Market D		

Т	Storage	DW	Dishwasher
1	Built-in wardrobe	FF	Fridge Freezer
	Utility	TU	Tall Unit
/D	Machar Drivar		

WD



Plots 304, 404, 504, 604, 704, 804, 904, 1004, 1104, 1204, 1304 and 1404









Total Internal Area	a 68.40m²	736 ft²
Kitchen/Dining	4.6 x 1.9	15′ 0″ x 6′ 1″
Living	3.3 x 3.6	10′ 9″ x 11′11″
Bedroom 1	3.9 x 3.3	12′ 10″ x 10′ 8″
Bedroom 2	2.9 x 3.0	9′ 4″x 9′ 10″

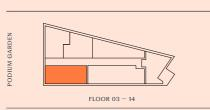
FF

TU

Storage
Built-in wardrobe
Utility
Washer Dryer

Dishwasher Fridge Freezer Tall Unit

#### **Apartment Location**



Floor	Plot
3	304
3 4 5 6 7 8	404
5	504
6	604
7	704
8	804
	904
10	1004
11	1104
12	1204
13	1304
14	1404



Plots 402, 502, 602, 702, 802, 902, 1002, 1102, 1202, 1302 and 1402



**WEST HAM VILLAGE** 



Total Internal Ar	ea 81.90m²	882 ft <sup>2</sup>
Kitchen	2.7 x 3.7	9′ 0″ × 12′ 2″
Living/Dining	5.9 x 3.5	19 ′ 5" × 11′ 5"
Bedroom 1	3.1 x 4.0	10′ 1″ x 13′ 0″
Bedroom 2	4.8 x 2.9	15′ 10″ x 9′ 4″

1′ 5″ 3′ 0″	ODIUM GARDEN	
9′ 4″		FLOOR 02 – 14

Apartment layouts provide approximate measurements only. Dimensions, which are taken from the indicated points of measurement, are for guidance only and are not intended to be used

for carpet sizes, appliance space or items of furniture. Measurements are rounded down and we work towards 5% tolerance. Apartment areas are provided as gross internal areas and may vary. Bathroom and kitchen layouts are indicative only and are subject to change. Wardrobe size and position may vary. Ceiling height may vary within select apartments. All balcony/terrace dimensions and areas are approximate and may vary. The information contained within this document does not constitute part of any offer, contract or warranty. Whilst the plans have been prepared with all due care for the convenience of the intending purchaser, the information contained herein is a preliminary guide only. Please speak to the sales team for more information.

**Apartment Location** 

	4
	5
	6
	7
	8
	9
FLOOR 02 — 14	10
	11
	12

Storage Built-in wardrobe Utility WD Washer Dryer

Dishwasher FF Fridge Freezer TU Tall Unit

## 10 simple s'eps

to getting your foot on the property ladder through Shared Ownership with Peabody New Homes

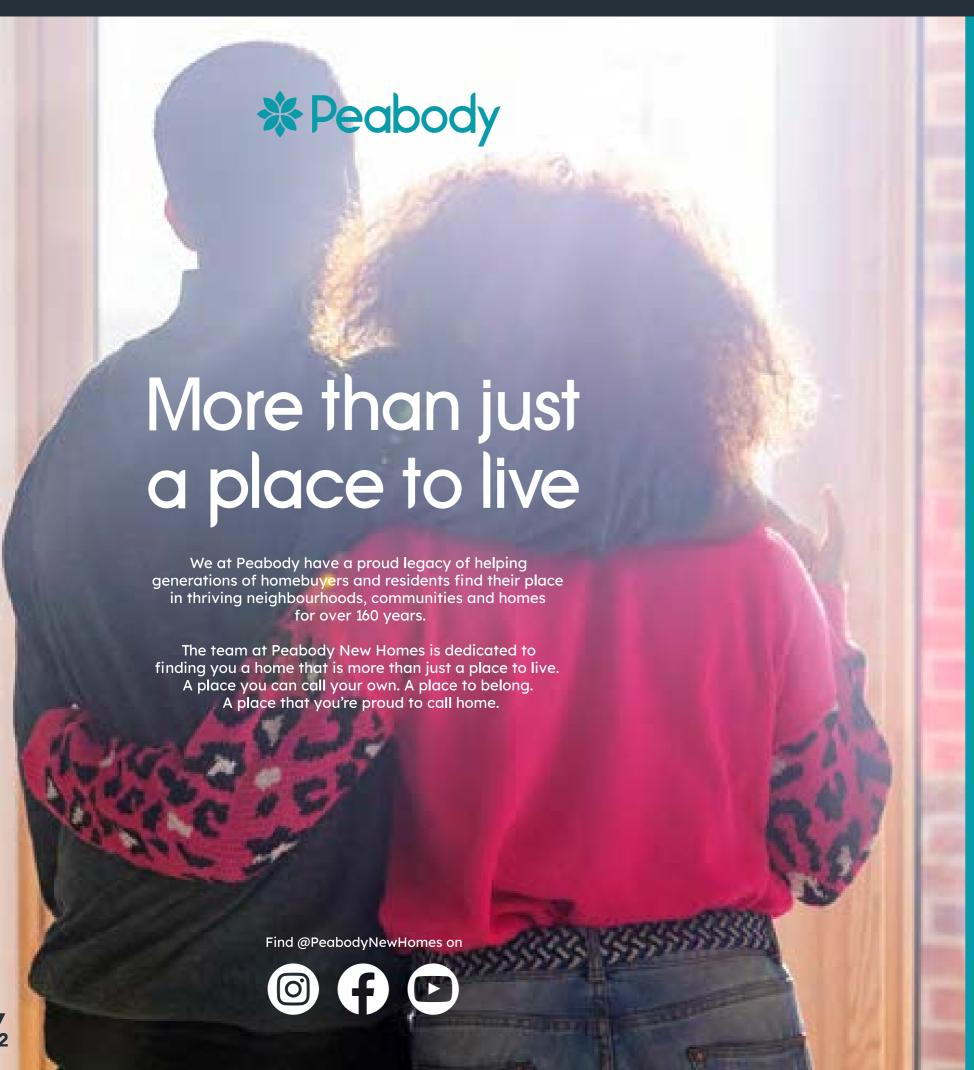




Move in and start enjoying your new home!









#### **BUILDING HISTORY**

Formed over 160 years ago by the American financier and philanthropist George Peabody, Peabody is one of the UK's oldest and largest housing associations responsible for more than 107,000 homes and around 220,000 residents across London and the Home Counties.



#### **CUSTOMER FOCUS**

Whether it's your first or forever home, we know that buying a new place can be a demanding time.

Our sales team is committed to guiding you through the process and helping you every step of the way. Rated "Excellent" on Trustpilot, we're proud to offer you a service that makes a difference.



#### **QUALITY, DESIGN & SUSTAINABILITY**

Peabody's reputation is one of the most respected in the housing industry renowned for quality, multi-awardwinning and innovative design. We work with industry experts and continually monitor quality throughout the building process to reduce our impact on climate change, lessen our carbon footprint and create properties people are proud to call home.

Our Greener Homes Programme is our commitment to the environment and will aim to minimise our impact on the planet and support thriving neighbourhoods.

Find out more >



#### **SOCIAL IMPACT**

Our social purpose is why we exist. We re-invest the surplus made from the sale of our homes to provide more homes and services to those who need it most. We deliver services that support customers and the wider communities that we work in, and invest in local projects through our Community Foundation.

Find out more >

## **BE A PART OF**West Ham Village

VISIT westhamvillage.co.uk

> 10 Avery Avenue Newham, E16 4BF

Every care has been taken in the preparation of this brochure. The details contained herein are for guidance only and should not be relied upon as exactly describing any of the particular material illustrated or written by any order under the Consumer Protection from Unfair Trading Regulations 2008. This information does not constitute a contract, part of a contract or warranty. Dimensions, which are taken from the indicated points of measurement, are for guidance only and are not intended to be used for carpet sizes, appliance space or items of furniture. We work towards 5% tolerance. Apartment areas are provided as gross internal areas and may vary. Bathroom and kitchen layouts are indicative only and are subject to change. Wardrobe size and position may vary. Ceiling height may vary within select apartments. All balcony/terrace dimensions and areas are approximate and may vary. The developer operates a programme of continuous product development. Features, internal and external, may vary from time to time and may differ from those shown in the brochure. West Ham Village is a marketing name and may not form part of the postal address for these properties. Digital illustrations and any computer generated images are indicative only. Details correct at time of going to print, November 2024.

