



# A Remarkable Development In An Area Of Outstanding Natural Beauty.

Ready to buy through Shared Ownership, Cleeve Gardens offers a stunning selection of 2, 3 and 4-bedroom homes.

Nestled on the edge of the Cotswolds and just outside of Cheltenham, Cleeve Gardens is ideal for both families and first-time buyers alike. Cleeve Gardens will offer the best of both worlds - a new standard of contemporary living, in and around the most desirable countryside vistas in the UK.

eve Gardens 5

Bishop's Cleeve is a charming village at the foot of Cleeve Hill, the highest point in the Cotswolds and a landmark destination in an area of outstanding natural beauty. Offering a safe and picturesque lifestyle, Bishop's Cleeve represents a place you can truly call home - whether you're a young couple starting a family or an existing family looking to escape to the countryside.

Home to just over 14,000 people, Bishop's Cleeve is one of the largest villages in the country due to the strength of its amenities and the quality of life it can offer. Local transport connections are excellent and the village is just 13 miles from Gloucester, with Cheltenham, Tewkesbury and Evesham all even closer.

Centered around a historic church, Bishop's
Cleeve features all of the amenities you could
ask for - from supermarkets and restaurants
to local pubs, independent retailers and
leisure facilities. The village has three schools;
Grangefield Primary School, Bishop's Cleeve
Primary Academy and Cleeve School.

**A** Cheltenham

14 MINUTES

**A** Tewkesbury

8 MINUTES

**A** Evesham

24 MINUTES

**△** Gloucester

26 MINUTES

**A** Oxford

75 MINUTES

# Life In Bishop's Cleeve And Cheltenham

With such close proximity to Cheltenham, Bishop's Cleeve has plenty to offer residents on top of what happens in and around the village.

The biggest draw for many residents is the exceptional countryside surrounding the village, offering walking routes designed for dog walkers or longer trails for those that enjoy hiking. With the highest point in the Cotswolds - Cleeve Hill - just 6 minutes away, there's plenty of opportunity to soak in the stunning views or enjoy a few rounds of golf at Cleeve Hill Golf Club.

Nearby attractions include Sudeley Castle, St. Peter's Church and Spoonley Wood Roman Villa, which all offer an insight into the area's deep heritage. For those that want a more lively atmosphere, Cheltenham offers all kinds of entertainment including an exceptional nightlife, a broad range of cultural attractions, fantastic shopping and facilities such as cinemas, theatres and escape rooms.



**AMENITIES NEAR CLEEVE GARDENS** 

Anytime Fitness

1 MINUTE

Main High Street

**3 MINUTES** 

**Local Supermarket** 

3 MINUTES

Primary School

5 MINUTES

Secondary School

6 MINUTES


Cheltenham Spa Station

8 MINUTES

■ University of Gloucester

10 MINUTES













# Annual Events

The Cheltenham Literature Festival is one of the biggest attractions, giving avid readers the chance to meet some of their favourite authors. Boasting previous attendees such as Louis Theroux, Hilary Clinton, Bernardine Evaristo, Marian Keyes and Stanley Tucci, this huge annual event offers a variety of entertainment for adults and kids alike.

If you're more into music, you've got plenty to choose from. The Big Feastival and Witcombe Festival are stand-outs, with the former blending both music and food to create an unmissable three days. Hosted by Blur bassist Alex James at his Cotswolds farm, The Big Feastival features top music acts such as Tom Grennan and Blossoms alongside cooking demonstrations, alfresco dining and some of the tastiest pop-ups in the country.

### August

The Big Feastival Witcombe Festival

### September

**Bredon Cider Festival** 

### October

The Cheltenham Literature Festival

# Take the Scenic Route

Nestled amidst renowned walking trails, Cleeve Gardens is perfectly positioned to offer a variety of scenic routes, from gentle strolls to more challenging hikes. This beautiful location allows you to immerse yourself in nature, providing a peaceful escape to explore and take in the fresh air.

WALKING ROUTE ONE

### Tewkesbury

APPROX TIME: 1 HOUR
WALK DISTANCE: 2.25 MILES

- PARKING AVAILABLE

- PUB/CAFE ON WALK
- FREE ROAM FOR DOGS

TEWKESBURY GL20 5PG

### Cleeve Hill

- WOODLAND WALK

WALKING ROUTE THREE


### Winchcombe

WALK DISTANCE: 5.25 MILES

- PARKING AVAILABLE
- HILL VIEWS
- PUB/CAFE ON WALK
- NEARBY WILDLIFE

CHELTENHAM GL54 5PZ

### Prestbury





# Gloucestershire Cycle Spine

The Gloucestershire Cycle Spine is a major cycling and walking route that aims to connect key locations across the county, offering a safer and more sustainable travel option.

The cycle spine connects Bishops Cleeve with nearby towns such as Cheltenham, improving access for cyclists and pedestrians and reducing carbon emissions.



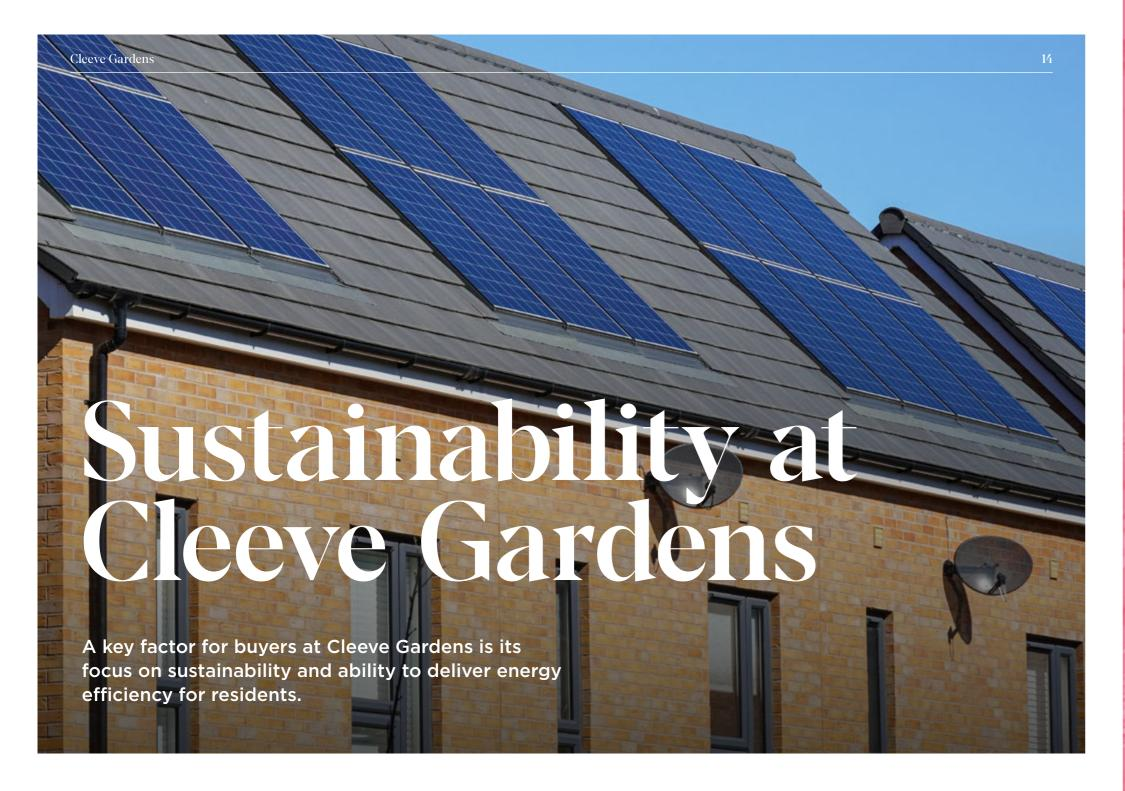
## Solar Panels

At a time when people are looking to reduce their cost of living, features such as EV Charging Points and Solar Panels can have a huge impact on resident finances.

At the time of writing around 5% of UK households have solar panels installed, typically providing a saving of between £440 and £1,005 on average. The majority of these are in the South West and the East of England - meaning it's no surprise that Cleeve Gardens is continuing the trend.

Aside from providing day-to-day savings, it's important to note that solar panels also increase the value of a home. Data suggests that having solar panels installed can add between 0.9% and 2% to the property price - between £1,890 and £2,700.

This is why Cleeve Gardens is such an exciting scheme. It represents a high-quality development, in a desirable area, that is pushing progressive build practices and sustainability. Take these stats, for example - if every home in the UK had solar panels, we'd be able to generate 3.6 times more solar electricity than we do now, saving UK households around £32.6 billion per year whilst cutting the annual carbon footprint by 28 million tonnes of CO2.




# Electric Vehicle Charging Points

EV Charging Points are another feature included within Cleeve Gardens

a useful and potentially cost-effective addition that is growing in popularity. Between 2020 and 2024, the number of electric cars in the UK increased from 439,000 to £1,985,000, highlighting how potentially valuable a charging point could be.

On a practical level, according to the National Association of Property Buyers (NAPB), an EV charger may add between £3,000 and £5,000 to the value of your home.

That's not to mention how an EV charger can help your property stand out in a crowded market if you're looking to sell, making it much more desirable with buyers that have a plug-in vehicle and are looking for these types of amenities already built in.



# EPC B Rating

All of this means Cleeve Gardens has an exceptionally good EPC rating. It's estimated that the development will have a B rating overall - meaning it's much more cost efficient for you.

EPC ratings directly impact your monthly bills, your mortgage rate, the value of your home and the lifespan of the property itself. EPC ratings range from band 'A' to 'G', with 'A' being the most efficient.

According to Government data, a household in band 'D' may expect to pay £1,364 a year in fuel, while band 'G' may pay around £2,604. This highlights the level of saving a highly efficient band 'B' property such as Cleeve Gardens could save you.

### Welcome To Cleeve Gardens

Cleeve Gardens sets a new living standard in a rapidly expanding local market, offering 86 homes in the former Nortenham Allotments with excellent connectivity around Gloucestershire.

This unique development blends contemporary motifs with modern fixtures, supporting the existing community around Bishop's Cleeve and addressing high demand.

With a focus on sustainability and accessibility, Cleeve Gardens is ideal for families seeking affordable home ownership in a beautiful rural setting.





Cleeve Gardens 21

### **GET TO KNOW**

### Cleeve Gardens

Cleeve Gardens is an exclusive collection of 2, 3 and 4-bedroom homes offering new opportunities for first time buyers, downsizers and growing families.

0	THE POPPY 2 Bedroom Home	PLOTS 110, 8, 34, 35, 37, 38, 96, 104
0	THE JASMINE 2 Bedroom Home	PLOTS 105
0	THE LAVENDER 2 Bedroom Home	<b>PLOTS</b> 27, 28, 72, 73, 74, 99, 100, 101, 102, 103
0	THE TULIP 3 Bedroom Home	<b>PLOTS</b> 7, 15, 36, 45, 46, 51, 98
0	THE LILAC 3 Bedroom Home	PLOTS 33, 52, 53, 80, 83, 86
0	THE BLUEBELL 3 Bedroom Home	<b>PLOTS</b> 39, 42
0	THE FOXGLOVE 3 Bedroom Home	<b>PLOTS</b> 24, 25, 26, 66, 67, 68, 106

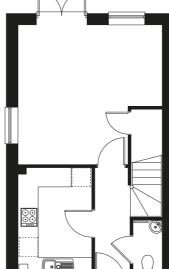
0	THE HYACINTH 3 Bedroom Home	PLOTS 18, 19, 55, 56, 107, 108, 111, 112
0	THE DAHLIA 3 Bedroom Home	<b>PLOTS</b> 16, 17, 40, 41, 43, 44, 47, 48, 49, 50, 81, 82, 84, 85, 97
0	THE IRIS 4 Bedroom Home	<b>PLOTS</b> 5, 58, 60, 61, 64, 76
0	THE PEONY 4 Bedroom Home	<b>PLOTS</b> 1, 59, 63, 77, 110
0	THE MARIGOLD 4 Bedroom Home	<b>PLOTS</b> 2, 3, 75, 78, 79
0	THE CARNATION 4 Bedroom Home	<b>PLOTS</b> 4, 54, 57, 62, 109
0	THE PRIMROSE 4 Bedroom Home	<b>PLOTS</b> 6, 113

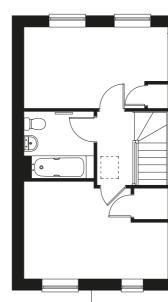
### The Poppy

Semi-Detached, End & Mid Terrace 765 sq ft / 71 sq m

Ground Floor







First Floor

Floorplans not to scale. For indicative purposes only

#### SPECIFICATION

### Kitchen

- Modern fitted kitchen
- Stainless steel integral oven, hob & extract hood
- Space for washing machine fridge/freezer
- Vinyl flooring to kitchen and WC
- Open plan living room/dining

### Bathroom

- Family bathroom with shower over bath
- Three piece white suite
- Complimentary wall tiling
- Vinyl flooring to bathroom

### Sustainability

- Solar roof panels to each property
- EV chargers

- Bishops Cleeve is a village in Gloucestershire, positioned near Cheltenham
- Excellent transport links to M5 and connections to Cheltenham
- 2 parking spaces per property
- 10 Year build warranty

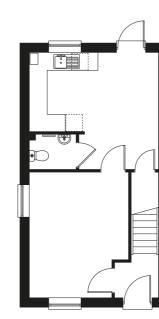
7.7 m²
11.8 m²
10.7 m²

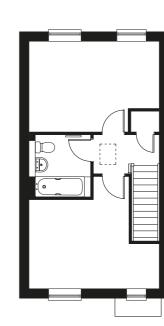
### The Jasmine

Mid Terrace 31 sq ft / 77 sq m

Ground Floor







Floorplans not to scale. For indicative purposes only

### SPECIFICATION

### Kitchen

- Modern fitted kitchen
- Stainless steel integral oven, hob & extract hood
- Space for washing machine fridge/freezer
- Vinyl flooring to kitchen and WC
- Open plan kitchen/dining

### Bathroom

- Family bathroom with shower over bath
- Three piece white suite
- Complimentary wall tiling
- Vinyl flooring to bathroom

### Sustainability

- Solar roof panels to each property
- EV chargers

### General

- Bishops Cleeve is a village in Gloucestershire, positioned near Cheltenham
- Excellent transport links to M5 and connections to Cheltenham
- 2 parking spaces per property
- 10 Year build warranty

LIVING ROOM	14.2 m
Kitchen/Dining	15.8 m
Bedroom 1	13 m
Bedroom 2	13.1 m

THE JASMINE

leeve Gardens

This image is from an imaginary viewpoint within an open space area. Its purpose is to give a feel for the development, not an accurate description of each property. The illustration shows a typical Platform Home Ownership home of this type, but there are, however, variances from site to site. External materials, finishes, landscaping, windows and the position of garages, (where provided) may vary throughout the development. Properties may also be built handed (mirror image). Please ask for further details.

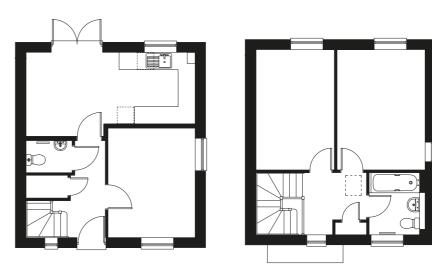
### The Lavender

Semi-Detached, End & Mid Terrace 839 sq ft / 78 sq m

Ground Floor

Cleeve Gardens

First Floor



Floorplans not to scale. For indicative purposes only

### SPECIFICATION

### Kitchen

- Modern fitted kitchen
- Stainless steel integral oven, hob & extract hood
- Space for washing machine fridge/freezer
- Vinyl flooring to kitchen and WC
- Open plan kitchen/dining

### Bathroom

- Family bathroom with shower over bath
- Three piece white suite
- Complimentary wall tiling
- Vinyl flooring to bathroom

### Sustainability

- Solar roof panels to each property
- EV chargers

### General

- Bishops Cleeve is a village in Gloucestershire, positioned near Cheltenham
- Excellent transport links to M5 and connections to Cheltenham
- 2 parking spaces per property
- 10 Year build warranty

11.7 m
15.7 m
13 m
11.6 m



# THE LAVEI

This image is from an imaginary viewpoint within an open space area. Its purpose is to give a feel for the development, not an accurate description of each property. The illustration shows a typical Platform Home Ownership home of this type, but however, variances from site to site. External materials, finishes, landscaping, windows and the position of garages, (where provided) may vary throughout the development. Properties may also be built handed (mirror image). Please ask for further

**3 BEDROOM** 

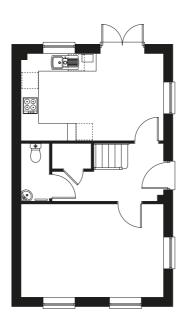
### The Tulip

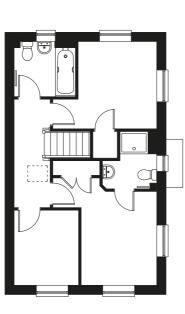
Semi-Detached & End Terrace 946 sa ft / 88 sa m

Ground Floor



First Floor





Floorplans not to scale. For indicative purposes only

#### SPECIFICATION

### Kitchen

- Modern fitted kitchen
- Stainless steel integral oven, hob & extract hood
- Space for washing machine fridge/freezer
- Vinyl flooring to kitchen and WC
- Open plan kitchen/dining

### Bathroom

- Family bathroom with shower over bath
- Three piece white suite
- Complimentary wall tiling
- Vinyl flooring to bathroom

### Sustainability

- Solar roof panels to each property
- EV chargers

- Bishops Cleeve is a village in Gloucestershire, positioned near Cheltenham
- Excellent transport links to M5 and connections to Cheltenham
- 2 parking spaces per property
- 10 Year build warranty

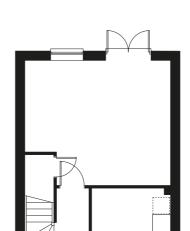
Living Room	16.6 m²
Kitchen/Dining	15.4 m²
Bedroom 1	10.2 m²
Bedroom 2	9.5 m²
Bedroom 3	6 m²



### The Lilac

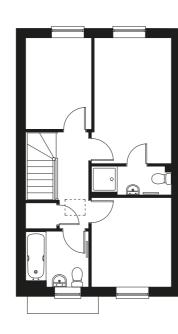
Semi-Detached & End Terrace 946 sq ft / 88 sq m

Ground Floor



This image is from an imaginary viewpoint within an open space area. Its purpose is to give a feel for the development, not an accurate description of each property. The illustration shows a typical Platform Home Ownership home of this type, but there are, however, variances from site to site. External materials, finishes, landscaping, windows and the position of garages, (where provided) may vary throughout the development. Properties may also be built handed (mirror image). Please ask for further details.

First Floor



Floorplans not to scale. For indicative purposes only

#### SPECIFICATION

### Kitchen

- Modern fitted kitchen
- Stainless steel integral oven, hob & extract hood
- Space for washing machine fridge/freezer
- Vinyl flooring to kitchen and WC
- Open plan kitchen/dining

### Bathroom

- Family bathroom with shower over bath
- Three piece white suite
- Complimentary wall tiling
- Vinyl flooring to bathroom

### Sustainability

- Solar roof panels to each property
- EV chargers

- Bishops Cleeve is a village in Gloucestershire, positioned near Cheltenham
- Excellent transport links to M5 and connections to Cheltenham
- 2 parking spaces per property
- 10 Year build warranty

Living Room	20.5 m
Kitchen/Dining	11.4 m
Bedroom 1	11.7 m
Bedroom 2	8.5 m
Bedroom 3	7.2 m

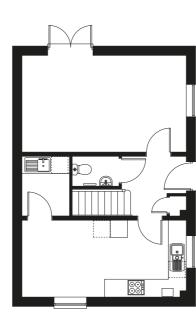
3 BEDROOM

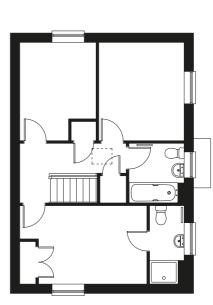
### The Bluebell

End Terrace 1,044 sq ft / 97 sq m

Ground Floor

First Floor





Floorplans not to scale. For indicative purposes only

#### SPECIFICATION

### Kitchen

- Modern fitted kitchen
- Stainless steel integral oven, hob & extract hood
- Space for washing machine fridge/freezer
- Vinyl flooring to kitchen and WC
- Open plan kitchen/dining

### Bathroom

- Family bathroom with shower over bath
- Three piece white suite
- Complimentary wall tiling
- Vinyl flooring to bathroom

### Sustainability

- Solar roof panels to each property
- EV chargers

- Bishops Cleeve is a village in Gloucestershire, positioned near Cheltenham
- Excellent transport links to M5 and connections to Cheltenham
- 2 parking spaces per property
- 10 Year build warranty

.8 m
12 m
10 m
.3 m



### The Foxglove

Semi-Detached, End & Mid Terrace 934 sq ft / 87 sq m

Ground Floor

First Floor

Floorplans not to scale. For indicative purposes only

### SPECIFICATION

### Kitchen

- Modern fitted kitchen
- Stainless steel integral oven, hob & extract hood
- Space for washing machine fridge/freezer
- Vinyl flooring to kitchen and WC
- Open plan living room/dining

### Bathroom

- Family bathroom with shower over bath
- Three piece white suite
- Complimentary wall tiling
- Vinyl flooring to bathroom

### Sustainability

- Solar roof panels to each property
- EV chargers

- Bishops Cleeve is a village in Gloucestershire, positioned near Cheltenham
- Excellent transport links to M5 and connections to Cheltenham
- 2 parking spaces per property
- 10 Year build warranty

21.8 m <sup>2</sup>
7.9 m²
11.8 m²
11.5 m²
6.3 m²

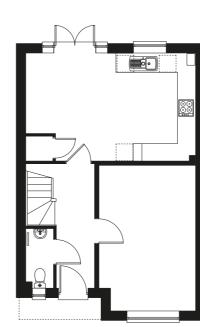


3 BEDROOM

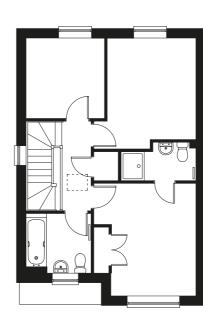
### The Hyacinth

Semi-Detached 1,072 sq ft / 100 sq m

Ground Floor



First Floor



Floorplans not to scale. For indicative purposes only

#### SPECIFICATION

### Kitchen

- Modern fitted kitchen
- Stainless steel integral oven, hob & extract hood
- Space for washing machine fridge/freezer
- Vinyl flooring to kitchen and WC
- Open plan kitchen/dining

### Bathroom

- Family bathroom with shower over bath
- Three piece white suite
- Complimentary wall tiling
- Vinyl flooring to bathroom

### Sustainability

- Solar roof panels to each property
- EV chargers

- Bishops Cleeve is a village in Gloucestershire, positioned near Cheltenham
- Excellent transport links to M5 and connections to Cheltenham
- 2 parking spaces per property
- 10 Year build warranty

LIVING ROOM	16.2 m
Kitchen/Dining	20.5 m
Bedroom 1	12 m
Bedroom 2	11.5 m <sup>2</sup>
Bedroom 3	7.4 m

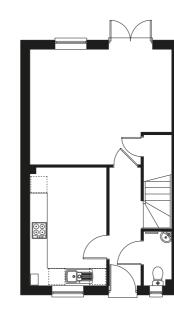


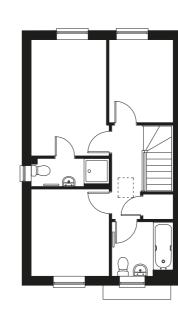
### The Dahlia

Mid / End Terrace 22 sq ft / 86 sq m

Ground Floor

First Floor





Floorplans not to scale. For indicative purposes only

### SPECIFICATION

### Kitchen

- Modern fitted kitchen
- Stainless steel integral oven, hob & extract hood
- Space for washing machine fridge/freezer
- Vinyl flooring to kitchen and WC
- Open plan kitchen/dining

### Bathroom

- Family bathroom with shower over bath
- Three piece white suite
- Complimentary wall tiling
- Vinyl flooring to bathroom

### Sustainability

- Solar roof panels to each property
- EV chargers

- Bishops Cleeve is a village in Gloucestershire, positioned near Cheltenham
- Excellent transport links to M5 and connections to Cheltenham
- 2 parking spaces per property
- 10 Year build warranty

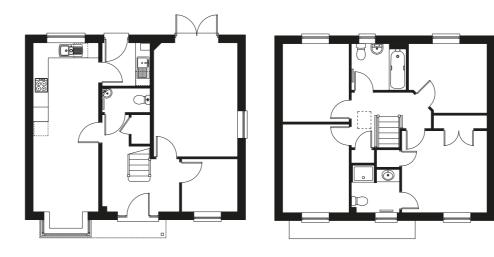
iving Room	19.5 M
Kitchen/Dining	11.4 m
Bedroom 1	11.1 m
Bedroom 2	8.5 m
Bedroom 3	6.7 m



### The Iris

Ground Floor

First Floor



Floorplans not to scale. For indicative purposes only

### SPECIFICATION

### Kitchen

- Modern fitted kitchen
- Stainless steel integral oven, hob & extract hood
- Space for washing machine fridge/freezerVinyl flooring to kitchen and WC
- Open plan kitchen/dining

### Bathroom

- Family bathroom with shower over bath
- Three piece white suite
- Complimentary wall tiling
- Vinyl flooring to bathroom

### Sustainability

- Solar roof panels to each property
- EV chargers

- Bishops Cleeve is a village in Gloucestershire, positioned near Cheltenham
- Excellent transport links to M5 and connections to Cheltenham
- 2 parking spaces per property 10 Year build warranty

Living Room	16.1 m
Kitchen/Dining	18.5 m
Study	4.9 m
Bedroom 1	11.8 m
Bedroom 2	9.9 n
Bedroom 3	8.7 m
Bedroom 4	8.5 m

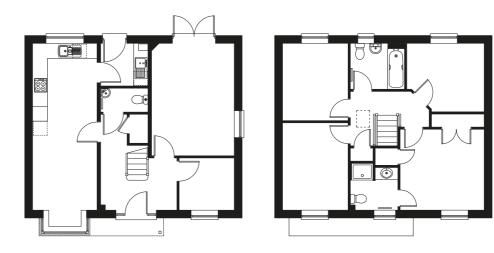


### The Peony

Detached 281 sq ft / 119 sq m

Ground Floor

First Floor



Floorplans not to scale. For indicative purposes only

#### SPECIFICATION

### Kitchen

- Modern fitted kitchen
- Stainless steel integral oven, hob & extract hood
- Space for washing machine fridge/freezer
- Vinyl flooring to kitchen and WC
- Open plan kitchen/dining

### Bathroom

- Family bathroom with shower over bath
- Three piece white suite
- Complimentary wall tiling
- Vinyl flooring to bathroom

### Sustainability

- Solar roof panels to each property
- EV chargers

- Bishops Cleeve is a village in Gloucestershire, positioned near Cheltenham
- Excellent transport links to M5 and connections to Cheltenham
- 2 parking spaces per property
- 10 Year build warranty

Living Room	16.1 r
Kitchen/Dining	18.5 r
Study	4.9 r
Bedroom 1	11.8 r
Bedroom 2	9.9 r
Bedroom 3	8.7 r
Bedroom 4	8.5 r



### The Marigold

Detached 411 sa ft / 131 sa m

Ground Floor

First Floor



Floorplans not to scale. For indicative purposes only

#### SPECIFICATION

### Kitchen

- Modern fitted kitchen
- Stainless steel integral oven, hob & extract hood
- Space for washing machine fridge/freezer
- Vinyl flooring to kitchen and WC
- Open plan kitchen/dining

### Bathroom

- Family bathroom with shower over bath
- Three piece white suite
- Complimentary wall tiling
- Vinyl flooring to bathroom

### Sustainability

- Solar roof panels to each property
- EV chargers

- Bishops Cleeve is a village in Gloucestershire, positioned near Cheltenham
- Excellent transport links to M5 and connections to Cheltenham
- 2 parking spaces per property
- 10 Year build warranty

Living Room	17.8 m²
Kitchen/Dining	20.9 m²
Bedroom 1	16.8 m²
Bedroom 2	13.2 m²
Bedroom 3	10.9 m²
Bedroom 4	7.2 m²

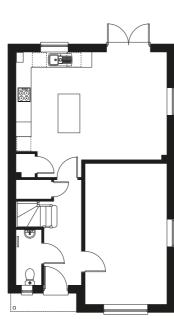


### The Carnation

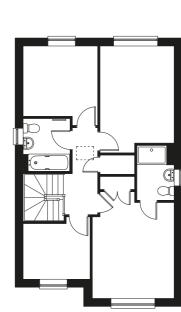
Detached 1,334 sq ft / 124 sq m

Ground Floor





rea. Its purpose is to give a feel for the development, not an accurate description of each property. The illustration shows a typical Platform Home Ownership home of this type, but there are, ndscaping, windows and the position of garages, (where provided) may vary throughout the development. Properties may also be built handed (mirror image). Please ask for further details.



Floorplans not to scale. For indicative purposes only

#### SPECIFICATION

### Kitchen

- Modern fitted kitchen
- Stainless steel integral oven, hob & extract hood
- Space for washing machine fridge/freezer
- Vinyl flooring to kitchen and WC
- Open plan kitchen/dining

### Bathroom

- Family bathroom with shower over bath
- Three piece white suite
- Complimentary wall tiling
- Vinyl flooring to bathroom

### Sustainability

- Solar roof panels to each property
- EV chargers

- Bishops Cleeve is a village in Gloucestershire, positioned near Cheltenham
- Excellent transport links to M5 and connections to Cheltenham
- 2 parking spaces per property
- 10 Year build warranty

Living Room	19.2 m
Kitchen/Dining	28 m
Bedroom 1	13.5 m
Bedroom 2	12.5 m
Bedroom 3	9.1 m
Bedroom 4	6.4 m

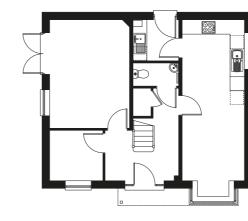


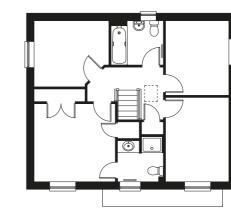
### The Primrose

Detached 1,281 sq ft / 119 sq m

Ground Floor

First Floor





Floorplans not to scale. For indicative purposes only

#### SPECIFICATION

### Kitchen

- Modern fitted kitchen
- Stainless steel integral oven, hob & extract hood
- Space for washing machine fridge/freezer
- Vinyl flooring to kitchen and WC
- Open plan kitchen/dining

### Bathroom

- Family bathroom with shower over bath
- Three piece white suite
- Complimentary wall tiling
- Vinyl flooring to bathroom

### Sustainability

- Solar roof panels to each property
- EV chargers

- Bishops Cleeve is a village in Gloucestershire, positioned near Cheltenham
- Excellent transport links to M5 and connections to Cheltenham
- 2 parking spaces per property
- 10 Year build warranty

Living Room	16.1 m <sup>2</sup>
Kitchen/Dining	18.5 m²
Study	4.9 m²
Bedroom 1	11.8 m²
Bedroom 2	9.9 m²
Bedroom 3	8.7 m²
Bedroom 4	8.5 m²







BISHOPS CLEEVE, CHELTENHAM, GLOUCESTERSHIRE, GL52 7AW PLATFORMHOMEOWNERSHIP

@PLATFORMHOMEOWNERSHIP

GET IN TOUCH
0333 200 7304
sales@platformhg.com

SATNAV GL52 7AW

Platform Home Ownership have taken every effort to ensure that these documents are accurate and represent the properties available. Platform Home Ownership and the developer may in their efforts to improve design reserve the right to alter site plans, floorplans, elevations and specifications without prior notice. Maps shown are not to scaled and for illustrative purposes only. Distances are taken from google.co.uk/maps. Information is correct at the time it was published - **December 2024**. For more information please visit us website at **www.platformhomeownership.com** 



### HOUSE PRICES FOR ALL PLOTS AVAILABLE

PLOT	ТҮРЕ	ADDRESS	HANDOVER	100% SHARE	40% SHARE VALUE	MONTHLY RENT

PLOT	ТҮРЕ	ADDRESS	HANDOVER	100% SHARE	40% SHARE VALUE	MONTHLY RENT