# MONTGOMERY PLACE

MARKET DRAYTON

A STUNNING COLLECTION OF 3 & 4 BEDROOM HOMES



# Welcome to Montgomery Place

With its beautiful collection of three and four bedroom homes, Montgomery Place is perfectly placed for access to the local market town of Market Drayton. With shops, amenities and good transport links to the area, Market Drayton is ideal for first-time buyers to growing families.



## Education

Families will benefit at Market Drayton due to its close proximity to several schools.

# Market Drayton Infant & Nursery School

A busy yet friendly school aiming to support all aspects of a child's development in a safe environment. Pupils are encouraged to respect all faiths, races and cultures, while key values such as democracy and liberty prepare young people for modern life in Britain.

#### Market Drayton Junior School

Part of the Empower Trust Inspire to Achieve network dedicated to providing outstanding education for every child in its care, Market Drayton Junior thrives on respect, aspiration, and collaboration where pupils are encouraged to explore the world with open eyes.

#### **Grove School**

The Grove School vision of 'achievement through caring' has resulted in outstanding support for pupils to achieve at the highest level. An infectious lifelong enthusiasm for learning and personal growth is engendered for all through stimulating and challenging lessons.





## **Connections**

Good transport links to nearby towns, cities and further afield.



21

Whitchurch

12.8 miles

Destinations by car

39 |

Stoke-on-Trent

16.8 miles

44

**Shrewsbury** 

21 miles



Destinations by train

From Whitchurch

28

Shrewsbury

1 17 hr min

Stoke-on-Trent

136

Birmingham New Street



### Your nearest transport links



Whitchurch Station



A54



Manchester Airport

### Up to 2 Miles

- 01. Morrisons
- 02. Salisbury Hill Woodland
- 03. Market Drayton Town Centre
- 04. Market Drayton
  Museum &
  Resource Centre

## Up to 5 Miles

- 05. Buntingsdale Hall
- 06. Market Drayton Golf Club
- 07. Tyrley Lock
- 08. Woodseaves
  Miniature Railway

### Up to 10 Miles

- 09. Wollerton Old Hall Garden
- 10. Hodnet Hall Gardens
- 11. Hawkstone Park Follies
- 12. The Dorothy
  Clive Garden

### Up to 25 Miles

- 13. Hack Green Secret Nuclear Bunker
- 14. Whitchurch
- 15. Stoke-on-Trent
- 16. Shrewsbury



# The benefits of buying new

All our homes also come with a '2-year Tilia Homes Customer Care Warranty' and a further '8-year NHBC Warranty' for added peace of mind.



## Energy-Efficient

New homes are built to the latest specifications and standards meaning a more energy-efficient home.



## No Chain

You are not buying into a chain. This means a faster, easier buying process without the hassle.



## Great Schemes

Benefit from schemes only available when buying a new build, such as our Part Exchange and Smooth Move schemes.



## Have Your Say

If your potential home is still under construction\*, you may have the opportunity to choose your finishes inside your home.



### Low Maintenance

With the latest regulations and specifications it's unlikely you'll need to worry about repairs for a while. New homes also include a 10-year NHBC warranty to cover structural defects.



## It's <u>Brand</u> New

Be the first to live in the property. It's brand new – and all yours!

\*Available only at specified stages of build.

## Moving Schemes

Tilia Homes likes to make sure that you can move into your new dream home, whatever your situation. We can help you overcome almost any obstacle that you face as a new homebuyer.




If you want to ensure a smooth and easy move to your new home by Tilia Homes, you may wish to consider our Part Exchange scheme.



## Smooth Move

We'll do all we can to ensure that your existing home is sold quickly, at the best possible price – and we'll pay the estate agent's fees.



## **Customer Commitment**

Our aim is to do our best to take care of everything.

From carefully choosing the ideal location for our new community to designing and building homes that fit perfectly into the natural environment.

We'll make sure you have all the information you need every step of the way, whether that's letting you know what's happening with your sale or introducing you to every detail of your new home – we know homebuilding doesn't stop once you've moved in.

We pride ourselves on being there for our customers throughout the buying and selling process – and beyond.

Helping build homes and communities we can all be proud of, for many years to come.









Tilia Homes in their efforts to improve designs reserve the right to alter site plans, floorplans, elevations and specifications without notice. All lifestyle and location imagery used within this brochure is indicative only. Maps shown are not to scale. Times, distances and directions are approximate only and are taken from google.co.uk/maps and nationalrail.co.uk. Information is correct at the time of going to print. Please see the development page on our website for further details. For terms and conditions on our schemes and incentives including Part Exchange or Smooth Move, go to tiliahomes.co.uk. Please speak to your Sales Executive for further details. July 2022.





The development layout does not show details of gradients of land, boundary treatments,







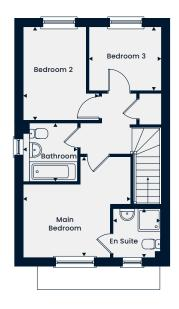
**The Alderley** 

The Alderley is a lovely three bedroom home. The ground floor features a living room and a spacious kitchen/dining area with a bay window. A cloakroom and handy storage cupboard complete the ground floor. Upstairs, there is the main bedroom featuring an en suite, two further bedrooms and a family bathroom.



#### **Ground Floor**

Kitchen/Dining Area Living Room 4.14m x 3.17m | 13'7" x 10'5" 4.84m x 3.43m | 15'10" x 11'3"



#### First Floor

 Main Bedroom
 3.78m x 3.54m | 12'5" x 12'4"

 En Suite
 1.71m x 1.68m | 5'7" x 5'6"

 Bedroom 2
 3.35m x 2.65m | 11'0" x 8'8"

 Bedroom 3
 2.53m x 2.23m | 8'3" x 7'3"

 Bathroom
 2.07m x 1.90m | 6'9" x 6'2"

WC – Cloakroom









The Bembridge is a delightful three bedroom home featuring a spacious living room, with double doors leading out to the garden and a large open-plan kitchen/dining area. Upstairs, there is a main bedroom with an en suite, two further good-sized bedrooms and a family bathroom.



The Bembridge

#### **Ground Floor**

Kitchen/Dining Area Living Room

5.26m x 2.68m | 17'3" x 8'9" 4.83m x 3.43m | 15'10" x 11'3"



#### First Floor

 Main Bedroom
 3.54m x 3.29m | 11'7" x 10'9"

 En Suite
 2.68m x 1.20m | 8'9" x 3'11"

 Bedroom 2
 3.57m x 2.61m | 11'8" x 8'7"

 Bedroom 3
 2.78m x 2.13m | 9'1" x 7'0"

 Bathroom
 2.61m x 2.34m | 8'7" x 7'8"



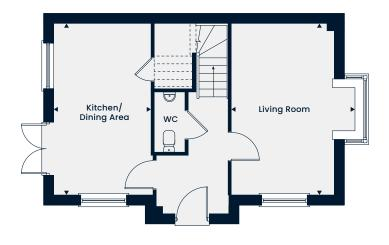


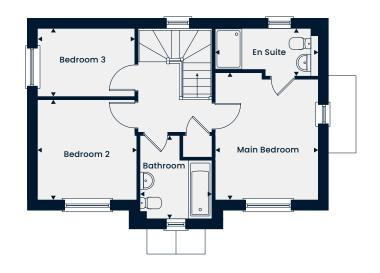






A delightful three bedroom home featuring a living room with a bay window allowing for plenty of natural light and a separate kitchen/dining area with double doors leading out to the garden. Upstairs, you'll find the main bedroom boasting an en suite, two further bedrooms and a family bathroom.





#### **Ground Floor**

Kitchen/Dining Area Living Room 5.07m x 2.88m | 16'7" x 9'5" 5.07m x 3.73m | 16'7" x 12'3"

### First Floor

 Main Bedroom
 3.78m x 3.05m | 12'5" x 10'0"

 En Suite
 3.05m x 1.40m | 10'0" x 4'7"

 Bedroom 2
 2.97m x 2.94m | 9'9" x 9'8"

 Bedroom 3
 2.88m x 2.01m | 9'5" x 6'7"

 Bathroom
 2.46m x 2.15m | 8'0" x 7'0"









This computer generated image is for illustrative purposes only. Images may include optional upgrades at additional cost. Its purpose is to give a feel for the development, not an accurate description of each property. External materials, finishes, landscaping and the position of garages (where provided), may vary throughout the development. Properties may also be built handed (mirror image). Please ask for further details.



The Dunstable

A delightful three bedroom home that benefits from a spacious living area and an open-plan kitchen/dining area with double doors leading out to the garden. On the first floor is the main bedroom with an en suite and two further bedrooms with easy access to the family bathroom.



#### **Ground Floor**

Kitchen/Dining Area Living Area 5.18m x 2.78m | 17'0" x 9'1" 5.18m x 4.93m | 17'0" x 16'2"



#### First Floor

 Main Bedroom
 3.89m x 3.22m | 12'9" x 10'6"

 En Suite
 2.41m x 1.46m | 7'10" x 4'9"

 Bedroom 2
 2.98m x 2.90m | 9'9" x 9'6"

 Bedroom 3
 4.17m x 2.11m | 13'8" x 6'11"

 Bathroom
 2.62m x 1.85m | 8'7" x 6'0"





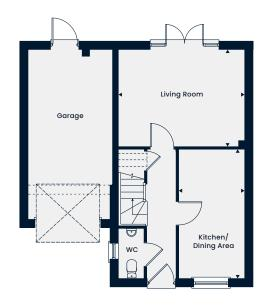






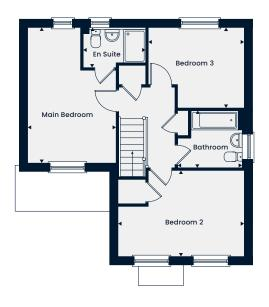
The Kingston

A modern three bedroom home featuring an integral garage. The ground floor comprises a spacious kitchen/dining area and a separate living room. The first floor offers a family bathroom, two good-sized bedrooms and the main bedroom with an en suite.



#### **Ground Floor**

Kitchen/Dining Area 4.64m x 2.38m | 15'2" x 7'9" Living Room 4.48m x 3.48m | 14'8" x 11'5"



#### First Floor

 Main Bedroom
 4.85m x 3.17m | 15'10" x 10'4"

 En Suite
 2.26m x 1.42m | 7'4" x 4'8"

 Bedroom 2
 4.51m x 3.08m | 14'9" x 10'1"

 Bedroom 3
 3.44m x 2.88m | 11'3" x 9'5"

 Bathroom
 2.33m x 2.07m | 7'7" x 6'9"











A well-proportioned three bedroom home featuring a spacious kitchen/dining area with double doors leading out to the garden. The ground floor is complete with a generous-sized living room. Upstairs, is the main bedroom featuring an en suite, two further bedrooms and a family bathroom.



#### **Ground Floor**

 Kitchen/Dining Area
 5.41m x 3.07m | 17'8" x 10'0"

 Living Room
 5.27m x 3.13m | 17'3" x 10'3"



#### First Floor

 Main Bedroom
 4.37m x 3.21m | 14'4" x 10'6"

 En Suite
 3.21m x 1.42m | 10'6" x 4'8"

 Bedroom 2
 3.21m x 3.07m | 10'6" x 10'0"

 Bedroom 3
 2.61m x 2.33m | 8'6" x 7'7"

 Bathroom
 2.10m x 1.87m | 6'10" x 6'1"



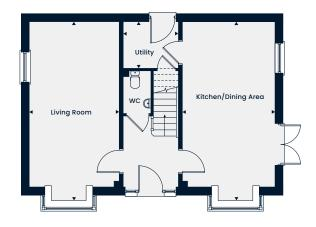


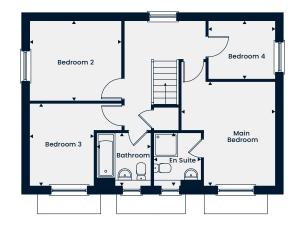






A delightful four bedroom home featuring bay windows allowing for plenty of natural light throughout the ground floor. A spacious kitchen/dining area, a separate living room and a utility room complete downstairs. There is a main bedroom and en suite, three further bedrooms and a family bathroom on the first floor.





#### **Ground Floor**

 Kitchen/Dining Area
 6.76m x 3.47m | 22'2" x 11'4"

 Living Room
 6.76m x 3.37m | 22'2" x 11'0"

 Utility
 2.08m x 1.74m | 6'10" x 5'8"

### First Floor

 Main Bedroom
 3.92m x 3.53m | 12'10" x 11'7"

 En Suite
 1.98m x 1.79m | 6'6" x 5'10"

 Bedroom 2
 3.45m x 3.01m | 11'4" x 9'10"

 Bedroom 3
 3.09m x 2.41m | 10'1" x 7'11"

 Bedroom 4
 2.51m x 2.18m | 8'3" x 7'1"

 Bathroom
 2.06m x 1.98m | 6'9" x 6'6"

WC – Cloakroom

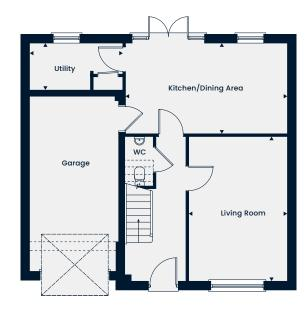






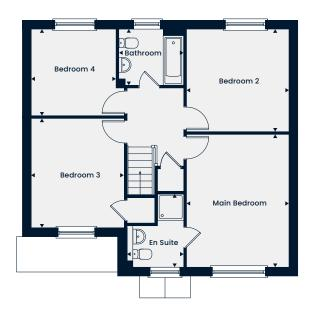


The Buckland is a modern four bedroom home featuring an integral garage. The ground floor comprises a kitchen/dining area, a separate living room and a utility. Upstairs, boasts a main bedroom with an en suite, three further good-sized bedrooms and a family bathroom.



#### **Ground Floor**

Kitchen/Dining Area Living Room Utility 5.52m x 3.08m | 18'1" x 10'1" 4.93m x 3.36m | 16'2" x 11'0" 3.17m x 1.56m | 10'4" x 5'1"



#### First Floor

Main Bedroom	4.52m x 3.48m   14'10" x 11'5"
En Suite	2.48m x 1.94m   8'1" x 6'4"
Bedroom 2	3.49m x 3.48m   11'5" x 11'5"
Bedroom 3	3.72m x 3.17m   12'2" x 10'4"
Bedroom 4	2.94m x 2.88m   9'7" x 9'5"
Bathroom	2.22m x 1.90m   7'3" x 6'3"











A well-proportioned four bedroom home featuring a spacious kitchen/dining/family area, with a bi-folding door leading into the garden, a separate living room and utility to the ground floor. Upstairs, the main bedroom with an en suite can be found alongside three further bedrooms and a family bathroom.

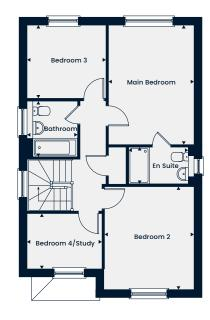


#### **Ground Floor**

The Chiddingstone

Kitchen/Dining/Family Area Living Room Utility

6.31m x 4.60m | 20'8" x 15'1" 5.27m x 3.38m | 17'3" x 11'1" 1.93m x 1.61m | 6'4" x 5'3"



#### First Floor

 Main Bedroom
 4.52m x 3.23m | 14'10" x 10'7"

 En Suite
 2.47m x 1.40m | 8'1" x 4'7"

 Bedroom 2
 3.89m x 3.38m | 12'9" x 11'1"

 Bedroom 3
 2.98m x 2.73m | 9'9" x 8'11"

 Bedroom 4/Study
 2.83m x 2.08m | 9'3" x 6'10"

 Bathroom
 2.12m x 1.90m | 6'11" x 6'3"



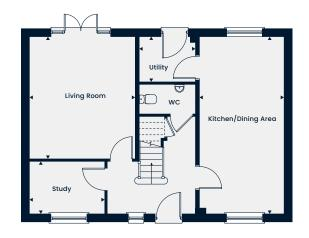


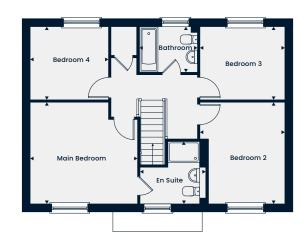






A generous four bedroom home with a spacious kitchen/dining area and a separate living room with double doors leading out to the garden. A utility and study complete the ground floor. Upstairs, the main bedroom features an en suite, three further bedrooms and a family bathroom.





#### **Ground Floor**

Kitchen/Dining Area Living Room Study Utility 6.64m x 3.17m | 21'9" x 10'5" 4.59m x 3.97m | 15'0" x 13'0" 2.82m x 1.96m | 9'3" x 6'5" 2.12m x 1.68m | 6'11" x 5'6"

#### First Floor

 Main Bedroom
 4.03m x 3.81m | 13'2" x 12'6"

 En Suite
 2.48m x 2.33m | 8'1" x 7'8"

 Bedroom 2
 3.81m x 3.18m | 12'6" x 10'5"

 Bedroom 3
 3.18m x 2.74m | 10'5" x 9'0"

 Bedroom 4
 2.93m x 2.74m | 9'7" x 9'0"

 Bathroom
 2.19m x 1.70m | 7'2" x 5'7"





# TILIA HOMES

## YOUR NEW HOME SPECIFICATION







## **Specifications**

Kitchen	2 & 3 bedrooms	4 bedrooms	5 bedrooms
Choice of kitchen units with soft-close drawers and doors*	✓	1	✓
Choice of worktops 40mm with matching upstand to kitchen and utility room	✓	1	<b>/</b>
Stainless steel single bowl sink with mixer tap to kitchen	✓		
Stainless steel one and a half bowl sink with mixer tap to kitchen		1	<b>/</b>
Integrated fridge freezer			<b>/</b>
Integrated dishwasher			✓
Integrated washing machine			/
Stainless steel four-ring gas hob	<b>/</b>	1	
Stainless steel five-ring gas hob			/
Under counter single oven	✓		
Built-in double oven		1	/
Electrical			
TV points to living room, main bedroom, kitchen/dining area and/or kitchen**	✓	/	✓
BT telephone points to: living room, main bedroom, study/family area	✓	/	/
Chrome downlights to bathrooms and en suites	✓	/	1
Chrome downlights to kitchen/utility			1
Bathroom & En Suite		/	
Choice of wall tiles*	· · · · · · · · · · · · · · · · · · ·		· · · · · · · · · · · · · · · · · · ·
White sanitaryware			
Chrome heated towel rails in bathrooms and en suites	•	•	•
Internal Features			
All ceilings and walls finished in white emulsion	✓	1	/
All woodwork finished in white gloss	/	1	/
Four-panel smooth finish internal doors	/	1	/
Internal doors furniture to be chrome lever latch on round rose	✓	/	<b>✓</b>
Gas-fired central heating, Ideal condensing boiler with hot water cylinder <sup>†</sup>		/	✓
Gas-fired Ideal combi-boiler	✓		
All radiators to be fitted with a thermostatic valve except in room where thermostat is located	/	<b>/</b>	/
Futowal Footows			
External Features  Double-glazed uPVC windows and double doors			
Chrome-effect door furniture to front door	· · · · · · · · · · · · · · · · · · ·		
	· · · · · · · · · · · · · · · · · · ·	· · · · · · · · · · · · · · · · · · ·	
Front gardens to be finished in accordance with the landscape schedule			
Outside light location adjacent to the front door and wiring only to rear door			
Rear gardens to be tidied, rotovated and graded	· · · · · · · · · · · · · · · · · · ·	<b>✓</b>	<b>/</b>
Garages – up and over doors. Sockets and ceiling lights provided to garages within curtilage only	/	<b>/</b>	<b>✓</b>

10-year NHBC warranty and 2-year Tilia Homes Customer Care. Please note that the fee for any upgrades is non-refundable and is payable in advance. These particulars should be treated as general guidance only and should not be relied upon as statements or representations of fact. We operate a policy of continuous product development and individual features may vary. Please ask our Sales Executives for detailed information regarding specific properties. \*Choices made from our selected ranges, available only at specified stages of build. Please confirm all details with our Sales Executives at point of reservation. \*\*Please note TV points are provided – purchaser to arrange own connection including aerial. †Alfriston and Arlington have a gas-fired combi-boiler. Photography is indicative only. May 2022.

Montgomery Place Off A53 Market Drayton Shropshire TF9 3FS

Find us using what3words ///intestine.wired.reservoir

01630 434009 MontgomeryPlaceSales@tiliahomes.co.uk tiliahomes.co.uk





