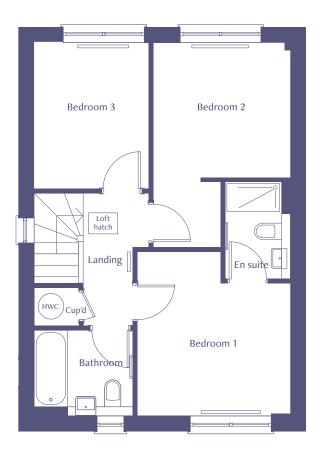




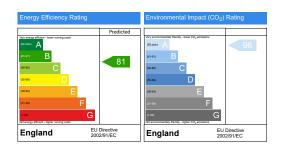
4 Barley Drive, Chestfield, Whitstable, Kent, CT5 3PN





ASHP = Air source heat pump Please speak to the sales executive for more information

Total Internal Area	94 sq m
Kitchen	5.0m x 2.6m
Living / Dining area	4.0m x 5.7m
Bedroom 1	3.3m x 3.6m
Bedroom 2	3.1m x 2.9m
Bedroom 3	3.3m x 2.5m



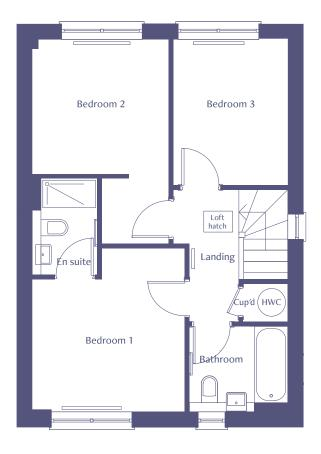






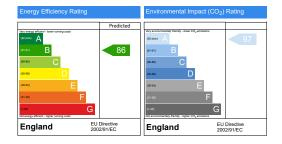
2 Barley Drive, Chestfield, Whitstable, Kent, CT5 3PN





ASHP = Air source heat pump Please speak to the sales executive for more information

Total Internal Area	94 sq m
Kitchen	5.0m x 2.6m
Living / Dining area	4.0m x 5.7m
Bedroom 1	3.3m x 3.6m
Bedroom 2	3.1m x 2.9m
Bedroom 3	3.3m x 2.5m

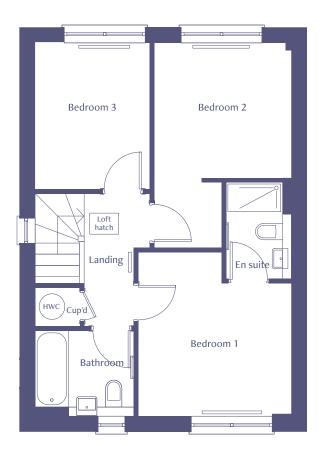






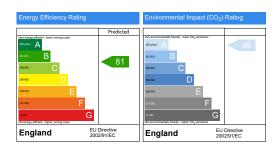






ASHP = Air source heat pump Please speak to the sales executive for more information

Total Internal Area	94 sq m
Kitchen	5.0m x 2.6m
Living / Dining area	4.0m x 5.7m
Bedroom 1	3.3m x 3.6m
Bedroom 2	3.1m x 2.9m
Bedroom 3	3.3m x 2.5m



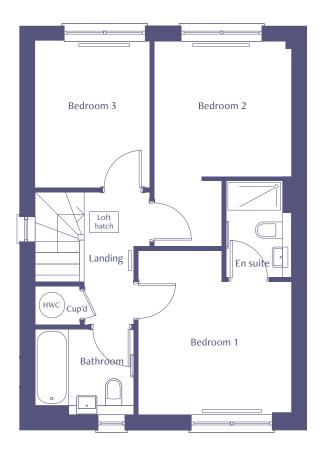






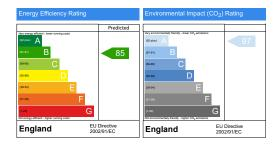






ASHP = Air source heat pump Please speak to the sales executive for more information

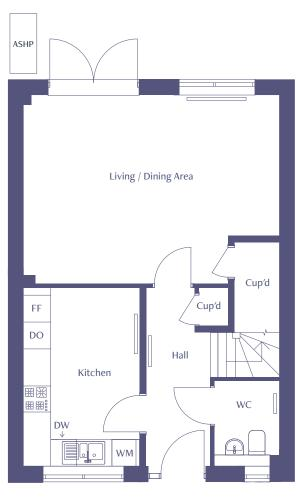
Total Internal Area	94 sq m
Kitchen	5.0m x 2.6m
Living / Dining area	4.0m x 5.7m
Bedroom 1	3.3m x 3.6m
Bedroom 2	3.1m x 2.9m
Bedroom 3	3.3m x 2.5m

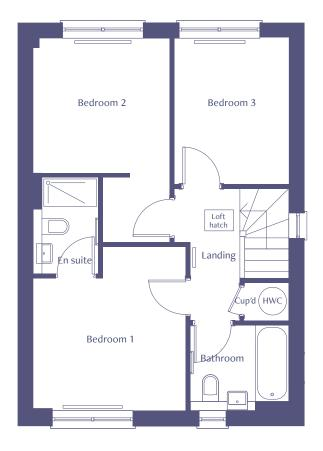






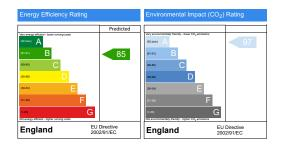






ASHP = Air source heat pump Please speak to the sales executive for more information

Total Internal Area	94 sq m
Kitchen	5.0m x 2.6m
Living / Dining area	4.0m x 5.7m
Bedroom 1	3.3m x 3.6m
Bedroom 2	3.1m x 2.9m
Bedroom 3	3.3m x 2.5m

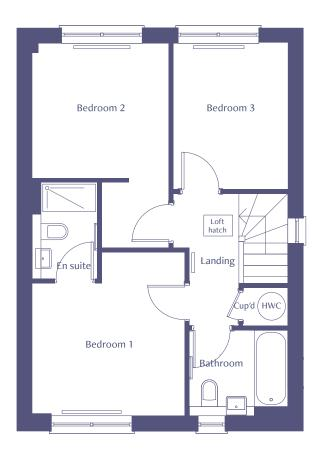






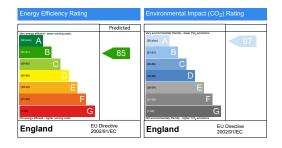






ASHP = Air source heat pump Please speak to the sales executive for more information

Total Internal Area	94 sq m
Kitchen	5.0m x 2.6m
Living / Dining area	4.0m x 5.7m
Bedroom 1	3.3m x 3.6m
Bedroom 2	3.1m x 2.9m
Bedroom 3	3.3m x 2.5m





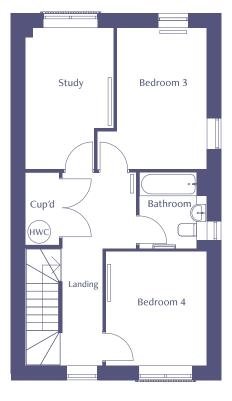


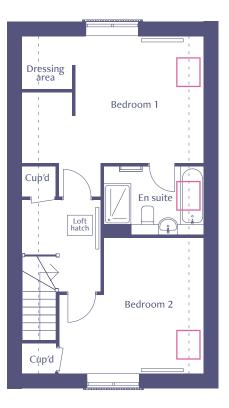


Four bedroom detached house

66 Maize Crescent, Chestfield, Whitstable, Kent, CT5 3RQ







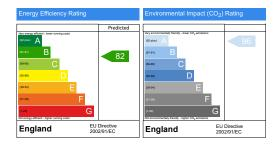
ASHP = Air source heat pump Please speak to the sales executive for more information

Total Internal Area	151 sq m
Kitchen	3.6m x 2.6m
Living / Dining area	6.2m x 5.3m
Bedroom 1	3.7m x 5.3m
Bedroom 2	4.0m x 4.2m
Bedroom 3	4.1m x 2.6 m
Bedroom 4	3.3m x 2.9m
Study	4.1m x 2.6m



Roof light





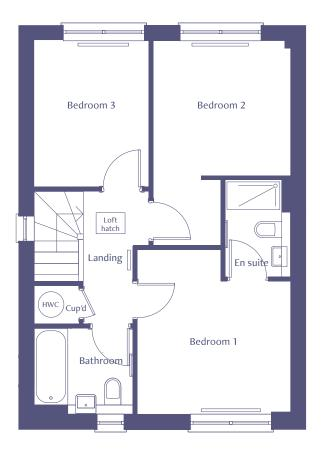






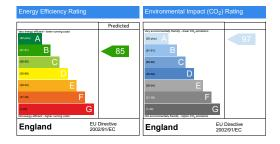






ASHP = Air source heat pump
Please speak to the sales executive for more information

Total Internal Area	94 sq m
Kitchen	5.0m x 2.6m
Living / Dining area	4.0m x 5.7m
Bedroom 1	3.3m x 3.6m
Bedroom 2	3.1m x 2.9m
Bedroom 3	3.3m x 2.5m

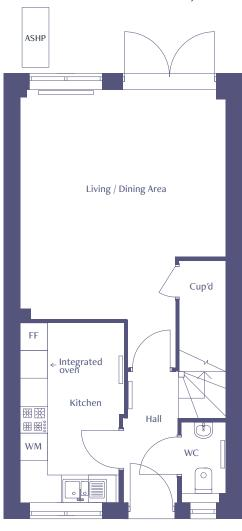


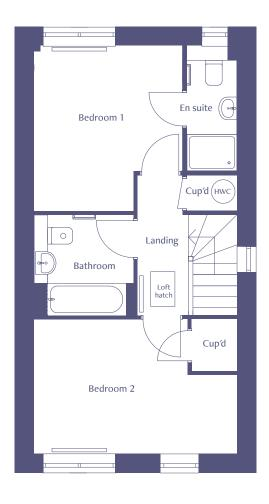






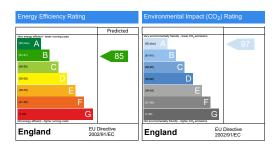
Two bedroom mid-terrace house





ASHP = Air source heat pump
Please speak to the sales executive for more information

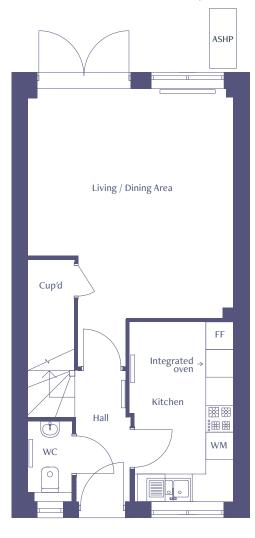
Total Internal Area	80 sq m
Kitchen	3.9m x 2.2m
Living / Dining area	4.9m x 4.4m
Bedroom 1	3.6m x 3.2m
Bedroom 2	4.4m x 2.9m

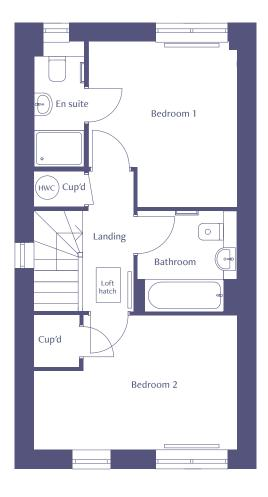













ASHP = Air source heat pump Please speak to the sales executive for more information

Total Internal Area	80 sq m
Kitchen	3.9m x 2.2m
Living / Dining area	4.9m x 4.4m
Bedroom 1	3.6m x 3.2m
Bedroom 2	4.4m x 2.9m

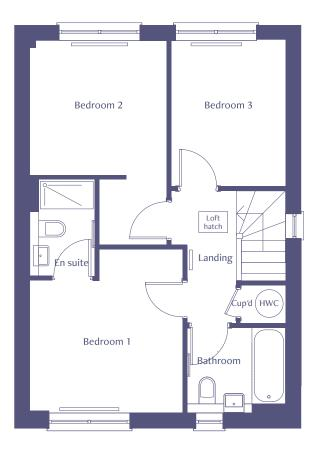













ASHP = Air source heat pump Please speak to the sales executive for more information

Total Internal Area	94 sq m
Kitchen	5.0m x 2.6m
Living / Dining area	4.0m x 5.7m
Bedroom 1	3.3m x 3.6m
Bedroom 2	3.1m x 2.9m
Bedroom 3	3.3m x 2.5m



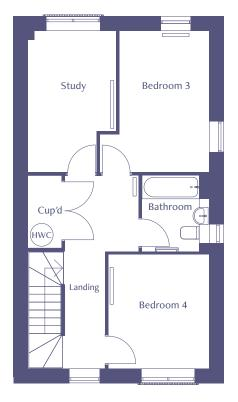


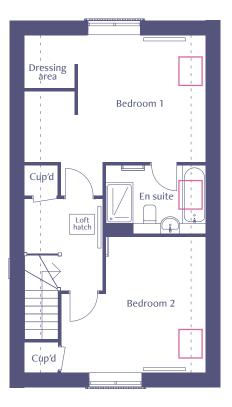




Four bedroom detached house








ASHP = Air source heat pump
Please speak to the sales executive for more information

Total Internal Area	151 sq m
Kitchen	3.6m x 2.6m
Living / Dining area	6.2m x 5.3m
Bedroom 1	3.7m x 5.3m
Bedroom 2	4.0m x 4.2m
Bedroom 3	4.1m x 2.6 m
Bedroom 4	3.3m x 2.9m
Study	4.1m x 2.6m



Roof light





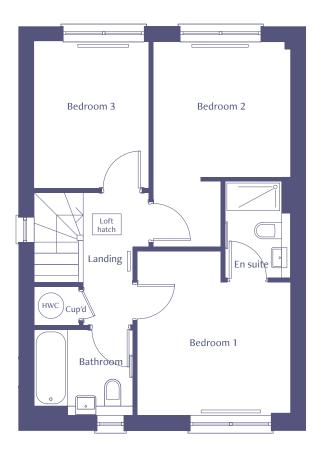






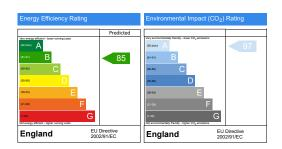






ASHP = Air source heat pump Please speak to the sales executive for more information

Total Internal Area	94 sq m
Kitchen	5.0m x 2.6m
Living / Dining area	4.0m x 5.7m
Bedroom 1	3.3m x 3.6m
Bedroom 2	3.1m x 2.9m
Bedroom 3	3.3m x 2.5m









14 Darnel Avenue, Chestfield, Whitstable, Kent, CT5 3RR





ASHP = Air source heat pump Please speak to the sales executive for more information

Total Internal Area	82 sq m
Kitchen / Living / Dining area	5.6m x 7.4m
Bedroom 1	3.3m x 3.8m
Bedroom 2	4.0m x 3.3 m

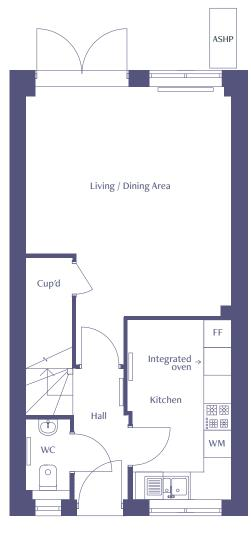


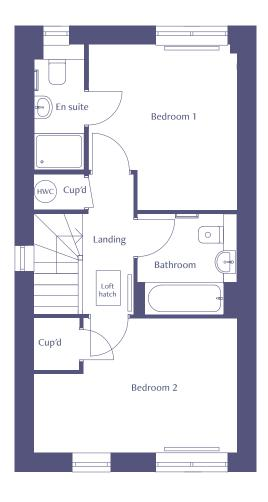






16 Darnel Avenue, Chestfield, Whitstable, Kent, CT5 3RR





ASHP = Air source heat pump
Please speak to the sales executive for more information

Total Internal Area	80 sq m
Kitchen	3.9m x 2.2m
Living / Dining area	4.9m x 4.4m
Bedroom 1	3.6m x 3.2m
Bedroom 2	4.4m x 2.9m

