



Experts in Shared Ownership

SO Resi is delighted to offer the opportunity to buy these beautifully designed Shared Ownership homes by Pinnacle **Spaces in association with Zen Housing.**

SO Resi is dedicated to helping more people buy their own home with Shared Ownership – building strong communities of homeowners living in places they love.

We have been leading the way in Shared Ownership for years, so we know exactly how to make buying your new home simple and straightforward. If you'd like to enjoy life at Wembley Way, we are on hand to help. Our team will explain the costs clearly and work out what's affordable for you. If you decide to go ahead, we'll be of these apartments.

How does Shared Ownership work?

It's easy. You start by buying just a share of your home, with a lower deposit and a smaller mortgage – plus a monthly payment on the rest. You can buy more in the future as your income grows, and sell your share whenever it's time to move on.

Email: sales@soresi.co.uk

Enjoy the high life

Welcome to SO Resi Wembley Way, an elegant collection of light-filled studio, one, two and three-bedroom homes in a sophisticated new building, with eyecatching views and private outdoor space for all apartments.

These stylish, energy-efficient homes are the quintessence of desirable contemporary living at the epicentre of north-west London's most talked-about new cultural destination, Wembley Park. Enjoy world-class entertainment, sports, dining, shopping and cultural moments from home. Unwind in Union Park or visit the local shops and restaurants.

Central London is just a short tube ride from nearby Wembley Park Station for the perfect fusion of big city life with a welcoming and vibrant local neighbourhood.





Destination living

Discover life in London's new cultural and leisure sweetspot, where unmissable entertainment and sporting events meet superior shopping choices, international fine dining and a vibrant nightlife – all set among reenergising tree-lined green spaces and gardens.

Wembley Stadium, the OVO Arena and Boxpark Wembley are just part of what's giving Wembley Park its world-class vibe. There's innovative theatre at the Troubadour, while Wembley Park Retail Centre and the London Designer Outlet make offline fashion fun. Food shopping is a pleasure too, with local shops including Bread Ahead, Tian Tian, Sainsbury's and Amazon Fresh. For your home, there is the local antiques market.

There's a growing network of green transport and cycling routes for laidback local exploring. Walk or cycle to acres of tranquil green space and blue water in Wembley Park, Union Park and the natural havens of nearby Fryent Country Park and the Welsh Harp Reservoir.

Families of all ages love the many leisure-time options, with outdoor activities like windsurfing at the Welsh Harp topping the list. Schools in the area have strong Ofsted ratings.

For that big city buzz, Central London commuting is simple, with speedy links from Wembley Park underground station to Baker Street and Bond Street, where you can hop straight on the Elizabeth Line.



WEMBLEY PARK **OVO Wembley Arena** Starlight Express at Wembley Park Theatre

Wembley Park Station

SO Resi Wembley Way | Location SO Resi Wembley Way | Location

Wembley Stadium

Never miss another moment of high-profile modern culture or sport. With this worldrenowned venue practically around the corner, you can be part of the action and energy, whatever the event.



8 minutes

London Designer Outlet

An idyll for fashion icons, this retail destination is one of London's most popular retail destinations. Those 'where did you get it' finds can be yours as soon as they land so you can styleset way ahead of the rest.



8 minutes

Boxpark

Buzzy vibes from over 20 world food stalls, craft beer and cocktails with soundtracks from local DJs, plus breakout fun in the PLAY area makes London's largest Boxpark a regular stop for locals.



5 minutes

Fryent Country Park

Among 260 green acres, you'll discover a surviving area of traditional Middlesex countryside and much more. Look for the Saxon track, spot rare plants or just breathe and relax by the hilltop fishpond.



35 15 minutes

Brent Cross Shopping Centre

Enjoy destination shopping at North London's classic retail centre. Featuring favourites including Apple, Zara, M&S, Waitrose, Boots, a John Lewis and Fenwicks – and with free parking all day long, there's almost no reason to shop anywhere else.

15 minutes



45 minutes

Welsh Harp

Sail, windsurf and canoe at the 170-acre

wildlife. Wander waterside trails through

part of London's Cycle Network.

green-blue space filled with wetlands and

woodlands and along a country lane that's

Reservoir

Things to do **ECALLY** EALDRINK PLAY Travel times are taken from Google and can vary depending on the time of day.

Development overview

The development is an integral element of the transformation enhancing this vibrant, historic north-west London neighbourhood and creating high-quality living space for the future.

An iconic new building with a contemporary collection of 63 high-quality studio, 1, 2 and 3 bedroom apartments is set among beautiful landscaping that connects it seamlessly to the public space and world-class attractions and experiences of Wembley Park.

The elegant lines of the architecture are complemented by simple and spacious light-filled interiors. Energy-efficiency has been considered as a priority, as has security and privacy. Apartments also enjoy access to private outdoor space and sweeping views.

All residents benefit from secure cycle parking at the centre of the wide-ranging local cycling network, while landscaped pedestrian spaces create a safe and harmonious environment.



SO Resi Shared Ownership

Private and affordable rent

Bike store
Bin store

Roof terrace (Level 17)

Roof terrace (Level 10)

Play space

0 **CORE A** \bigcirc SO Resi Levels 8 - 16 **ENTRANCE** \bigcirc LEVEL1
PODIUM GARDEN TO CORE A CORE C LOBBY \bigcirc CORE D 0 CORE B \circ **ENTRANCE TO** COREB, C&D

SO Resi Wembley Way Roof terrace

Roof terraces

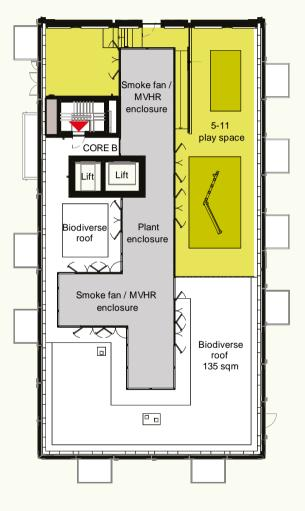
N)

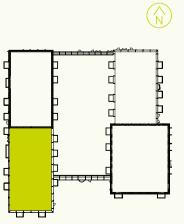
FLOOR 17

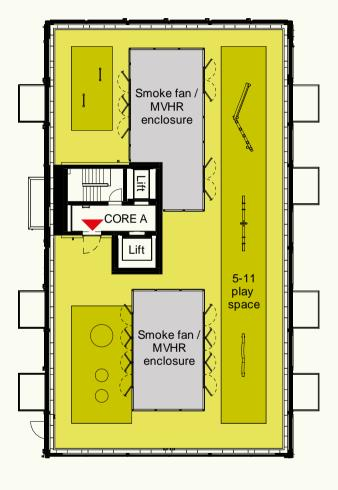


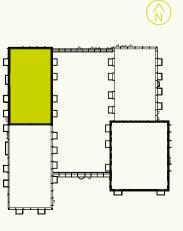


SO Resi Wembley Way residents will enjoy access to the communal roof terrace with a play area on the 10th and 17th floor.







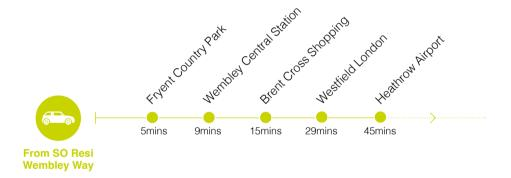


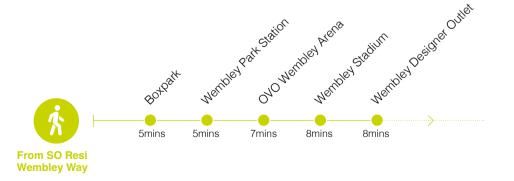


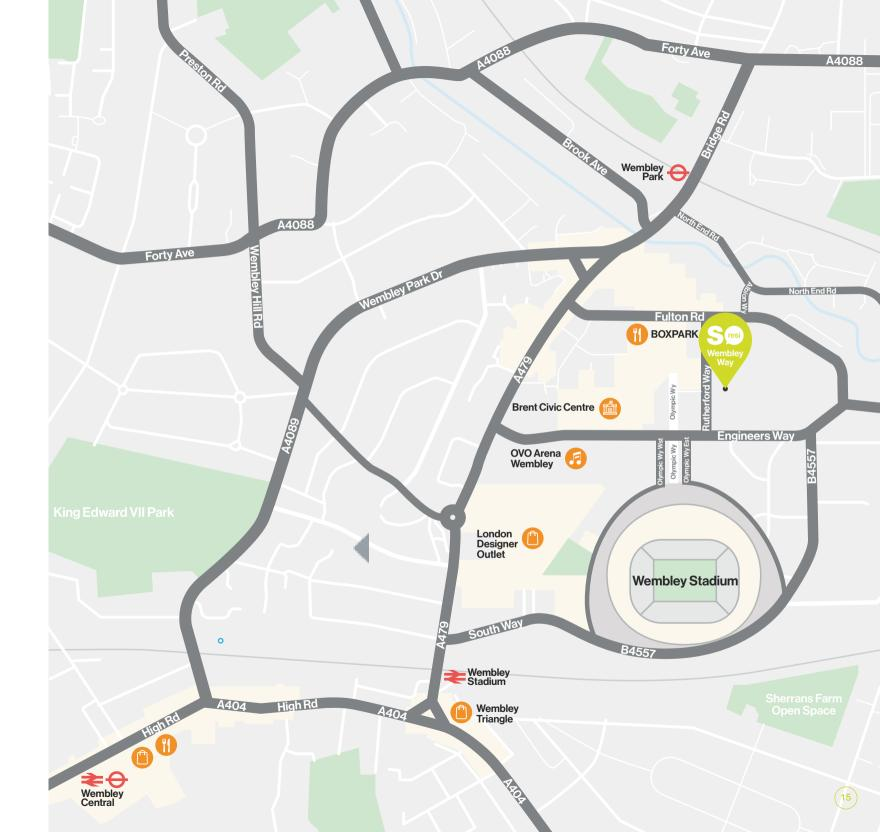
Connectivity

















Specification

General

- Private balconies to all homes
- SunVue white roller blind to living rooms and Origin black out roller blinds to bedrooms
- Egger Fjord Green wardrobe doors and architraves
- Manx Tomkinson Romeo Desert carpet
- Built in wardrobes to master bedroom
- Full height windows to selected apartments

Kitchens, Living and Dining

- Amtico Spacia Coastal Pine Barnwood flooring.
- Under wall cabinet LED lighting
- Brushed stainless steel door handles
- Dulux off white walls and ceilings
- Echo natural Kendal Oak cabinet doors
- White Sparkle Grain laminate worktop
- Stainless steel sink
- Kohler polished chrome mixer tap
- Brushed aluminium Samsung extractor fan
- Samsung 4 burner induction hob
- Samsung integrated 70l oven
- Samsung platinum silver freestanding fridge/freezer
- · Samsung full-size/slimline integrated dishwasher
- White Samsung washer/dryer

Bathrooms and Ensuites

- Marazzi 300x600mm floor tile in Grafite
- Villeroy & Boch 150x150mm wall tile in white
- FAP Ceramiche Roma 600x600mm vanity tiled frontal panel in Travertino matte
- Marmoarredo Extreme Night vanity top in Cloudy Black
- Kohler white basin
- Kohler chrome basin mixer
- Kohler chrome slow close mirror cabinet
- Kaldewei 1700x700mm white bath
- Mira chrome bath taps and shower
- Roman Haven 6 Power bath screen
- Kohler white wall hung toilet and seat
- Irsap chrome towel rail with thermostat

Security

- Audio-visual entry intercom system
- Communal cycle storage
- Fob-activated door entry system to building
- 180-degree viewer to front door of all units




Every property at SO Resi Wembley Way is made to the highest standard.


Specifications stated in this brochure are for guidance only.

These particulars do not constitute any part of an offer or contract and are subject to change.







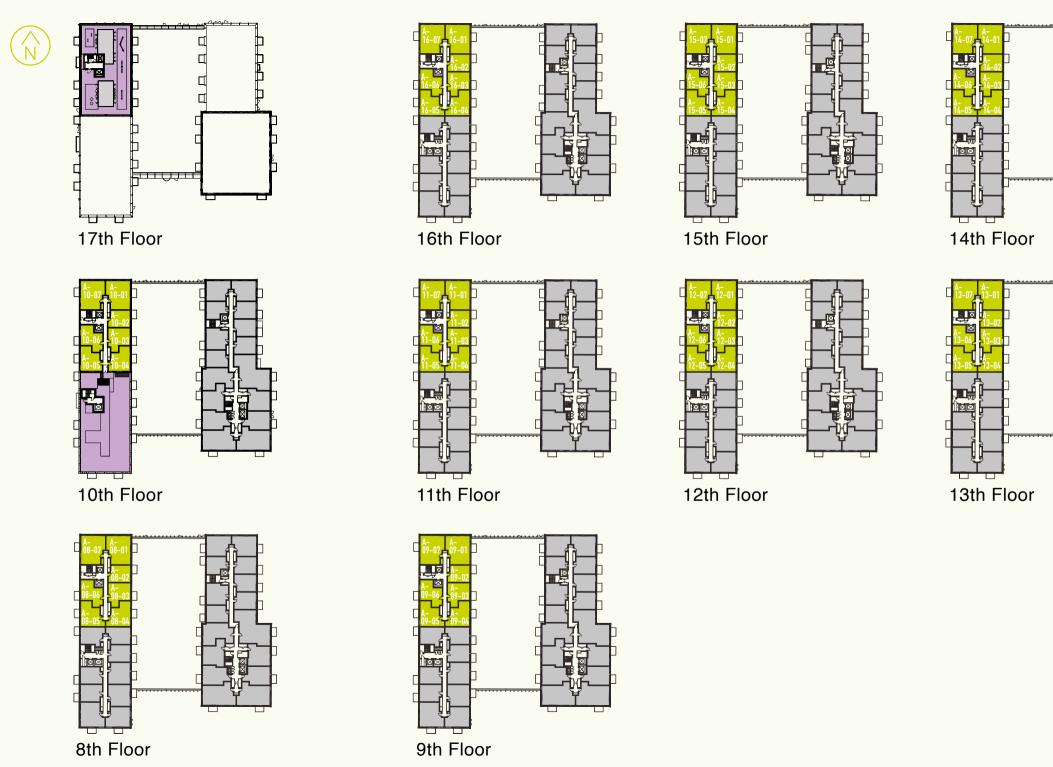


Plot locator

SO Resi

Private and affordable rent

Communal roof terrace



CORE A

Plot	Flo
A-08-02	8
A-09-02	9
A-10-02	10
A-11-02	11
A-12-02	12
A-13-02	13
A-14-02	14
A-15-02	15
A-16-02	16







Room
Living/Kitchen/Bedroom
GIA

Metric 5.65m x 6.72m 18' 6" x 22' 1"

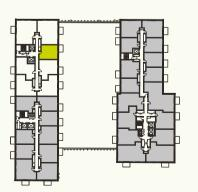
41.78 sq m

Imperial

449.72 sq ft

D Dishwasher F Fridge/Freezer

W Washer/Dryer HIU Heating Interface Unit



All floor plans in this brochure are for general guidance only. All room dimensions are subject to a plus/minus 5% tolerance. Measures are from plans and "as built" represent the largest cross section of each room and may vary Size of balconies vary between apartments of the same type. Any dimensions shown are not intended to be used for carpet sizes, appliances, spaces or items of furniture. These particulars do not constitute any part of an offer or contract with regard to the specifications.

CORE A

Plot	Flo
A-08-03	8
A-09-03	9
A-10-03	10
A-11-03	11
A-12-03	12
A-13-03	13
A-14-03	14
A-15-03	15
A-16-03	16

Room

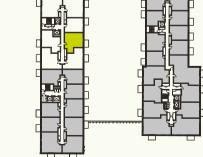
GIA

Bedroom



SO Resi Wembley Way | Plans





D Dishwasher Metric Imperial Living/Kithchen/Dining 5.85m x 7.47m 19' 2" x 24' 6" F Fridge/Freezer W Washer/Dryer 2.75m x 4.47m 9' 0" x 14' 8" 50.82 sq m 547.02 sq ft HIU Heating Interface Unit

All floor plans in this brochure are for general guidance only. All room dimensions are subject to a plus/minus 5% tolerance. Measures are from plans and "as built" represent the largest cross section of each room and may vary Size of balconies vary between apartments of the same type. Any dimensions shown are not intended to be used for carpet sizes, appliances, spaces or items of furniture. These particulars do not constitute any part of an offer or contract with regard to the specifications.

1 bedroom apartment





Room
_iving/Kitchen/Dining
Redroom

GIA

Metric Imperial 3.67m x 8.36m 12' 0" x 27' 5"

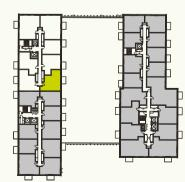
53 sq m

do not constitute any part of an offer or contract with regard to the specifications.

2.78m x 5.28m 9' 1" x 17' 3" 570.49 sq ft D Dishwasher

F Fridge/Freezer W Washer/Dryer

HIU Heating Interface Unit



All floor plans in this brochure are for general guidance only. All room dimensions are subject to a plus/minus 5% tolerance. Measures are from plans and "as built" represent the largest cross section of each room and may vary Size of balconies vary between apartments of the same type. Any dimensions shown are not intended to be used for carpet sizes, appliances, spaces or items of furniture. These particulars

CORE A

Plot Floor A-11-05 11 A-12-05 12 A-13-05 13 A-14-05 14 A-15-05 15 A-16-05 16

Room

1 bedroom apartment

Type IB 1B2P



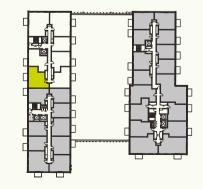


Living/Kitchen/Dining 3.57m x 8.63m 11' 9" x 27' 5" Bedroom 2.78m x 5.26m 9' 1" x 17' 3" GIA

53.37 sq m 574.47 sq ft D Dishwasher

F Fridge/Freezer W Washer/Dryer

HIU Heating Interface Unit



SO Resi Wembley Way | Plans

All floor plans in this brochure are for general guidance only. All room dimensions are subject to a plus/minus 5% tolerance. Measures are from plans and "as built" represent the largest cross section of each room and may vary Size of balconies vary between apartments of the same type. Any dimensions shown are not intended to be used for carpet sizes, appliances, spaces or items of furniture. These particulars do not constitute any part of an offer or contract with regard to the specifications.

Floor

Type AA 1B2P

CORE A

As drawn	
A-11-01	11
A-12-01	12
A-13-01	13
A-14-01	14
A-15-01	15
A-16-01	16

Handed	
A-10-07*	10
A-11-07*	11
A-12-07*	12
A-13-07*	13
A-14-07*	14
A-15-07*	15
A-16-07*	16

2 bedroom apartment



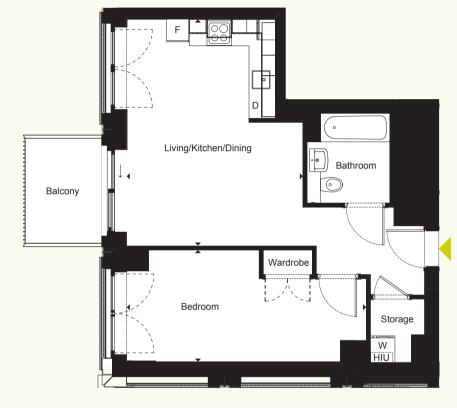
				<u>╁</u> ╾┰╣╗╶╌┞	1—11
Room	Metric	Imperial	D Dishwasher	4 4	₽┸Ы
Living/Kitchen/Dining	3.09m x 6.72m	10' 2" x 22' 1"	F Fridge/Freezer	\	لجاناتها
Bedroom 1	3.26m x 3.50m	10' 8" x 11' 6"	W Washer/Dryer		
Bedroom 2	2.38m x 3.95m	7' 10" x 13' 0"	Hill Heating Interface Unit		4-74-
GIA	76.46 sq m	823.01 sq ft		4-16-1	[]
	·	•		<u> </u>	

All floor plans in this brochure are for general guidance only. All room dimensions are subject to a plus/minus 5% tolerance. Measures are from plans and "as built" represent the largest cross section of each room and may vary Size of balconies vary between apartments of the same type. Any dimensions shown are not intended to be used for carpet sizes, appliances, spaces or items of furniture. These particulars do not constitute any part of an offer or contract with regard to the specifications.

CORE A

Plot Floor A-10-05 10

1 bedroom apartment





Room	
Living/Kitcher	ı/Di

Bedroom GIA

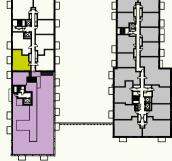
Metric Imperial Dining 4.34m x 5.55m 14' 3" x 18' 3"

51.77 sq m

2.77m x 5.89m 9' 1" x 19' 4" 557.25 sq ft D Dishwasher

F Fridge/Freezer W Washer/Dryer

HIU Heating Interface Unit



All floor plans in this brochure are for general guidance only. All room dimensions are subject to a plus/minus 5% tolerance. Measures are from plans and "as built" represent the largest cross section of each room and may vary Size of balconies vary between apartments of the same type. Any dimensions shown are not intended to be used for carpet sizes, appliances, spaces or items of furniture. These particulars do not constitute any part of an offer or contract with regard to the specifications.







Room	Metric	Imperial	D Dishwasher	
Living/Kitchen/Dining	4.34m x 5.55m	14' 3" x 18' 3"	F Fridge/Freezer	
Bedroom	2.77m x 5.89m	9' 1" x 19' 4"	W Washer/Dryer	d_ <u> </u>
GIA	51.23 sq m	551.43 sq ft	Hu Heating Interface Unit	

All floor plans in this brochure are for general guidance only. All room dimensions are subject to a plus/minus 5% tolerance. Measures are from plans and "as built" represent the largest cross section of each room and may vary Size of balconies vary between apartments of the same type. Any dimensions shown are not intended to be used for carpet sizes, appliances, spaces or items of furniture. These particulars do not constitute any part of an offer or contract with regard to the specifications.

CORE A

Plot	Flo
A-08-06	8
A-09-06	9
A-10-06	10
A-11-06	11
A-12-06	12
A-13-06	13
A-14-06	14
A-15-06	15
A-16-06	16

GIA



Type CB 1B2P

SO Resi Wembley Way | Plans



Room	Metric	Imperial
Living/Kitchen/Dining	3.29m x 7.47m	10' 10" x 24' 6"
Bedroom	3.41m x 4.31m	11' 2" x 14' 2"

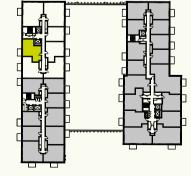
3.41m x 4.31m 11' 2" x 14' 2"

50.1 sq m 539.27 sq ft

D Dishwasher F Fridge/Freezer

W Washer/Dryer

HIU Heating Interface Unit



All floor plans in this brochure are for general guidance only. All room dimensions are subject to a plus/minus 5% tolerance. Measures are from plans and "as built" represent the largest cross section of each room and may vary Size of balconies vary between apartments of the same type. Any dimensions shown are not intended to be used for carpet sizes, appliances, spaces or items of furniture. These particulars do not constitute any part of an offer or contract with regard to the specifications.

A-09-04

Type F 1B2P

1 bedroom apartment





Room
Living/Kitchen/Dining
Bedroom
GIA

 Metric
 Imperial

 4.34m x 5.70m
 14' 3" x 18' 9"

 2.81m x 5.93m
 9' 3" x 19' 5"

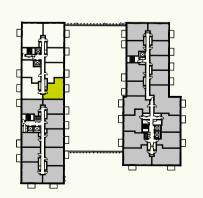
55.83 sq m

9°3° × 19°5° **600.95 sq ft**

D Dishwasher
F Fridge/Freezer

W Washer/Dryer

HIU Heating Interface Unit



CORE A

Plot Floor

As drawnA-08-01 8
A-09-01 9

HandedA-08-07* 8
A-09-07* 9

3 bedroom apartment

Type B 3B4P

Bedroom 1

Bedroom 2

Wardrobe

HIU

W

Storage

Living/Kitchen/Dining

Room	Metric	Imperial
Living/Kitchen/Dining	4.81m x 6.23m	15' 9" x 20' 5"
Bedroom 1	2.89m x 4.64m	9' 6" x 15' 2"
Bedroom 2	2.85m x 3.41m	9' 4" x 11' 2"
Bedroom 3	2.25m x 3.41m	7' 5" x 11' 2"
GIA	77.05 sq m	829.36 sq ft

D Dishwasher

F Fridge/Freezer
W Washer/Dryer

Hu Heating Interface Unit

All floor plans in this brochure are for general guidance only. All room dimensions are subject to a plus/minus 5% tolerance. Measures are from plans and "as built" represent the largest cross section of each room and may vary Size of balconies vary between apartments of the same type. Any dimensions shown are not intended to be used for carpet sizes, appliances, spaces or items of furniture. These particulars do not constitute any part of an offer or contract with regard to the specifications.

SO Resi Wembley Way | Plans



Room	
Living/Kitchen/Dining	6.
Bedroom 1	3.
Bedroom 2	3.

 Metric
 Imperial

 6.07m x 6.53m
 19' 11" x 21' 5"

 3.11m x 3.81m
 10' 2" x 12' 6"

 3.11m x 4.74m
 10' 2" x 15' 7"

823.01 sq ft

76.46 sq m

D Dishwasher

F Fridge/Freezer

W Washer/Dryer

HIU Heating Interface Unit

CORE A

Plot Floor A-08-05 8 A-09-05 9 1 bedroom apartment

Type FB 1B2P

SO Resi Wembley Way | Plans



Room
Living/Kitchen/Dining
Bedroom 1

GIA

 Metric
 Imperial

 4.34m x 5.70m
 14' 3" x 18' 9"

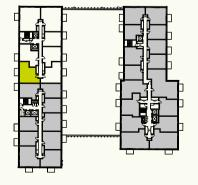
 2.81m x 5.93m
 9' 3" x 19' 5"

54.96 sq m 591.58 sq ft

D Dishwasher

F Fridge/Freezer
W Washer/Dryer

HIU Heating Interface Unit



All floor plans in this brochure are for general guidance only. All room dimensions are subject to a plus/minus 5% tolerance. Measures are from plans and "as built" represent the largest cross section of each room and may vary Size of balconies vary between apartments of the same type. Any dimensions shown are not intended to be used for carpet sizes, appliances, spaces or items of furniture. These particulars do not constitute any part of an offer or contract with regard to the specifications.

All floor plans in this brochure are for general guidance only. All room dimensions are subject to a plus/minus 5% tolerance. Measures are from plans and "as built" represent the largest cross section of each room and may vary Size of balconies vary between apartments of the same type. Any dimensions shown are not intended to be used for carpet sizes, appliances, spaces or items of furniture. These particulars do not constitute any part of an offer or contract with regard to the specifications.

GIA



SO Resi is the Shared Ownership brand of Metropolitan Thames Valley, and is an agent for Pinnacle Spaces in association with Zen Housing.

SO Resi can help you own one of the 63 Ownership homes at Wembley Way. We will work with you to see what's affordable for you, then be there to guide you through the whole process step-by-step, explaining everything in a clear and straightforward way and answering all your questions along the way to your own front door.

Shared Ownership made simple

With Shared Ownership, you buy a home in your own way – starting with a share that's right for you – between 25% and 75%. You can choose to buy more later, when it suits your income. Starting with a share means your mortgage deposit and monthly mortgage payments are smaller than if you bought your home outright.

There are two other monthly payments. One is for the share of your home owned by the landlord. At Wembley Way, this is Pinnacle Spaces. The other is the service charge, which pays to look after the building you live in. There are also the other usual costs, like household utility bills.

n the future you can buy more of your home, and even own 100%. The more you own, the lower your landlord payment will be.

Interested in living at Wembley Way?

mail: sales@soresi.co.uk isit: sharedownership.co.uk





Disclame

MTVH has taken all reasonable care in preparing the information given in this brochure. However, this information is subject to change and has been prepared solely to provide general guidance. MTVH does not warrant the accuracy or completeness of this information. Particulars are given for illustrative purposes only. MTVH undertakes continuous product development, and any information relating to our products may vary from time to time. The information and particulars set out within this brochure do not constitute part of a formation or contract to acquire the relevant property. For the reasons mentioned above, no information contained in this brochure is to be relied upon. In particular, all plans prospectus, descriptions, dimensions and measurements are approximate and provided for guidance only. Such information is given without responsibility on the part of MTVH.