



Siteplan

Specification

Cembra one bedroom apartments

Cembra two bedroom apartments

Cembra wheelchair adaptable apartments

Botanica one bedroom apartments

Botanica two bedroom apartments

Andrena one bedroom apartments


Andrena two bedroom apartments

Andrena wheelchair adaptable apartments




TOWNMEAD ROAD









#### Kitchen

Matte smooth blue handleless kitchen units

LED lighting under wall units

Laminate worktops with tiled splashback

Brushed steel mixer tap

Bosch integrated fridge/freezer and dishwasher

Bosch integrated induction hob

Bosch built-in electric oven

Bosch cooker hood

#### General

Underfloor heating to all rooms

Amtico granary oak laminate flooring to hallways, kitchen, living and dining areas

White matte emulsion finish to walls

Energy efficient downlights throughout

Bosch freestanding washer/dryer

Mechanical ventilation with heat recovery system providing whole home ventilation


Electronic thermostats to each room

Landline telephone and Virgin & BT fibre optic data points to living room and main bedroom\*

Television (terrestrial and satellite) points with SkyQ+ provisions to living room and main bedroom\*

<sup>\*</sup>Subject to separate subscription





#### Bedroom

Cormar Apollo Plus Pebbleston carpet

Full height light grey built in wardrobes to the main bedroom

#### Security and Peace of mind

Video entry system

Sprinkler system fitted throughout apartments

Wired smoke and heat detectors

Multi-lock door with spy hole

12 year NHBC warranty

2 year defect period from practical completion

#### Communal

Communal garden designed with input from Royal Botanical Gardens Kew

#### Bathroom

Shower bath with glass shower screen

Chrome bath/shower filler; shower head and rail

Matte beige porcelain tiles to floor and walls

White basin and W/C

Chrome mixer tap and push plate

Chrome heated towel rail

Shaver socket

#### En-suite

Walk-in shower with sliding glass shower screen

Chrome mixer tap with rain shower head and hand-held shower head

Matte beige porcelain tiles to floor and walls

White basin and W/C

Chrome mixer tap and push plate

Chrome heated towel rail

Shaver socket

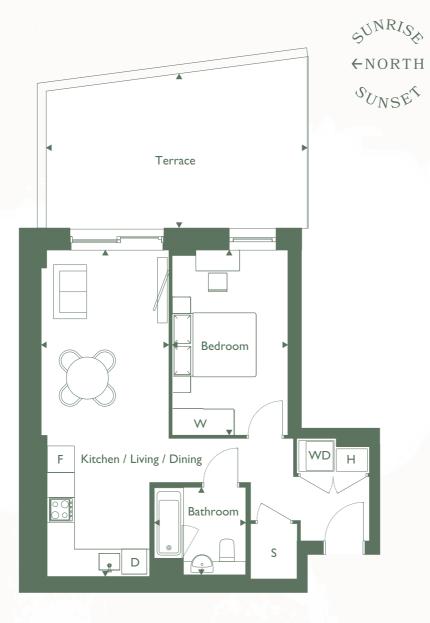
Over basin mirror with demister pad





# C E M B R A One bedroom apartment

Apartment 2

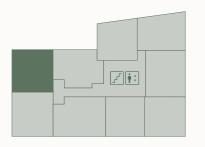


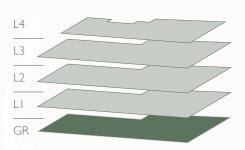
Kitchen/Living/Dining	3.1m x 7.8m	10'2" x 25'6"
Bedroom	2.9m x 3.6m	9′5″ x 11′8″
Bathroom	2.1m x 2.2m	6'9" x 7'2"
Terrace:	3.7m x 6.3m	12'1" x 20'7"

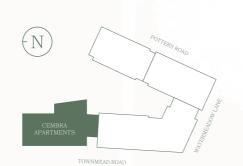
Internal Floor Area	51.9msq	559 sqft
External & Internal Area	75.1msq	808 sqft

 $\begin{array}{lll} \textbf{S} \; \text{Storage} & \textbf{WM} \; \text{Washing Machine} & \textbf{H} \; \text{Heat Interface Unit} \\ \textbf{F} \; \text{Fridge} \; / \; \text{Freezer} & \textbf{DW} \; \text{Dish Washer} & \textbf{W} \; \text{Wardrobe} \end{array}$ 

### Apartment position







# CEMBRA

One bedroom apartment

Apartment 3



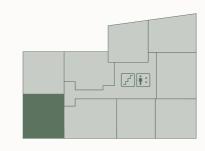


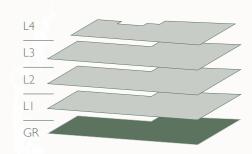
Kitchen/Living/Dining	3.1m x 7.8m	10'2" x 25'6
Bedroom	3.0m x 4.4m	9'8" x 14'4"
Bathroom	2.1m x 2.2m	6'9" x 7'2"
Terrace:	2.0m x 6.6m	6'6" x 21'6"

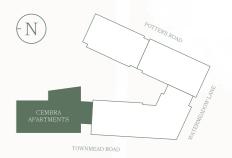
	Internal Floor Area	53.4msq	575 sqft
_	External & Internal Area	66.9msq	720 sqft
-			

**S** Storage **WM** Washing Machine **H** Heat Interface Unit **F** Fridge / Freezer **DW** Dish Washer **W** Wardrobe

### Apartment position






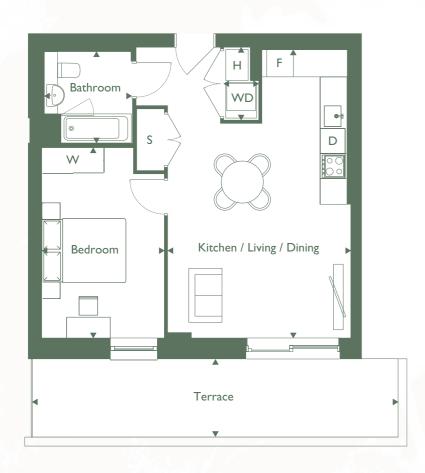


 $\equiv$   $\rightarrow$ 

### One bedroom apartment

#### Apartment 5



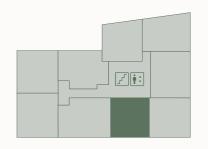


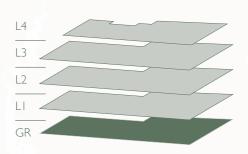
Kitchen/Living/Dining	4.4m x 6.9m	13'1" x 22'6"
Bedroom	2.9m x 4.6m	9′5″ x 15′1″
Bathroom	2.1m x 2.2m	6'9" x 7'2"
Terrace:	2.0m x 8.8m	6'6" x 28'9"

Internal Floor Area	51.7msq	556 sqft
External & Internal Area	69.3msg	746 sqft

 $\begin{array}{lll} \textbf{S} \; \text{Storage} & \textbf{WM} \; \text{Washing Machine} & \textbf{H} \; \text{Heat Interface Unit} \\ \textbf{F} \; \text{Fridge} \; / \; \text{Freezer} & \textbf{DW} \; \text{Dish Washer} & \textbf{W} \; \text{Wardrobe} \end{array}$ 

### Apartment position





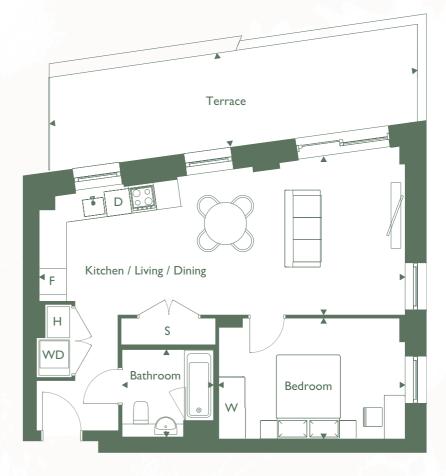


# CEMBRA

One bedroom apartment

### Apartment 6

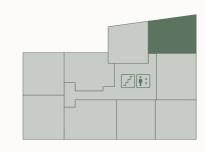


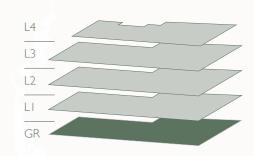



Kitchen/Living/Dining	3.8m x 8.8m	12′5″ x 28′9
Bedroom	2.9m x 4.5m	9′5″ x 14′8″
Bathroom	2.1m x 2.2m	6′9″ x 7′2″
Terrace:	2.3m x 8.9m	7′5″ x 29′2″

Internal Floor Area	56.7msq	610 sqft
External & Internal Area	77.7msq	836 sqft

**S** Storage **WM** Washing Machine **H** Heat Interface Unit **F** Fridge / Freezer **DW** Dish Washer **W** Wardrobe




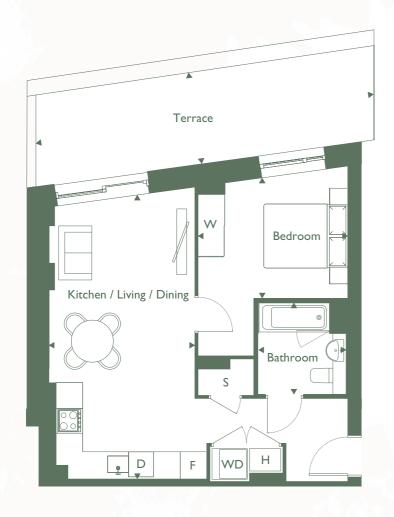




### One bedroom apartment

#### Apartment 7



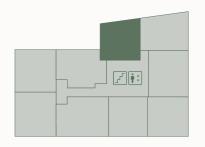


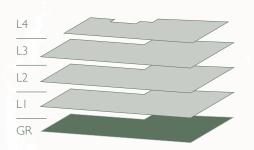
Kitchen/Living/Dining	3.5m x 6.8m	11′5″ x 22′3″
Bedroom	2.9m x 3.6m	9′5″ x 11′8″
Bathroom	2.1m x 2.2m	6'9" x 7'2"
Terrace.	2.2m x 8.2m	7'2" x 26'9"

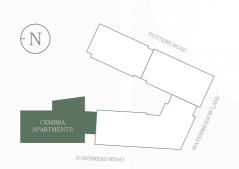
Internal Floor Area	50.9msq	548 sqft
External & Internal Area	69.1msq	744 sqft

 $\begin{array}{lll} \textbf{S} \; \text{Storage} & \textbf{WM} \; \text{Washing Machine} & \textbf{H} \; \text{Heat Interface Unit} \\ \textbf{F} \; \text{Fridge} \; / \; \text{Freezer} & \textbf{DW} \; \text{Dish Washer} & \textbf{W} \; \text{Wardrobe} \end{array}$ 

### Apartment position





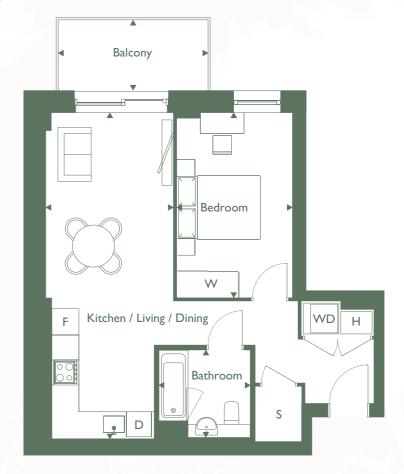


# CEMBRA

One bedroom apartment

Apartment 9, 18 & 27



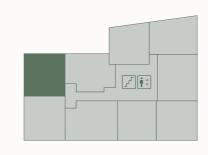


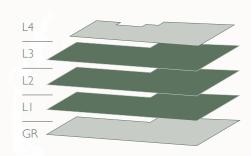
Kitchen/Living/Dining	3.1m x 7.8m	10'2" x 25'6'
Bedroom	2.9m x 3.6m	9′5″ x 11′8″
Bathroom	2.1m x 2.2m	6'9" x 7'2"
Balcony	1.7m x 3.6m	5′6″ x 11′8″

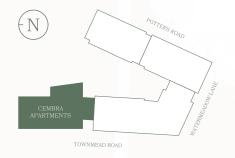
Internal Floor Area	51.9msq	559 sqft
External & Internal Area	58.0msq	624 sqft

**S** Storage **WM** Washing Machine **H** Heat Interface Unit **F** Fridge / Freezer **DW** Dish Washer **W** Wardrobe

### Apartment position






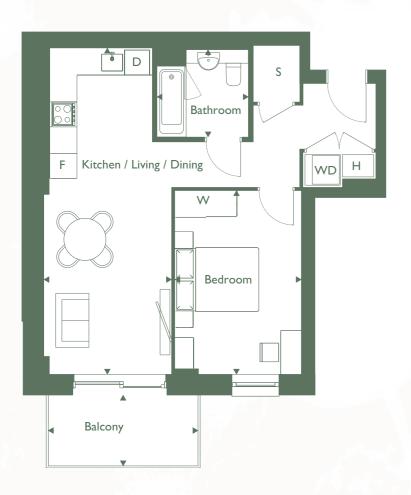


= 1

### One bedroom apartment

Apartment 10, 19 & 28



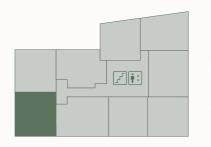


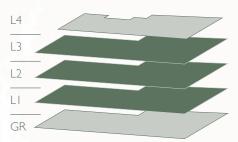
Kitchen/Living/Dining	3.1m x 7.8m	10'2" x 25'6"
Bedroom	3.0m x 4.4m	9'8" x 14'4"
Bathroom	2.1m x 2.2m	6'9" x 7'2"
Balcony	1.7m x 3.6m	5′6″ x 11′8″

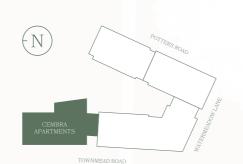
Internal Floor Area	53.4msq	575 sqft
External & Internal Area	59.5msq	640 sqft

 $\begin{array}{lll} \textbf{S} \; \text{Storage} & \textbf{WM} \; \text{Washing Machine} & \textbf{H} \; \text{Heat Interface Unit} \\ \textbf{F} \; \text{Fridge} \; / \; \text{Freezer} & \textbf{DW} \; \text{Dish Washer} & \textbf{W} \; \text{Wardrobe} \end{array}$ 

### Apartment position





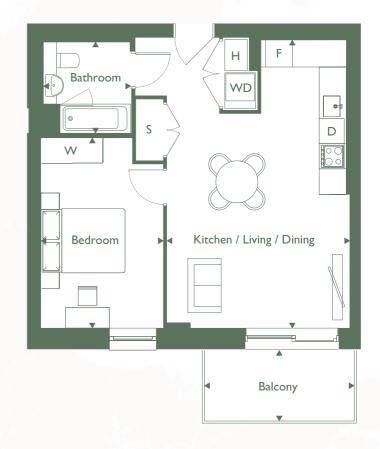


# CEMBRA

One bedroom apartment

Apartment 12, 21 & 30

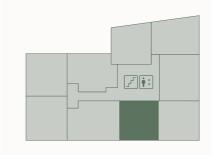


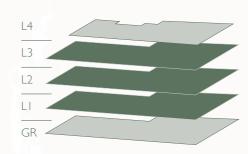


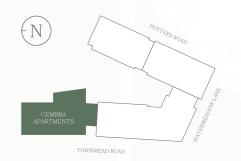
Kitchen/Living/Dining	4.4m x 6.9m	13'1" x 22'6
Bedroom	2.9m x 4.6m	9′5″ x 15′1″
Bathroom	2.1m x 2.2m	6'9" x 7'2"
Balcony	1.7m x 3.6m	5′6″ x 11′8″

 $\begin{array}{lll} \textbf{S} \; \text{Storage} & \textbf{WM} \; \text{Washing Machine} & \textbf{H} \; \text{Heat Interface Unit} \\ \textbf{F} \; \text{Fridge} \; / \; \text{Freezer} & \textbf{DW} \; \text{Dish Washer} & \textbf{W} \; \text{Wardrobe} \end{array}$ 

### Apartment position







 $\leftarrow$   $\equiv$   $\rightarrow$ 

### One bedroom apartment

Apartment 13, 22 & 31



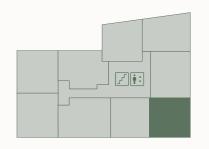


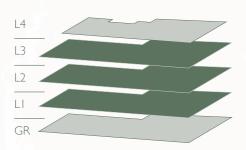
Kitchen/Living/Dining	3.6m x 6.9m	11′8″ x 22′6″
Bedroom	3.3m x 3.5m	10'8" x 11'5"
Bathroom	2.1m x 2.2m	6'9" x 7'2"
Balcony	1.7m x 4.3m	5′6″ x 14′1″


Internal Floor Area	54.4msq	586 sqft
External & Internal Area	61.7msq	664 sqft

 $\begin{array}{lll} \textbf{S} \; \text{Storage} & \textbf{WM} \; \text{Washing Machine} & \textbf{H} \; \text{Heat Interface Unit} \\ \textbf{F} \; \text{Fridge} \; / \; \text{Freezer} & \textbf{DW} \; \text{Dish Washer} & \textbf{W} \; \text{Wardrobe} \end{array}$ 

### Apartment position







# CEMBRA

One bedroom apartment

Apartment 14, 23 & 32



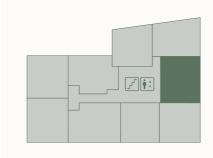


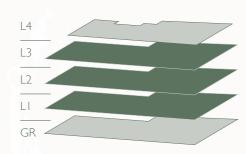
Kitchen/Living/Dining	4.0m x 7.0m	13'2" x 22'1"
Bedroom	3.6m x 4.1m	11'8" x 13'5"
Bathroom	2.4m x 2.4m	7'9" x 7'9"
Balcony	1.7m x 3.6m	5'6" x 11'8"

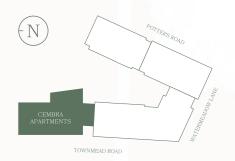
,	Internal	Floor Area	61.2msq	659 sqft
,	External	& Internal Area	67.3msq	724 sqft
-	ر کے	Wheelchair ada	aptable homes	

S Storage WM Washing Machine H Heat Interface Unit F Fridge / Freezer DW Dish Washer W Wardrobe

### Apartment position







=

### One bedroom apartment

Apartment 15, 24 & 33



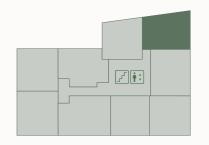



Kitchen/Living/Dining	3.8m x 8.8m	12′5″ x 28′9″
Bedroom	2.9m x 4.5m	9′5″ x 14′8″
Bathroom	2.1m x 2.2m	6'9" x 7'2"
Balcony	1.7m x 4.0m	5′6″ x 13′1″

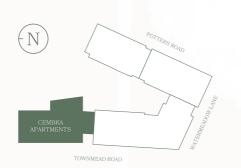
Internal Floor Area	56.7msq	610 sqft
External & Internal Ar	<b>ea</b> 63.5msq	684 sqft

 $\begin{array}{lll} \textbf{S} \; \text{Storage} & \textbf{WM} \; \text{Washing Machine} & \textbf{H} \; \text{Heat Interface Unit} \\ \textbf{F} \; \text{Fridge} \; / \; \text{Freezer} & \textbf{DW} \; \text{Dish Washer} & \textbf{W} \; \text{Wardrobe} \end{array}$ 

### Apartment position





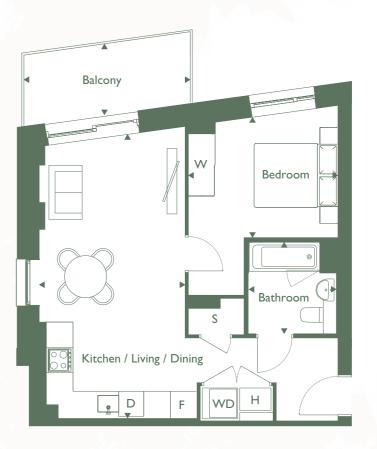


# CEMBRA

One bedroom apartment

Apartment 16, 25 & 34

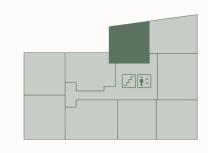


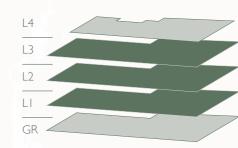


Kitchen/Living/Dining	3.5m x 6.8m	11′5″ x 22′3′
Bedroom	2.9m x 3.6m	9′5″ x 11′8″
Bathroom	2.1m x 2.2m	6'9" x 7'2"
Balcony	1.7m x 4.0m	5′6″ x 13′1″

Internal Floor Area	50.9msq	548 sqft
External & Internal Area	57.7msq	621 sqft

**S** Storage **WM** Washing Machine **H** Heat Interface Unit **F** Fridge / Freezer **DW** Dish Washer **W** Wardrobe





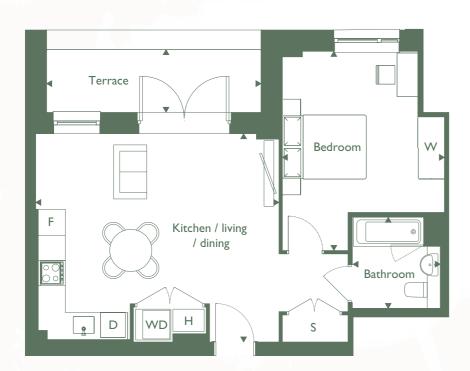




### One bedroom apartment

Apartment 35



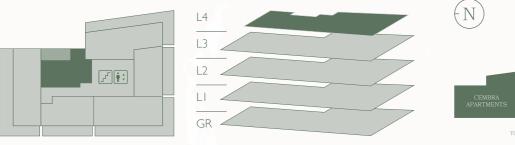


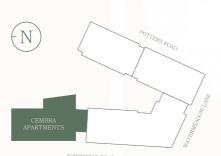
Kitchen/Living/Dining	5.0m x 5.9m	16'4" x 19'4"
Bedroom	3.9m x 4.8m	12'8" x 15'7"
Bathroom	2.1m x 2.2m	6'9" x 7'2"
Terrace:	1.5m x 5.2m	4'9" x 17'1"

Internal Floor Area	51.7msq	556 sqft
External & Internal Area	59.5msq	640 sqft

 $\begin{array}{lll} \textbf{S} \; \text{Storage} & \textbf{WM} \; \text{Washing Machine} & \textbf{H} \; \text{Heat Interface Unit} \\ \textbf{F} \; \text{Fridge} \; / \; \text{Freezer} & \textbf{DW} \; \text{Dish Washer} & \textbf{W} \; \text{Wardrobe} \end{array}$ 

### Apartment position



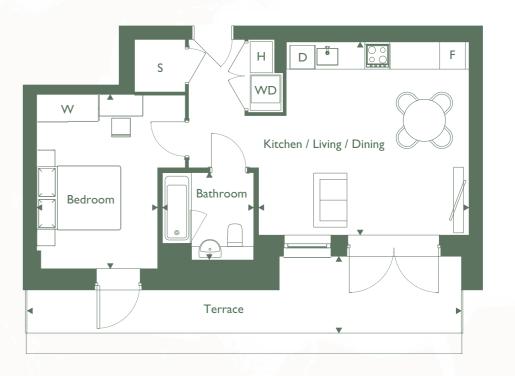


# CEMBRA

One bedroom apartment

Apartment 37



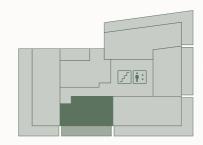


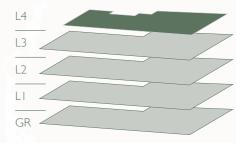
Kitchen/Living/Dining	4.7m x 5.1m	15'4" x 16'7
Bedroom	2.9m x 4.2m	9′5″ x 13′8″
Bathroom	2.1m x 2.2m	6'9" x 6'6"
Terrace:	1.8m x 10.5m	5'9" x 34'4"

Internal Floor Area	50.0msq	538 sqft
External & Internal Area	64.4msq	693 sqft

**S** Storage **WM** Washing Machine **H** Heat Interface Unit **F** Fridge / Freezer **DW** Dish Washer **W** Wardrobe

### Apartment position







 $\leftarrow$   $\equiv$   $\rightarrow$ 

One bedroom apartment

Apartment 39



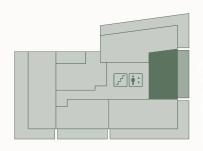


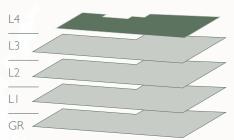
Kitchen/Living/Dining	4.1m x 5.3m	13′5″ x 17′4″
Bedroom	2.9m x 5.3m	9'5" x 17'4"
Bathroom	2.1m x 2.2m	6'9" x 6'6"
Terrace:	1.5m x 8.7m	4'9" x 28'5"

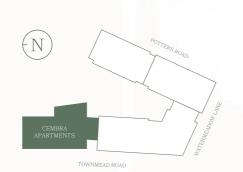
Internal Floor Area	50.1msq	539 sqft
External & Internal Area	63.4msq	682 sqft

 $\begin{array}{lll} \textbf{S} \; \text{Storage} & \textbf{WM} \; \text{Washing Machine} & \textbf{H} \; \text{Heat Interface Unit} \\ \textbf{F} \; \text{Fridge} \; / \; \text{Freezer} & \textbf{DW} \; \text{Dish Washer} & \textbf{W} \; \text{Wardrobe} \end{array}$ 

### Apartment position



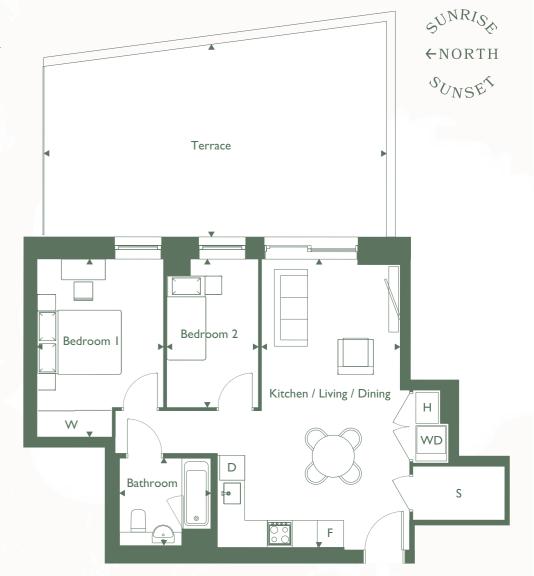




# CEMBRA

Two bedroom apartment

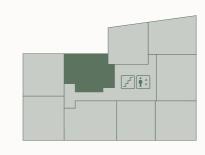
Apartment 1

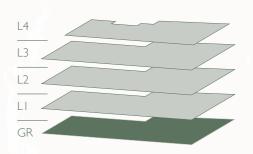


3.3m x 6.9m	10'8" x 22'6
3.0m x 4.3m	9′8″ x 14′1″
1.6m x 2.2m	5'2" x 7'2"
3.4m x 3.9m	11'1" x 12'8'
2.1m x 2.2m	6′9″ x 6′6″
	3.0m x 4.3m 1.6m x 2.2m 3.4m x 3.9m

Terrace:	4.6m x 8.2m	15'1" x 26'9'
Internal Floor Area	61.5msq	662 sqft
External & Internal Area	99.7msq	1073 sqft

 $\begin{array}{lll} \textbf{S} \; \text{Storage} & \textbf{WM} \; \text{Washing Machine} & \textbf{H} \; \text{Heat Interface Unit} \\ \textbf{F} \; \text{Fridge} \; / \; \text{Freezer} & \textbf{DW} \; \text{Dish Washer} & \textbf{W} \; \text{Wardrobe} \end{array}$ 








# C E M B R A

Two bedroom apartment

#### Apartment 4



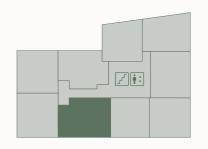


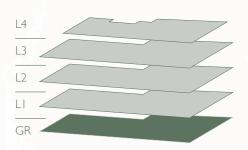
Kitchen/Living/Dining	4.4m x 6.9m	14'4" x 22'6"
Bedroom 1	3.4m x 4.2m	11'2" x 13'8"
En-Suite	1.6m x 2.2m	5'2" x 7'2"
Bedroom 2	3.1m x 4.6m	10'2" x 15'1"
Bathroom	2.1m x 2.2m	6'9" x 7'2"

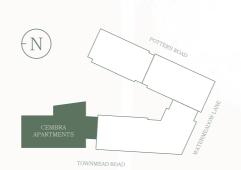
Terrace:	2.0m x 11.4m	6'6" x 37'4"
Internal Floor Area	70.5msq	759 sqft
External & Internal Area	93.3msq	1004 sqft

 $\begin{array}{lll} \textbf{S} \; \text{Storage} & \textbf{WM} \; \text{Washing Machine} & \textbf{H} \; \text{Heat Interface Unit} \\ \textbf{F} \; \text{Fridge} \; / \; \text{Freezer} & \textbf{DW} \; \text{Dish Washer} & \textbf{W} \; \text{Wardrobe} \end{array}$ 

### Apartment position





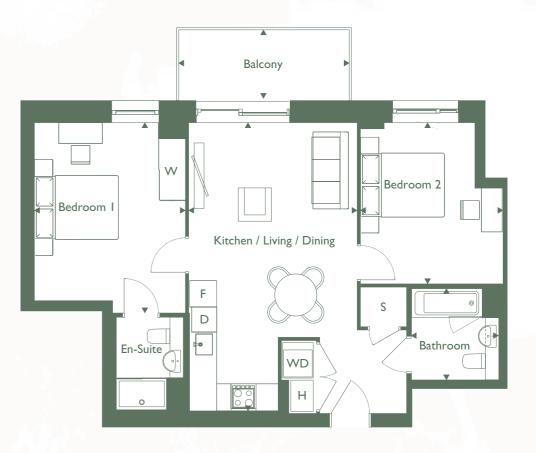


# CEMBRA

Two bedroom apartment

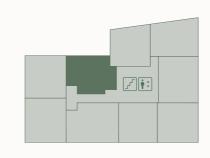
Apartment 8, 17 & 26

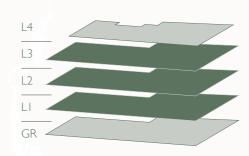




Kitchen/Living/Dining	4.0m x 6.9m	13'1" x 22'6"
Bedroom 1	3.6m x 4.3m	11′8″ x 14′1″
En-Suite	1.6m x 2.2m	5'2" x 7'2"
Bedroom 2	3.4m x 3.9m	11'1" x 12'8"
Bathroom	2.1m x 2.2m	6'9" x 7'2"

 ${f S}$  Storage  ${f WM}$  Washing Machine  ${f H}$  Heat Interface Unit  ${f F}$  Fridge / Freezer  ${f DW}$  Dish Washer  ${f W}$  Wardrobe









# C E M B R A

Two bedroom apartment

Apartment 11, 20 & 29



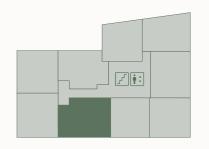


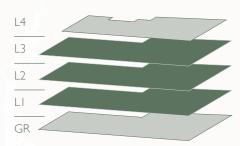
Kitchen/Living/Dining	4.4m x 6.9m	14'4" x 22'6"
Bedroom 1	3.4m x 4.2m	11'2" x 13'8"
Bedroom 2	3.1m x 4.6m	10'2" x 15'1"
Bathroom	2.1m x 2.2m	6'9" x 7'2"

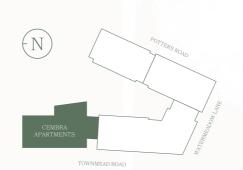
Balcony	1.7m x 4.1m	5'6" x 13'5"
Internal Floor Area	70.5msq	759 sqft
External & Internal Area	77.5msq	834 sqft

**S** Storage **WM** Washing Machine **H** Heat Interface Unit **F** Fridge / Freezer **DW** Dish Washer **W** Wardrobe

### Apartment position







### CEMBRA

Two bedroom apartment

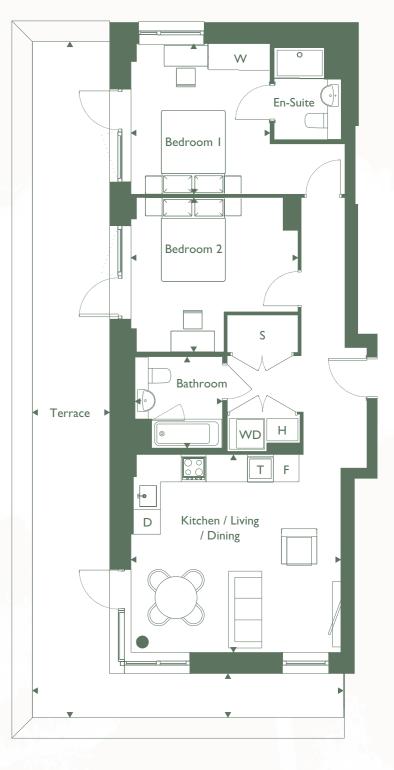
Apartment 36



Kitchen/Living/Dining

Kitchen/Living/Dining	
4.8m x 5.1m	15′7″ x 16′7″
Bedroom 1	
3.3m x 3.6m	10'8" x 11'8"
En-Suite	
1.6m x 2.2m	5'2" x 7'2"
Bedroom 2	
3.7m x 4.0m	12'1" x 13'1"
Bathroom	
2.1m x 2.2m	6'9" x 7 2"
Terrace 1	
1.8m x 16.1m	5'9" x 52'8"
Terrace 2	
1.1 x 7.5m	3'6" x 24'6"
Internal Floor Area	
76.6msq	825 sqft

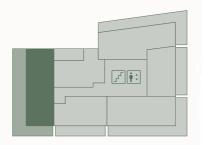
1213 sqft

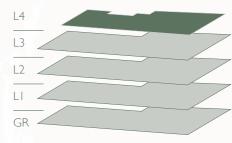


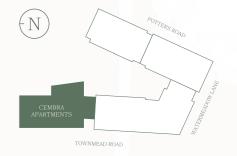
### Apartment position

External & Internal Area

112.7msq






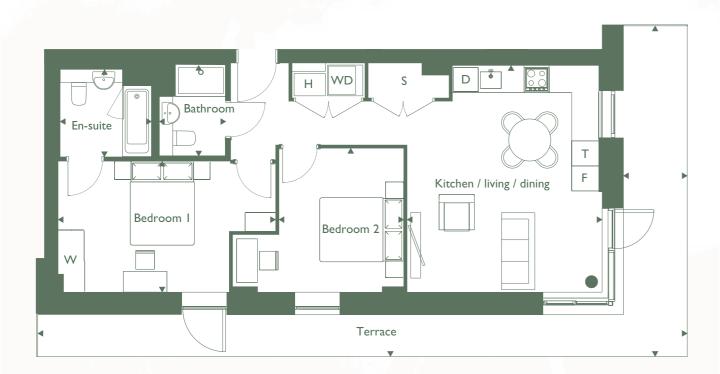


# C E M B R A

Two bedroom apartment

Apartment 38



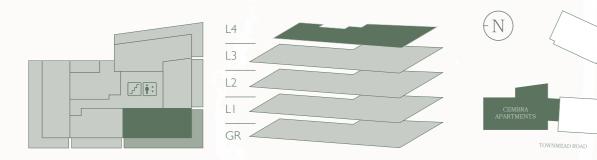


Kitchen/Living/Dining	4.7m x 5.5m	15'4" x 18'0"
Bedroom 1	3.1m x 5.2m	10'2" x 17'1"
En-Suite	2.1m x 2.2m	6'9" x 7'2"
Bedroom 2	3.0m x 3.5m	9′8″ x 11′5″
Bathroom	1.6m x 2.2m	5'2" x 7'2"

Terrace 1	1.0m x 15.6m	3'2" x 51'2"
Terrace 2	1.5m x 7.9m	4'9" x 25'9"
Internal Floor Area	72.1msq	776 sqft
External & Internal Area	98.8msq	1063 sqft

**S** Storage **WM** Washing Machine **H** Heat Interface Unit **F** Fridge / Freezer **DW** Dish Washer **W** Wardrobe

### Apartment position





Two bedroom apartment

Apartment 40

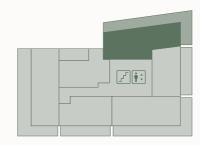


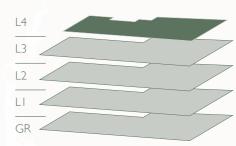


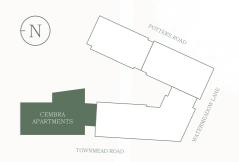
Kitchen/Living/Dining	4.5m x 5.7m 15'7" x 16'7"	
Bedroom 1	3.1m x 4.4m	10'2" x 14'
En-Suite	2.1m x 2.2m	6'9" x 7'2"
Bedroom 2	3.0m x 4.1m	9′8″ x 13′5′
Bathroom	1.6m x 2.2m	5'2" x 7'2"

Terrace 1	1.5m x 7.1m	4'9" x 23'3"
Terrace 2	1.0 x 16.5m	3'3" x 54'1"
Internal Floor Area	74.9msq	825 sqft
External & Internal Area	101.2msq	1213 sqft
CO. WALL IS NOT		TT *.

 $\begin{array}{lll} \textbf{S} \; \text{Storage} & \textbf{WM} \; \text{Washing Machine} & \textbf{H} \; \text{Heat Interface Unit} \\ \textbf{F} \; \text{Fridge} \; / \; \text{Freezer} & \textbf{DW} \; \text{Dish Washer} & \textbf{W} \; \text{Wardrobe} \end{array}$ 







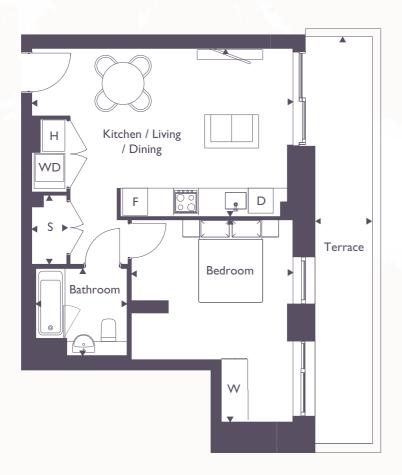




One bedroom apartment

#### Apartment 1

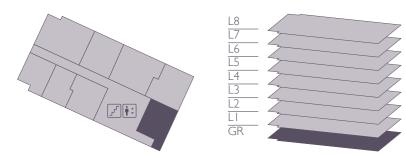
SUNSET



Kitchen/Living/Dining	4.0m x 6.3m	13'1" x 20'7"
Bedroom	3.9m x 4.8m	12'8" x 15'7"
Bathroom	2.1m x 2.2m	6' 9" x 7'2"
Terrace	1.4m x 9.8m	4' 6" x 32'2"

Internal Floor Area	50.1msq	539 sqft
External & Internal Area	63.6msa	684 saft

### Apartment position



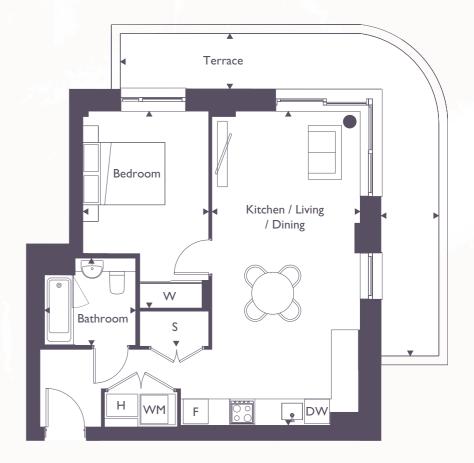


# BOTANICA

One bedroom apartment

### Apartment 2



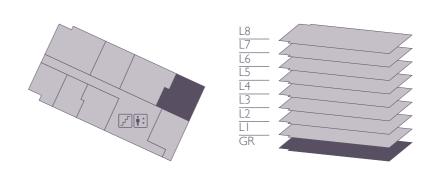


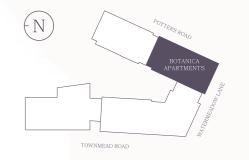
Kitchen/Living/Dining	3.6m x 7.5m	11'8" x 24' 6
Bedroom	3.0m x 4.7m	9'8" x 15'4"
Bathroom	2.1m x 2.2m	6'9" x 7'5"
Terrace	1.4m x 7.7m	4'6" x 25'3"

Internal Floor Area	54.9msq	591 sqft
External & Internal Area	72.8msq	784 sqft

**S** Storage **WM** Washing Machine **H** Heat Interface Unit **F** Fridge / Freezer **DW** Dish Washer **W** Wardrobe

### Apartment position





**←** = 1

One bedroom apartment

Apartment 4

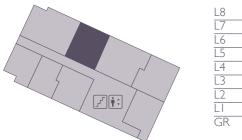


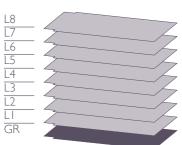


Kitchen/Living/Dining	3.6m x 7.6m	11'8" x 24'9"
Bedroom	3.0m x 5.2m	9'8" x 17'1"
Bathroom	2.1m x 2.2m	6'9" x 6'6"
Terrace	1.5m x 6.2m	4'9" x 20'3"

Internal Floor Area	50.8msq	547 sqft
External & Internal Area	59.8msq	644 sqft

#### Apartment position







# BOTANICA

One bedroom apartment

Apartment 9

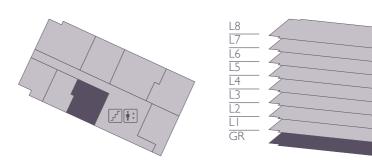


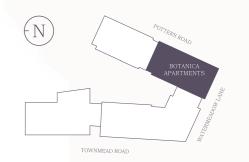


Kitchen/Living/Dining	4.2m x 7.4m	13'8" x 24'3
Bedroom	2.9m x 5.0m	9'5" x 16'4"
Bathroom	2.9m x 5.0m	9'5" x 16'4"
Terrace	1.9m x 4.0m	6'2" x 13'1"

Internal Floor Area	50.6msq	545 sqft
External & Internal Area	58.1msq	625 sqft

 $\begin{array}{lll} \textbf{S} \; \text{Storage} & \textbf{WM} \; \text{Washing Machine} & \textbf{H} \; \text{Heat Interface Unit} \\ \textbf{F} \; \text{Fridge} \; / \; \text{Freezer} & \textbf{DW} \; \text{Dish Washer} & \textbf{W} \; \text{Wardrobe} \end{array}$ 







One bedroom apartment

Apartment 13

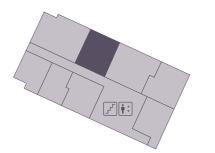
SUNRISE SUNSE

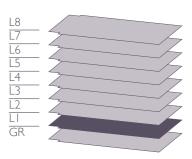


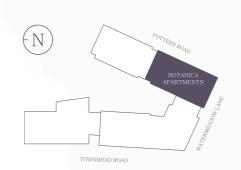
Kitchen/Living/Dining	3.6m x 7.6m	11'8" x 24'9"
Bedroom	3.0m x 5.2m	9'8" x 17'1"
Bathroom	2.1m x 2.2m	6'9" x 6'6"
Balcony	1.5m x 4.2m	4'9" x 14'1"

Internal Floor Area	50.8msq	547 sqft
External & Internal Area	57.1msq	615 sqft

#### Apartment position



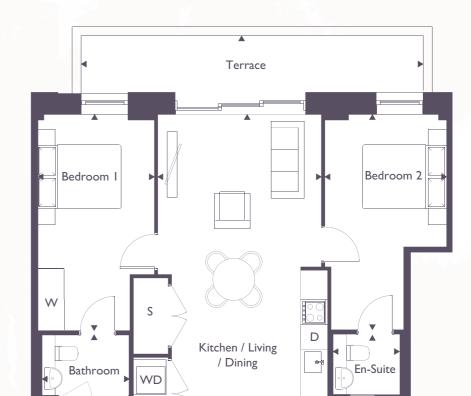




# BOTANICA

Two bedroom apartment

### Apartment 3



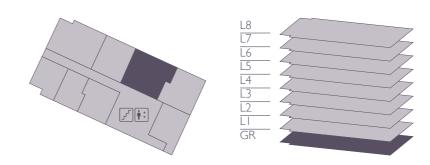
F T

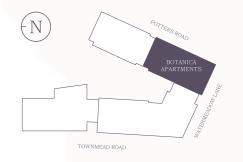
Kitchen/Living/Dining	3.9m x 7.6m	12'9" x 24'9
Bedroom 1	2.8m x 5.2m	9'2" x 17'1"
Bedroom 2	2.9m x 5.2m	9'5" x 17'1"
Bathroom	2.1m x 2.2m	6'9" x 7'2"
Terrace	1.5m x 8.2m	4'9" x 26'9"

Internal Floor Area	70msq	753 sqft
External & Internal Area	81.6msq	878 sqft

**S** Storage **WM** Washing Machine **H** Heat Interface Unit **F** Fridge / Freezer **DW** Dish Washer **W** Wardrobe

#### Apartment position



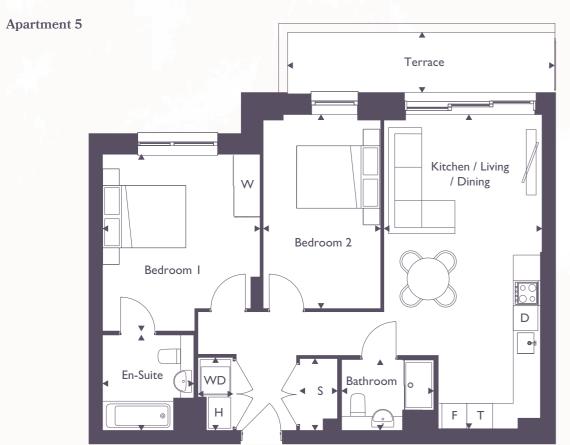


SUNRISE SUNSE



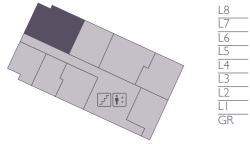
Two bedroom apartment

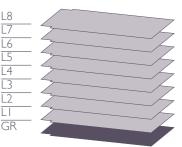
SUNRISA ENORTH SUNSE



Kitchen/Living/Dining	3.8m x 7.5m	12'5" x 24'6"
Bedroom 1	3.8m x 4.2m	12'5" x 13'8"
Bedroom 2	2.8m x 4.7m	9'2" x 15'4"
Bathroom	1.7m x 2.2m	5'6" x 7'2"
Terrace	1.5m x 6.4m	5'2" x 30'5"

Internal Floor Area	76.5msq	823 sqft
External & Internal Area	85.8msq	924 sqft











# ANDRENA

One bedroom apartment

Apartment 2





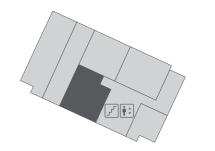
Kitchen/Living/Dining	5.1m x 7.6m	16'7" x 24'9"
Bedroom	3.0m x 5.1m	9'8" x 16'7"
Bathroom	2.4m x 2.5m	7'8" x 8'2"
Terrace	1.6m x 6.7m	5'2" x 22'0"

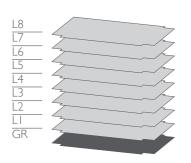
Internal Floor Area	60.4msq	650 sqft
External & Internal Area	71.2msg	766 saft



S Storage WM Washing Machine H Heat Interface Unit F Fridge / Freezer DW Dish Washer W Wardrobe

### Apartment position







# ANDRENA

One bedroom apartment

Apartment 3

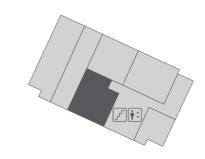


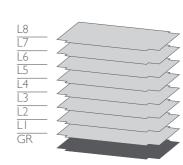
Kitchen/Living/Dining	5.1m x 7.4m	16'7" x 24'3
Bedroom	3.1m x 4.9m	10'2" x 16'1
Bathroom	2.4m x 2.5m	7'8" x 8'2"
Terrace	1.9m x 7.0m	6'2" x 23'0"

Internal Floor Area	66.8msq	719 sqft
External & Internal Area	80.0msa	861 saft



S Storage WM Washing Machine H Heat Interface Unit F Fridge / Freezer DW Dish Washer W Wardrobe







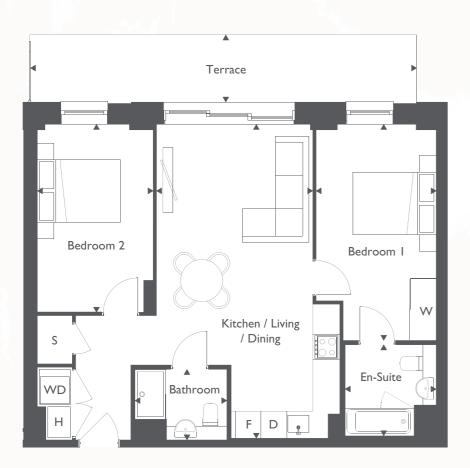


# ANDRENA

Two bedroom apartment

#### Apartment 1

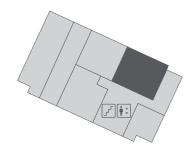


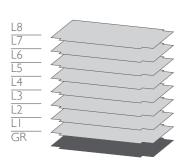


Kitchen/Living/Dining	3.8m x 7.5m	12'5" x 24'6"
Bedroom 1	2.9m x 5.2m	9'5" x 17'1"
Bedroom 2	2.8m x 4.5m	9'2" x 14'7"
Bathroom	1.7m x 2.2m	5'6" x 7'2"
Terrace	1.6m x 9.3m	45'2" x 30'5"

Internal Floor Area	72.8msq	784 sqft
External & Internal Area	87.8msq	945 sqft

### Apartment position

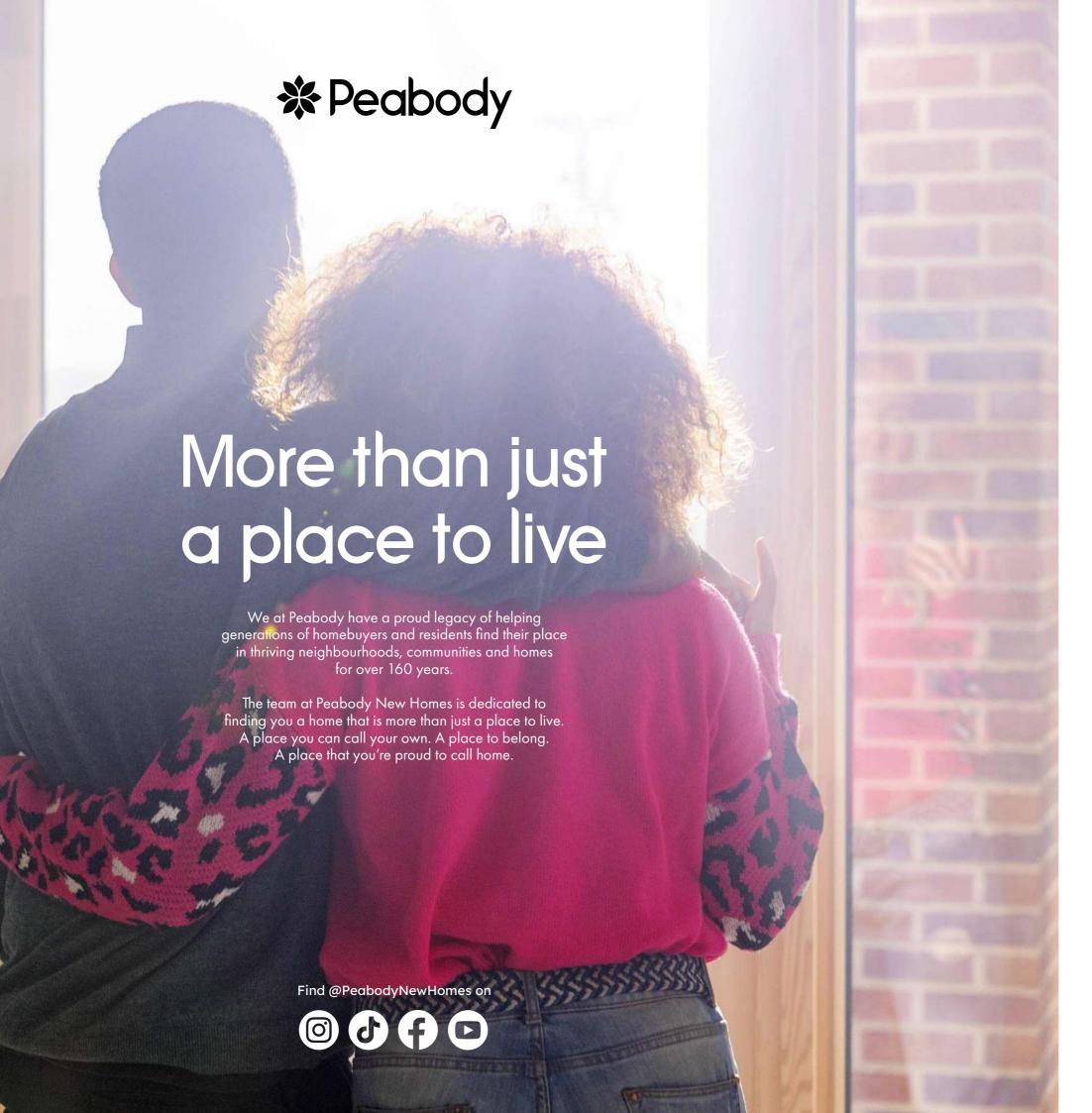






Floorplans shown are indicative only. The kitchen layout and furniture positions are for indicative purposes only. All dimensions indicated are approximate and should not be relied upon for carpet sizes or items of furniture. Peabody reserves the right to make changes to these plans prior to exchange of contracts. For exact plot specification, details of external and internal finishes, dimensions and floorplan differences, please speak to a Sales Executive for more details.







#### **BUILDING HISTORY**

Formed over 160 years ago by the American financier and philanthropist George Peabody, Peabody is one of the UK's oldest and largest housing associations responsible for more than 108,000 homes and around 220,000 residents across London and the Home Counties.



#### **CUSTOMER FOCUS**

Whether it's your first or forever home, we know that buying a new place can be a demanding time. Our sales team is committed to guiding you through the process and helping you every step of the way. Rated "Excellent" on Trustpilot, we're proud to offer you a service that makes a difference.



#### QUALITY, DESIGN & SUSTAINABILITY

Peabody's reputation is one of the most respected in the housing industry renowned for quality, multi-award-winning and innovative design. We work with industry experts and continually monitor quality throughout the building process to reduce our impact on climate change, lessen our carbon footprint and create properties people are proud to call home.

Our Greener Homes Programme is our commitment to the environment and will aim to minimise our impact on the planet and support thriving neighbourhoods.

Click here to find out more



#### SOCIAL IMPACT

Our social purpose is why we exist. We re-invest the surplus made from the sale of our homes to provide more homes and services to those who need it most. We deliver services that support customers and the wider communities that we work in, and invest in local projects through our Community Foundation.

Click here to find out more









