

WELCOME TO THE NEIGHBOURHOOD

Ideally located in South Bedfordshire, Linmere is a vibrant new community that places well-being and outdoor living at its core. Thoughtfully designed green spaces make it easy to walk or cycle through the area, ensuring a connection with nature at every step.

At Linmere, the great outdoors is more than just an escape — it's a way of life, where you can connect with nature and your neighbours.

There's more to life at Linmere



1, 2 & 3 bedroom homes



primary schools



90 acres of open space



community hub



sustainable transport



footpaths & nature trails



sports pitches



on site cafés & bistro



easy commutes



allotment patches



This vibrant new community offers a variety of shops, a children's adventure playground, a new school, and leisure facilities for everyone to enjoy.


We are excited to offer a modern collection of homes within the desirable new residential community of Linmere. These stylish, new homes are ideal for singles and couples, families, commuters and downsizers alike, all available through shared ownership.



THE LOCAL AREA

Houghton Regis, nestled in Bedfordshire, perfectly balances historical charm with modern amenities, creating a welcoming and vibrant community. The town is renowned for its lush green spaces, including the expansive Houghton Hall Park, which offers beautiful walking trails, playgrounds for children, and picnic areas. The nearby Dunstable Downs, part of the Chiltern Hills Area of Outstanding Natural Beauty, provides breathtaking views and a range of outdoor activities, including hiking and cycling, making it a haven for nature enthusiasts.

Retail therapy and leisure activities are also well-catered for in Houghton Regis. The town centre features a variety of shops, from local boutiques to larger shopping centres such as the White Lion Retail Park providing residents with ample shopping options.





Cafés and restaurants offer diverse dining experiences, making it easy to enjoy a meal out or a casual coffee break. For leisure, Houghton Regis boasts several community facilities, including sports pitches, leisure centres, and clubs that cater to a range of interests, from team sports to fitness classes.

Houghton Regis is well-connected, with easy access to major road networks such as the M1 motorway, making travel to London and other parts of the country a breeze. The town benefits from regular bus services that connect to nearby towns and Luton's railway station, which offers direct trains to London in under 30 minutes.



By train from Leagrave Station*

Luton Airport	8mins
Bedford	21mins
London St Pancras	42mins
Brighton	2hr 6mins

^{*}Information sourced from Trainline.

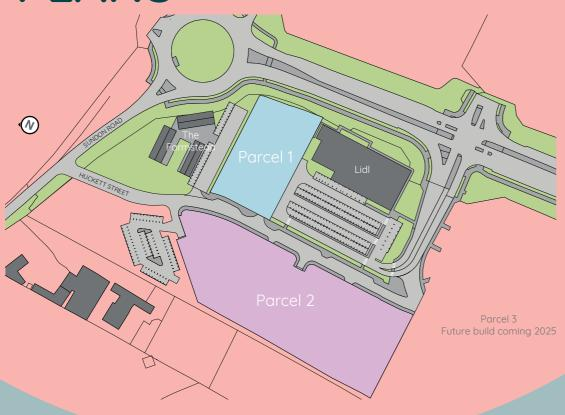


By car from Linmere

1mins 0.2 miles
4mins 0.9 miles
8mins 2.8 miles
9mins 2.9 miles
15mins 6 miles
25mins 18 miles



SITE PLANS





PARCEL 2

BLOCK D

SHARED OWNERSHIP 1 Bedroom Apartment



AFFORDABLE RENT Plots 1-5 & 7-10 1 & 2 Bedroom Apartments

BLOCK E

SHARED OWNERSHIP

SHARED OWNERSHIP Plots 36, 40 & 43 2 Bedroom Apartment

AFFORDABLE RENT Plots 33-35, 38 & 39 1 & 2 Bedroom Apartments

SHARED OWNERSHIP Plots 44-48, 56, 57 & 63-67

SHARED OWNERSHIP Plots 15-21, 26-32, 58 & 59 3 Bedroom House



AFFORDABLE RENT

3 Bedroom House

Plots 49-55 & 62 2 Bedroom House Plots 22-25, 60 & 61

c/s

CYCLE STORE





Kitchen

- Woodbury white kitchen cupboard doors
- Copper slate worktop
- Washed salvage timber

 Amtico spacia wood
 effect vinyl flooring
- White Metro brick wall tiles
- Electrolux integrated cooker hood, Oven and electric hob
- Integrated dish washer, and fridge freezer
- Washer/dryer

Bathroom

- Thermostatic shower over bath
- Glass shower screen
- Chrome towel rail
- Wall tiling to wet areas
 Nube colour
- Washed salvage timber

 Amtico spacia wood
 effect vinyl flooring

General

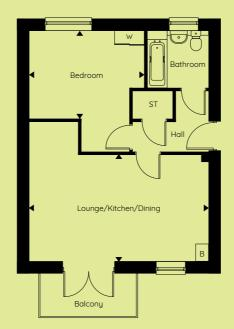
- Carpet Grey Partridge
- Gas central heating
- BT fibre broadband
- 1 car parking space
- Electric vehicle charging point – Universal type 2 socket*
- Mechanical Ventilation Heat Recovery (MVHR) located in cupboard space

*For further advice on EV tariff and connection criteria, please speak to your Sales advisor.

Specification subject to change.

PLOTS 37, 41 & 42

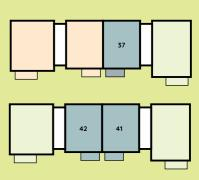
One bedroom apartment



Plot 37 is First floor

Plot 41 & 42* is

Second floor



Dimensions

Lounge/Kitchen/Dining

6.31m x 3.68m 20'08" x 12'00"

Bedroom

4.00m X 3.11m 13'01" X 10'02"

*Plot 41's layout is mirrored to Plot 42.

Max measurements taken



PLOTS 36 & 40

Two bedroom apartment



Plot 36 is First floor

Plot 40 is Second floor

Dimensions

Lounge/Kitchen/Dining

6.40m x 3.87m 20'11" x 12'08"

Bedroom 1

4.45m X 2.85m

14'07" X 9'04"

11'03" X 7'08"

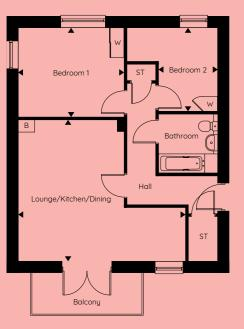
Bedroom 2

3.45m X 2.34m

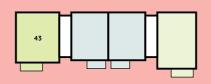
Max measurements taken.



Two bedroom apartment



Plot 43 is Second floor



Dimensions

Lounge/Kitchen/Dining

6.13m x 5.15m 20'01" x 16'10"

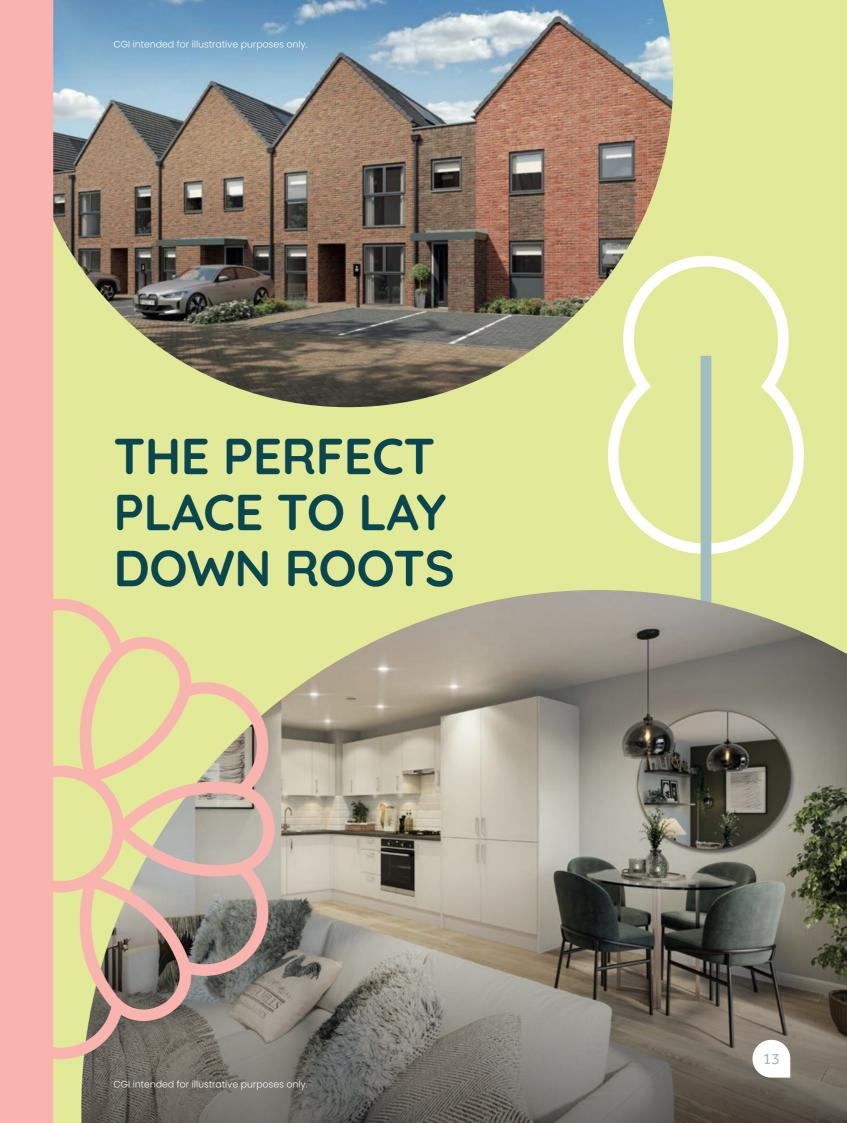
Bedroom 1

3.86m X 3.28m 12'07" X 10'09"

Bedroom 2

3.07m X 2.18m 10'00" X 7'01"

Max measurements taken.





Kitchen

- Woodbury white kitchen cupboard doors
- Copper slate worktop
- Washed salvage timber

 Amtico spacia wood
 effect vinyl flooring
- White Metro brick wall tiles
- Electrolux integrated cooker hood, Oven and electric hob
- Integrated dish washer, and fridge freezer
- Washing machine

Bathroom

- Thermostatic shower over bath
- Glass shower screen
- Chrome towel rail
- Wall tiling to wet areas
 Nube colour
- Washed salvage timber

 Amtico spacia wood
 effect vinyl flooring

General

- Carpet Grey partridge
- Air Source Heat Pump heating system (houses only)
- BT fibre broadband
- 2 car parking spaces - houses only
- Electric vehicle charging point - Universal type 2 socket*
- Mechanical Ventilation
 Heat Recovery (MVHR)
 located in cupboard space
- Private rear garden

*For further advice on EV tariff and connection criteria, please speak to your Sales advisor.

Specification subject to change.

PLOT 44

Two bedroom end terrace house



Dimensions

Lounge/Dining

4.59m x 4.02m 15'00" x 13'02"

Kitchen

2.97m X 2.39m 9'08" X 7'10"

Bedroom 1

3.42m X 3.38m 11'02" X 11'01"

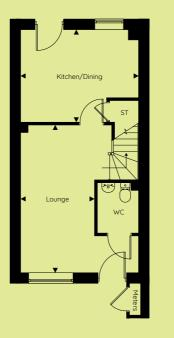
Bedroom 2

4.59m X 2.99m 15'00" X 9'09"

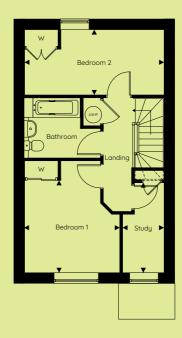
Max measurements taken.

PLOT 45 & 48

Two bedroom mid terrace house







First Floor

Dimensions

Lounge

5.29m x 2.64m 17'04" x 8'07"

Kitchen/Dining

4.26m X 3.33m 13'11" X 10'11"

Bedroom 1

3.38m X 3.30m 11'01" X 10'09"

Bedroom 2

4.26m X 2.35m 13'11" X 7'08"

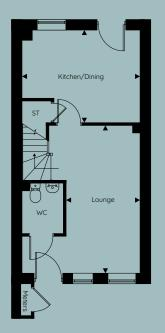
Study

3.15m X 1.50m 10'04" X 4'11"

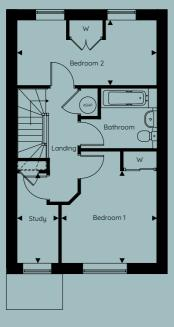
*Plot 48's is mirrored to layout shown. Max measurements taken.

PLOT 46 & 47

Two bedroom mid terrace house



Ground Floor



First Floor

Dimensions

Lounge	
5.28m x 2.80m	17'03" × 9'02"
Kitchen/Dinin	g
4.26m X 3.33m	13'11" X 10'11"
Bedroom 1	
3.38m X 3.30m	11'01" X 10'09"
Bedroom 2	
4.26m X 2.35m	13′11" X 7′08"
Study	
3.15m X 1.50m	10'04" X 4'11"

*Plot 47's layout is mirrored to layout shown.

Max measurements taken.



PLOT 26-30

Three bedroom mid terrace house



First Floor

Dimensions

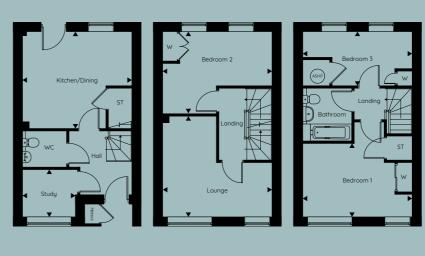
ounge/Dinin 5.27m x 3.24m	9 17'03" x 10'07"
Kitchen 3.36m X 2.99m	11'00" X 9'09"
3.27m X 2.79m	17'03" X 9'01"
Bedroom 2 3.88m X 3.01m	12'08" X 9'10"
Bedroom 3 2.99m X 2.57m	9'09" X 8'05"

Max measurements taken.

PLOT 31

Ground Floor

Three bedroom mid terrace house



Ground Floor

First Floor

Second Floor

Second Floor

Dimensions

Kitchen/Dining*			
4.50m x 3.99m	14'09" × 13'01"		
Study			
2.20m X 1.92m	7'02" X 6'03"		
Lounge*			
4.50m X 4.12m	14'09" X 13'06"		
Bedroom 1*			
4.50m X 2.96m	14'09" X 9'08"		
Bedroom 2*			
4.50m X 3.30m	14'09" X 10'09"		
Bedroom 3*			
4.50m X 2.24m	14'09" X 7'04"		

Max measurements taken.



The option you never knew existed

Shared Ownership* enables you to buy an initial share of a property and pay a subsidised rent on the rest, meaning you can get into home ownership in manageable stages and don't take on more of a financial commitment than you can afford.

Initial shares of between 10% and 75%** of our properties are available, you will pay a subsidised rent on the remaining share. In the future you can purchase further shares in your home, or sell your share and move on.

Wondering if Shared Ownership is right for you?



You can buy between a 10-75% share



Make mortgage payments on the share you own



Pay rent on the remaining shares



Buy more shares in your property from 1% increments

*Properties are offered as leasehold, with a lease term of 999 years. **Shares offered are based on the affordability determined by an Independent Mortgage Advisor.

"Domovo (the marketing and sales brand for bpha) were marvellous, I am so grateful for everything they have done for me, and I finally have a place to call my own. Being a shared owner means a lot to me, I am so happy, it's wonderful what they've done for me."

Philip had been trying to get on the property ladder for seven years, feeling disheartened after several failed attempts. At 55, he was renting in Milton Keynes with his brother while his three children, aged 18, 14, and 10, stayed with him on weekends. Though happy with the rental property's size, Philip longed to own his own home. Struggling to secure a mortgage due to his age, discovering Domovo's shared ownership scheme reignited his hopes.

Philip found a new build home in an ideal location, closer to his children and work as a warehouse operative. He shared, "I can walk to work, save on fuel, and get more exercise." He secured a 25% share of the property and reserved his home.

Reflecting on the process, Philip said, "It took longer with the solicitors, but my sales advisor stayed in contact and was very supportive." Now settled, he shared his favourite features: "I love the kitchen—it's great for cooking and offers a lovely view of the outdoors."



THE PERFECT PLACE TO LAY DOWN ROOTS

bpha at Linmere

bpha is a Housing Association located in the Oxford to Cambridge arc, which is committed to providing its customers with high quality, energy efficient, sustainable and affordable housing. Our vision is to build quality homes and connected communities whilst delivering a great service and value to customers. We are proud to be delivering these homes in partnership with The Hill Group.

sales@domovohomes.co.uk

01234 674070

Huckett Street, Houghton Regis LU5 5QT

A development by



Marketing and
Sales Brand
domovohomes.co.u



Whilst we endeavour to make our property details accurate and reliable, these particulars are set out as a general outline only for the guidance of intended purchasers or lessees and do not constitute as a full or part offer or contract. Other details are given without responsibility and intending purchasers or tenants should not rely on them as statements or representations of fact but must satisfy themselves by inspection or otherwise as to the correctness of them. The purchaser is advised to obtain verification from their Solicitor or Surveyor to their own satisfaction.